The Ohio Courts Summary



THE OHIO COURTS SUMMARY 2000

THE SUPREME COURT OF OHIO

Chief Justice Thomas J. Moyer Justice Andy Douglas Justice Alice Robie Resnick Justice Francis E. Sweeney Justice Paul E. Pfeifer Justice Deborah L. Cook

> Steven C. Hollon Administrative Director

Supreme Court of Ohio 30 East Broad Street Columbus, Ohio 43215-3431

The Supreme Court of Ohio

The Supreme Court of Ohio is pleased to issue the 44th edition of the <u>Ohio</u> <u>Courts Summary</u>, which provides a statistical picture of the Ohio court system.

The 2000 <u>Ohio Courts Summary</u> reflects the continuing increase in the number of cases filed in Ohio courts. A record total of 3,234,781 cases were filed in Ohio courts in 2000: 2,355 in the Supreme Court; 10,394 in the courts of appeals; 167,885 in the courts of common pleas-general division; 78,230 in the domestic relations courts; 99,206 in the probate courts; 261,655 in the juvenile courts; 2,585,082 in the municipal courts; and 283,882 in the courty courts.

The <u>Ohio Courts Summary</u> will be useful to the bench, the bar, court personnel, and others involved in Ohio's judicial system. It also will inform Ohioans as to how their court system is serving them.

The <u>Ohio Courts Summary</u> is a reflection of the dedication and commitment of our judges and court personnel. We appreciate their assistance in preparing this report. Together, we will continue to maintain excellence in the administration of justice in Ohio.

THOMAS J. MOYER Chief Justice

OHIO COURTS SUMMARY STAFF

Statistics Officer	Douglas R. Stephens
Report Production and Graphics	Douglas R. Stephens Patty Fry
Data Entry	Jackie Crowley Gretchen Holdren
Computer Program Development	John Crossman Mark Dutton

TABLE OF CONTENTS

SECTION A - DESCRIPTIONS OF OHIO COURTS

Structure of the Ohio Judicial System	1A
Supreme Court of Ohio	2A
Courts of Appeals	
Appellate District Map	4A
Court of Claims	5A
Courts of Common Pleas	6A
Jurisdictional Distribution	8A
Municipal and County Courts	9A
Mayor's Courts	
All Ohio Courts Total New Cases Filed 1996-2000	

SECTION B- COURTS OF APPEALS

Overall Caseloads	1B
Statewide New Cases Filed and Total Terminations	
Comparison (graph)	2B
New Cases Filed Comparison (graph)	
Criminal Appeals	
Civil Appeals	4B
Miscellaneous Matters	
Domestic Relations, Juvenile, and Probate Appeals	6B
Average New Cases Filed Per Judge (graph)	

SECTION C- COURT OF CLAIMS

Overall Caseloads (Including Victims of Crime Claims)

SECTION D - COURTS OF COMMON PLEAS

General Division

Composite Report Form for Entire State	1D
Overall Caseloads	
Professional Tort	4D
Product Liability	8D
Other Torts	
Workers' Compensation	16D
Foreclosures	20D
Administrative Appeal	24D
Complex Litigation	
Other Civil	32D
Total Civil	
Criminal	40D
Statewide New Criminal Cases Filed and	
Total Terminations Comparison (graph)	44D
New Cases Filed Comparison (graph)	

SECTION E - COURTS OF COMMON PLEAS

Domestic Relations Division

i

Composite Report Form for Entire State	1E
Overall Caseloads	
Terminations of Marriages	4E
Domestic Violence	
Statewide New Cases Filed and Total	
Terminations Comparison (graph)	12E

SECTION F - COURTS OF COMMON PLEAS

Probate Division

Composite Report Form for Entire State	1F
Overall Caseloads	
Decedents' Estates and Wrongful Death	4F
Guardianships	6F
Conservatorships, Testamentary Trusts, and	
Civil Actions	8F
Miscellaneous Activities	10F
Statewide New Cases Filed and Total	
Terminations Comparison (graph)	12F

SECTION G - COURTS OF COMMON PLEAS

Juvenile Division

Composite Report Form for Entire State	1G
Overall Caseloads	
Delinquency	
Unruly	
Dependency, Neglect, or Abuse	
Statewide New Cases Filed and Total	
Terminations Comparison (graph)	16G

SECTION H - MUNICIPAL COURTS

Composite Administrative Judge Report	
Form for Entire State	1H
Composite Individual Judge Report	
Form for Entire State	2H
New Cases Filed Comparison (graph)	
Overall Caseloads	
Felony	6H
Statewide New Felony Cases Filed and Total	
Terminations Comparison (graph)	10H
Statewide New Misdemeanor Cases Filed and Total	
Terminations Comparison (graph)	11H
Misdemeanor	
O.M.V.I.	16H
Statewide New O.M.V.I. Cases Filed and Total	
Terminations Comparison (graph)	20H
Statewide New Other Traffic Cases Filed and Total	
Terminations Comparison (graph)	21H
Other Traffic	22H
Personal Injury and Property Damage	26H
Statewide New Personal Injury and Property Damage	
Cases Filed and Total Terminations Comparison (graph)	30H
Statewide New Contracts Cases Filed and Total	

Terminations Comparison (graph)	31H
Contracts	
F.E.D.	
Statewide New F.E.D. Cases Filed and Total	
Terminations Comparison (graph)	40H
Statewide New Other Civil Cases Filed and Total	
Terminations Comparison (graph)	41H
Other Civil	
Small Claims	46H
Statewide New Small Claims Cases Filed and Total	
Terminations Comparison (graph)	50H

SECTION I - COUNTY COURTS

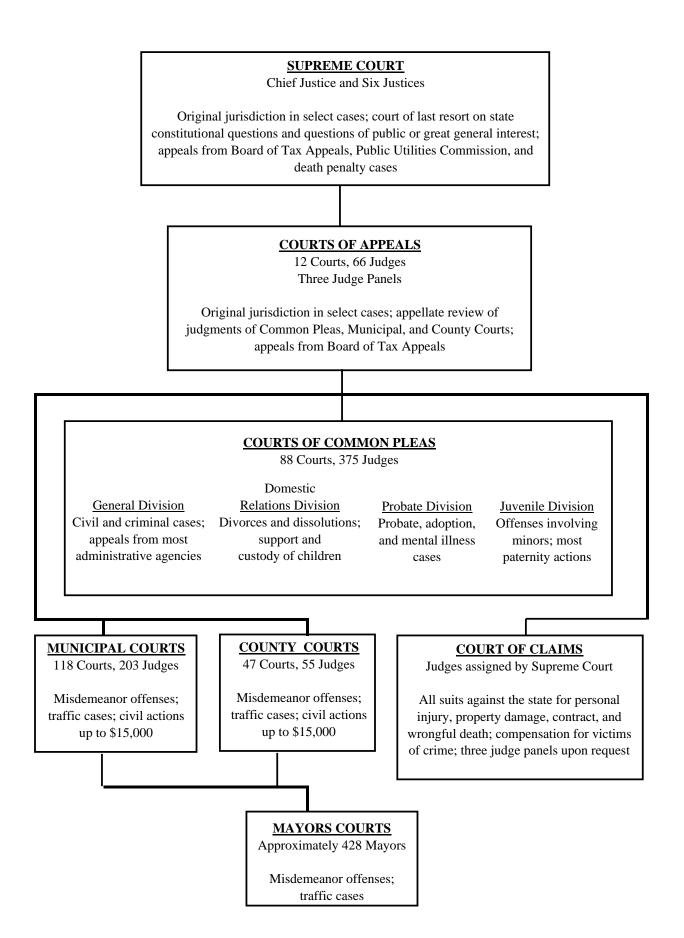
Composite Administrative Judge Report	
Form for Entire State	1I
Composite Individual Judge Report	
Form for Entire State	2I
Overall Caseloads	3I
Felony	4I
Statewide New Felony Cases Filed and Total	
Terminations Comparison (graph)	6I
Statewide New Misdemeanor Cases Filed and Total	
Terminations Comparison (graph)	7I
Misdemeanor	
O.M.V.I.	10I
Statewide New O.M.V.I. Cases Filed and Total	
Terminations Comparison (graph)	12I
Statewide New Other Traffic Cases Filed and Total	
Terminations Comparison (graph)	13I
Other Traffic	
Personal Injury and Property Damage	16I
Statewide New Personal Injury and Property Damage	
Cases Filed and Total Terminations Comparison (graph)	18I
Statewide New Contracts Cases Filed and Total	
Terminations Comparison (graph)	19I
Contracts	20I
F.E.D.	22I
Statewide New F.E.D. Cases Filed and Total	
Terminations Comparison (graph)	24I
Statewide New Other Civil Cases Filed and Total	
Terminations Comparison (graph)	25I
Other Civil	
Small Claims	28I
Statewide New Small Claims Cases Filed and Total	
Terminations Comparison (graph)	30I
New Cases Filed Comparison (graph)	

SECTION J - DEFINITIONS

Courts of Common Pleas, Municipal	
and County Courts	1J
Municipal and County Courts Only	



STRUCTURE OF THE OHIO JUDICIAL SYSTEM - 2000



SUPREME COURT OF OHIO

The Supreme Court of Ohio is established by Article IV, Section 1 of the Ohio Constitution, which provides that: "The judicial power of the state is vested in a supreme court, courts of appeals, courts of common pleas and divisions thereof, and such other courts inferior to the supreme court as may from time to time be established by law."

Article IV, Section 2 of the Constitution sets the size of the court at seven, a chief justice and six justices, and outlines the jurisdiction of the Court.

The Supreme Court is the court of last resort on questions of Ohio law and the Ohio Constitution. Most of its cases are appeals from the twelve district courts of appeals. The Court may grant leave to appeal criminal cases from the courts of appeals and may direct a court of appeals to send cases ("certify the record") that are found to be "of public or great general interest."

The Supreme Court is required to accept appeals of cases that originated in a court of appeals, cases in which the death penalty was imposed, cases involving an interpretation of the United States Constitution or the Ohio Constitution, and cases in which a court of appeals opinion conflicts with a decision from another court of appeals. The Supreme Court also must accept appeals from the Board of Tax Appeals and the Public Utilities Commission.

The Supreme Court has original jurisdiction for certain special remedies that permit a person to file an action directly in the Supreme Court. These extraordinary remedies include writs of habeas corpus (involving the release of persons allegedly unlawfully imprisoned or committed), writs of mandamus (ordering a public official to perform a required act), writs of procedendo (ordering a lower court to proceed to judgment), writs of prohibition (ordering a judicial or quasi-judicial officer to cease an unlawful act), and writs of quo warranto (alleging usurpation, misuse, or abuse of public office or corporate office or franchise).

The Supreme Court adopts rules governing practice and procedure in Ohio's courts, which must be filed with the General Assembly. These rules become effective unless both houses of the General Assembly adopt a concurrent resolution of disapproval. The Supreme Court also exercises general superintendence over all state courts through its rule-making authority. The rules of superintendence set minimum standards for court administration. Unlike procedural rules, rules of superintendence do not have to be submitted to the General Assembly.

The Supreme Court is responsible for the admission of attorneys to the practice of law in Ohio and has authority for the discipline of judges and attorneys for violation of their respective codes of conduct. The Court also has responsibility for complaints alleging the unauthorized practice of law.

The Chief Justice has the authority to assign judges to courts for temporary duty when the court has an unusually heavy volume of cases; a judge has been removed from a case because of bias, prejudice, or interest; or a judge has removed himself or herself from a particular case.

The Chief Justice and six justices are elected in even-numbered years to six-year terms on a nonpartison ballot. A person must be an attorney with at least six years of experience in the practice of law to be elected or appointed to the Supreme Court. The Governor makes appointments to fill vacancies on the Supreme Court that occur between elections.

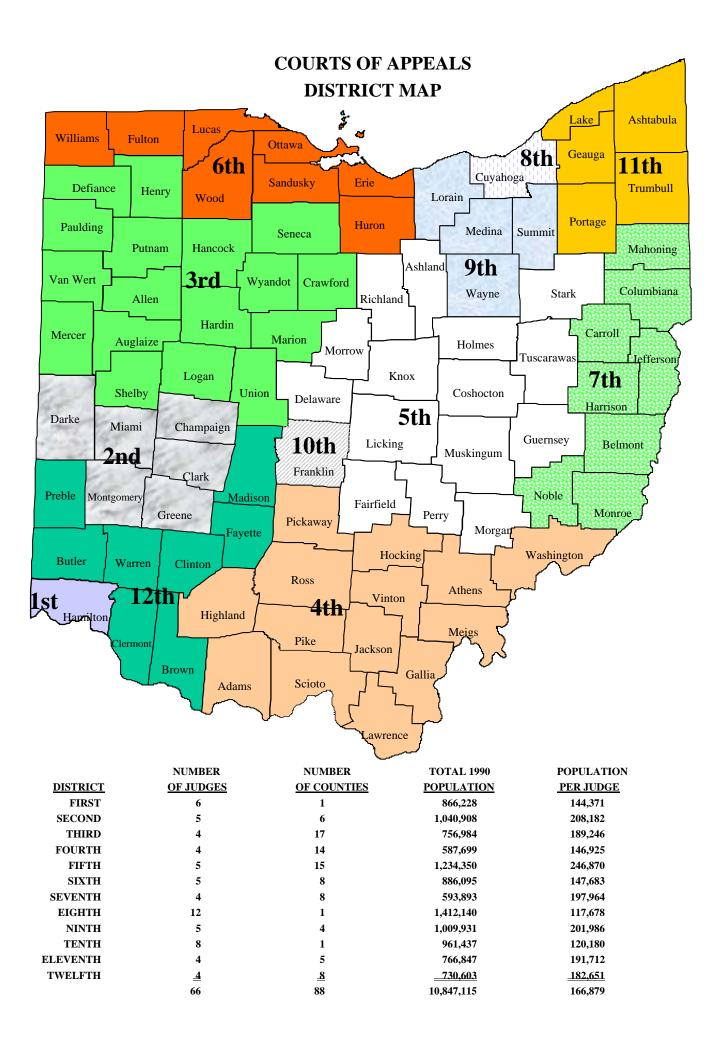
COURTS OF APPEALS

The courts of appeals are established by Article IV, Section 1 of the Ohio Constitution, and their jurisdiction is outlined in Article IV, Section 3. As intermediate level appellate courts, their primary function is to hear appeals from the common pleas, municipal, and county courts. Each case is heard and decided by a three-judge panel.

The state is divided into twelve appellate districts by Article IV, Section 3 of the Ohio Constitution and section 2501.01 of the Revised Code. Each district is served by a court of appeals that sits in each of the counties in that district. The number of judges in each district depends on a variety of factors, including the court's caseload and the size of the district. The number of judges in each district varies from three to twelve.

In addition to appellate jurisdiction, the courts of appeals have original jurisdiction, as does the Supreme Court, to hear applications for writs of habeas corpus, mandamus, procedendo, prohibition, and quo warranto. The Tenth District Court of Appeals in Franklin County also hears appeals from the Court of Claims.

In 1999, there were 66 court of appeals judges. Court of appeals judges are elected in evennumbered years to six-year terms on a nonpartisan ballot. Appellate judges must be attorneys with at least six years of experience in the practice of law. The Governor makes appointments to fill vacancies in courts of appeals that occur between elections.



THE COURT OF CLAIMS

The Court of Claims, created by the General Assembly in 1975 by Chapter 2743. of the Revised Code, is the only statutory court in Ohio with statewide jurisdiction. The Court of Claims has exclusive jurisdiction in all civil actions against the State of Ohio and has jurisdiction to administer claims for compensation from victims of crime. Judges of the Court of Claims must be incumbent or retired justices or judges of the Supreme Court, courts of appeals, or courts of common pleas, and sit by temporary assignment of the Chief Justice of the Supreme Court.

COURTS OF COMMON PLEAS

The courts of common pleas, the only trial courts created by the Ohio Constitution, are established by Article IV, Section 1 of the Constitution. The jurisdiction of courts of common pleas is outlined in Article IV, Section 4.

There is a court of common pleas in each of the 88 counties. Courts of common pleas have original jurisdiction in all criminal felony cases and all civil cases in which the amount in controversy exceeds \$500. Courts of common pleas have appellate jurisdiction over the decisions of some state administrative agencies.

Most courts of common pleas have specialized divisions created by statute to decide cases involving juveniles, probate matters, and domestic relations matters. Only seven counties have courts of common pleas with no specialized divisions: Adams, Harrison, Henry, Morgan, Morrow, Noble, and Wyandot counties.

In 2000, there were 375 common pleas judges in Ohio. Of these, 148 had general jurisdiction only; 77 had general and domestic relations jurisdiction; seven had general jurisdiction plus domestic relations, probate and juvenile; 27 had domestic relations jurisdiction only; 17 had domestic relations and juvenile jurisdiction; 17 had juvenile jurisdiction only; 17 had probate jurisdiction only, 64 had probate and juvenile jurisdiction, and one had domestic relations, probate, and juvenile jurisdiction.

Common pleas judges are elected in odd-numbered years to six-year terms on a nonpartisan ballot. A person must be an attorney with at least six years of experience in the practice of law to be elected or appointed as a common pleas judge. The Governor makes appointments to fill vacancies in courts of common pleas that occur between elections.

Juvenile Division

Juvenile divisions are branches of either the probate or domestic relations division of courts of common pleas in all counties except Butler, Cuyahoga, Greene, Hamilton, Lake, Lucas, Mahoning, Montgomery, and Summit counties, in which there are separate juvenile divisions of the court of common pleas.

Juvenile divisions hear cases involving persons under eighteen years of age, and cases dealing with unruly, abused, dependent, and neglected children. Juvenile courts also have jurisdiction in adult cases involving paternity, child abuse, nonsupport, contributing to the delinquency of minors, and the failure to send children to school.

Domestic Relations Division

The domestic relations divisions of the courts of common pleas exist in most counties together with another division. However, Allen, Butler, Clermont, Cuyahoga, Fairfield, Greene, Hamilton, Lake, Licking, Lucas, Mahoning, Medina, Montgomery, Portage, Scioto, Summit, and Warren counties have separate domestic relations divisions. All domestic relations divisions have jurisdiction over proceedings involving divorce or dissolution of marriage, annulment, separation, spousal support, child support, and visitation, and the allocation of parental rights and responsibilities for the care of minor children.

Probate Division

The Ohio Constitution of 1851 provided that probate courts were to be established as separate independent courts with jurisdiction over the probate of wills and supervision of the administration of estates and guardianships. In 1968, under the Modern Courts Amendment of the Ohio Constitution, the probate courts became divisions of the courts of common pleas. Probate divisions also have jurisdiction over the issuance of marriage licenses, adoption proceedings, determination of sanity or mental competence, and certain eminent domain proceedings.

COURTS OF COMMON PLEAS JURISDICTIONAL DISTRIBUTION 1999

	NUMBER <u>OF COUNTIES</u>	NUMBER <u>OF JUDGES</u>
General Division Only	25	148
Domestic Relations Only	17	27
Probate Only	16	17
Juvenile Only	9	17
General and Domestic Relations	56	77
Domestic Relations and Juvenile	7	17
Domestic Relations, Probate, and Juvenile	1	1
Juvenile and Probate	64	64
General, Domestic Relations, Probate and Juvenile	7	7
		375

MUNICIPAL AND COUNTY COURTS

Municipal and county courts are created by the General Assembly in Chapters 1901. and 1907. respectively of the Revised Code. The territorial jurisdiction of municipal courts is established by statute; county courts serve areas of a county that are not served by a municipal court.

The subject matter jurisdiction of municipal and county courts is nearly identical. Both municipal and county courts have the authority to conduct preliminary hearings in felony cases and jurisdiction over misdemeanors. These courts also have limited civil jurisdiction. They may only handle civil cases in which the amount in controversy does not exceed \$15,000.

When justices of the peace were eliminated by Ohio law, municipal and county courts assumed their duties. Therefore, municipal and county court judges are the only judges, other than probate judges, who may perform marriages.

In 2000, there were 118 municipal courts with a total of 203 judges, and 47 county courts with a total of 55 judges. Municipal court judges are elected to six-year terms on a nonpartisan ballot. Statutes provide for 22 part-time municipal courts and 96 full-time municipal courts. Three courts have specialized divisions: Cleveland Municipal Court - Housing Division, Toledo Municipal Court - Housing Division, and Franklin County Municipal Court - Environmental Division. Municipal court judges may have jurisdiction in one or more municipalities, in adjacent townships, or throughout the entire county.

County court judges are elected to six-year terms on a nonpartisan ballot. All county court judges serve part-time.

Municipal and county court judges must be attorneys with at least six years experience in the practice of law. The Governor makes appointments to fill vacancies in municipal and county courts that occur between elections.

MAYOR'S COURTS

Mayor's courts are statutory courts created pursuant to Chapter 1905. of the Revised Code. Mayor's courts have jurisdiction to hear any prosecutions for the violation of an ordinance of the municipal corporation, the violation of a vehicle parking or standing ordinance of the municipal corporation unless the violation is required to be handled by a parking violations bureau, and violations occurring on a state highway located within the boundaries of the municipal corporation. The jurisdiction of a mayor's court over drug or alcohol related traffic offenses is limited to first time violations.

The elected or appointed mayor of a municipal corporation has authority to act as the presiding officer of the municipal corporation's mayor's court or, pursuant to section 1905.05 of the Revised Code, may appoint a mayor's court magistrate to preside. In addition, the Mayor's Court Education and Procedure Rules, adopted by the Supreme Court pursuant to sections 1905.03 and 1905.031 of the Revised Code, require mayors who operate a mayor's court to comply with annual educational requirements.

Determinations of a mayor's court may be appealed to the appropriate municipal or county court. An appeal proceeds as a new trial in the municipal or county court.

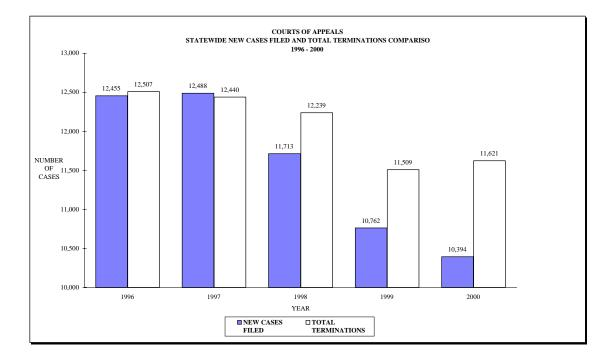
In 2000, there were approximately 428 mayor's courts.

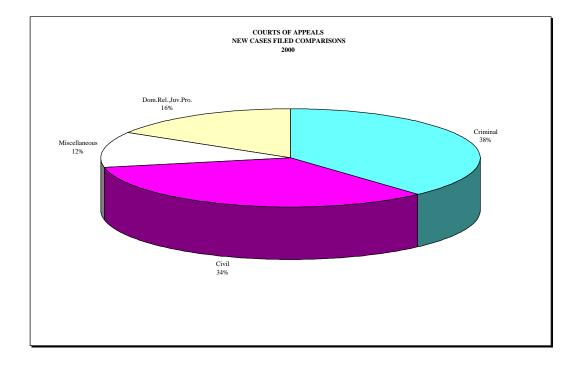
Mayor's courts are not governed by rules of superintendence adopted by the Supreme Court and are not courts of record and are considered part of the executive branch of municipal government. Therefore, mayor's courts are not required to file case activity reports.



COURTS OF APPEALS OVERALL CASELOADS 2000

						j	TERMINA				
	NUMBER OF JUDGES	CASES PENDING JANUARY 1	CASES	TRANSFERRED IN OR <u>REACTIVATED</u>	TOTAL	DECISION OR <u>OPINION</u>		RUPTCY		TERMIN-	CASES PENDING DECEMBER
FIRST DISTRICT	6	541	870	18	1,429	659	273	0	0	932	497
SECOND DISTRICT	5	511	869	6	1,386	605	285	3	3	893	493
THIRD DISTRICT	4	215	586	3	804	419	209	1	0	629	175
FOURTH DISTRICT	4	318	498	6	822	335	145	2	4	482	340
FIFTH DISTRICT	5	585	1,057	13	1,655	775	317	4	0	1,096	559
SIXTH DISTRICT	5	481	727	15	1,223	562	219	0	27	781	442
SEVENTH DISTRICT	4	709	498	7	1,214	394	187	3	0	584	630
EIGHTH DISTRICT	12	1,327	1,595	82	3,004	1,314	558	9	120	1,881	1,123
NINTH DISTRICT	5	746	915	28	1,689	695	476	1	1	1,172	517
TENTH DISTRICT	8	915	1,483	50	2,448	1,185	436	1	0	1,622	826
ELEVENTH DISTRIC	Г 4	630	665	13	1,308	504	206	0	1	710	598
TWELFTH DISTRICT	4	466	631	14	1,111	412	271	0	0	683	428
STATEWIDE	66	7,444	10,394	255	18,093	7,859	3,582	24	156	11,621	6,472





COURTS OF APPEALS CRIMINAL CASELOADS 2000

						ĵ	TERMINA	TED BY			
	NUMBER	CASES		TRANSFERRED		DECISION			OTHER	TOTAL	CASES
	OF	PENDING	CASES	IN OR	TOTAL	OR					PENDING
	JUDGES	<u>JANUARY I</u>	<u>FILED</u>	<u>REACTIVATED</u>	CASES	<u>OPINION</u>	MISSAL	<u>STAY</u>	ATIONS	ATIONS	DECEMBER 31
FIRST DISTRICT	6	311	505	13	829	396	135	0	0	531	298
SECOND DISTRICT	5	276	428	6	710	303	120	0	2	425	285
THIRD DISTRICT	4	104	282	1	387	210	93	0	0	303	84
FOURTH DISTRICT	4	148	181	2	331	138	48	0	1	187	144
FIFTH DISTRICT	5	269	415	8	692	334	122	0	0	456	236
SIXTH DISTRICT	5	239	315	9	563	271	89	0	0	360	203
SEVENTH DISTRICT	4	288	144	3	435	135	54	0	0	189	246
EIGHTH DISTRICT	12	421	557	45	1,023	399	223	0	0	622	401
NINTH DISTRICT	5	314	396	15	725	314	193	0	1	508	217
TENTH DISTRICT	8	209	318	21	548	354	57	0	0	411	137
ELEVENTH DISTRIC	T 4	242	211	3	456	182	42	0	0	224	232
TWELFTH DISTRICT	· 4	245	244	6	495	206	75	0	0	281	214
STATEWIDE	66	3,066	3,996	132	7,194	3,242	1,251	0	4	4,497	2,697

COURTS OF APPEALS CIVIL APPEALS 2000

						7	TERMINA	TED BY			
	NUMBER	CASES		TRANSFERRED		DECISION			OTHER	TOTAL	CASES
	OF	PENDING	CASES	IN OR	TOTAL	OR					PENDING
	JUDGES	<u>JANUARY 1</u>	<u>FILED</u>	<u>REACTIVATED</u>	CASES	<u>OPINION</u>	MISSAL	<u>STAY</u>	ATIONS	<u>ATIONS I</u>	DECEMBER 31
FIRST DISTRICT	6	152	259	2	413	181	85	0	0	266	147
SECOND DISTRICT	5	136	264	0	400	178	98	3	1	280	120
THIRD DISTRICT	4	53	142	1	196	100	41	1	0	142	54
FOURTH DISTRICT	4	100	185	4	289	130	39	2	0	171	118
FIFTH DISTRICT	5	156	286	2	444	209	76	4	0	289	155
SIXTH DISTRICT	5	139	236	4	379	150	81	0	19	250	129
SEVENTH DISTRICT	4	257	200	2	459	150	83	3	0	236	223
EIGHTH DISTRICT	12	672	711	25	1,408	637	251	9	111	1,008	400
NINTH DISTRICT	5	316	308	7	631	272	158	1	0	431	200
TENTH DISTRICT	8	322	511	15	848	347	180	1	0	528	320
ELEVENTH DISTRIC	Т 4	216	250	8	474	188	88	0	0	276	198
TWELFTH DISTRICT	4	92	137	2	231	81	61	0	0	142	89
STATEWIDE	66	2,611	3,489	72	6,172	2,623	1,241	24	131	4,019	2,153

COURTS OF APPEALS MISCELLANEOUS MATTERS 2000

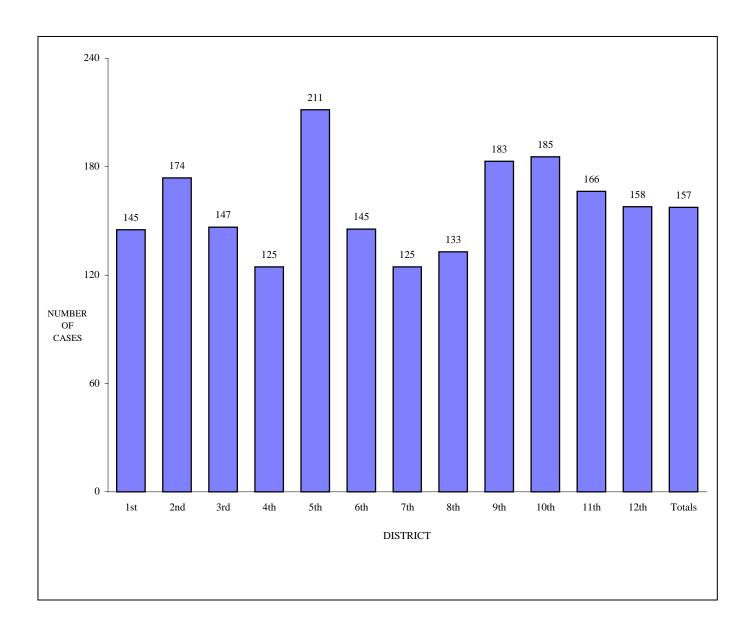
							TERMIN	ATED BY -			
	NUMBER	CASES		TRANSFERRED		DECISION			OTHER		CASES
	OF	PENDING	CASES	IN OR	TOTAL	OR	DIS-				PENDING
	JUDGES	<u>JANUARY 1</u>	<u>FILED</u>	<u>REACTIVATED</u>	<u>CASES</u>	<u>OPINION</u>	<u>MISSAL</u>	<u>STAY</u>	<u>ATIONS</u>	<u>ATIONS I</u>	DECEMBER 31
FIRST DISTRICT	6	16	40	0	56	12	29	0	0	41	15
SECOND DISTRICT	5	11	37	0	48	27	7	0	0	34	14
THIRD DISTRICT	4	15	42	0	57	14	40	0	0	54	3
FOURTH DISTRICT	4	10	44	0	54	7	30	0	2	39	15
FIFTH DISTRICT	5	33	106	1	140	39	62	0	0	101	39
SIXTH DISTRICT	5	14	48	0	62	46	5	0	4	55	7
SEVENTH DISTRICT	4	30	38	0	68	40	5	0	0	45	23
EIGHTH DISTRICT	12	32	128	5	165	116	3	0	0	119	46
NINTH DISTRICT	5	5	55	0	60	4	37	0	0	41	19
TENTH DISTRICT	8	324	522	12	858	396	143	0	0	539	319
ELEVENTH DISTRIC	Т 4	40	50	0	90	34	17	0	1	52	38
TWELFTH DISTRICT	4	26	88	3	117	17	68	0	0	85	32
STATEWIDE	66	556	1,198	21	1,775	752	446	0	7	1,205	570

*Miscellaneous matters include habeas corpus, original actions, administrative appeals, and appeals from the court of claims

COURTS OF APPEALS DOMESTIC RELATIONS, JUVENILE AND PROBATE APPEALS

						7	TERMINA	TED BY			
	NUMBER	CASES		TRANSFERRED		DECISION			OTHER	TOTAL	CASES
	OF	PENDING	CASES	IN OR	TOTAL	OR					PENDING
	<u>JUDGES</u>	<u>JANUARY 1</u>	<u>FILED</u>	<u>REACTIVATED</u>	<u>CASES</u>	<u>OPINION</u>	<u>MISSAL</u>	<u>STAY</u>	<u>ATIONS</u>	<u>ATIONS I</u>	DECEMBER 31
FIRST DISTRICT	6	62	66	3	131	70	24	0	0	94	37
SECOND DISTRICT	5	88	140	0	228	97	60	0	0	157	71
THIRD DISTRICT	4	43	120	1	164	95	35	0	0	130	34
FOURTH DISTRICT	4	60	88	0	148	60	28	0	1	89	59
FIFTH DISTRICT	5	127	250	2	379	193	57	0	0	250	129
SIXTH DISTRICT	5	89	128	2	219	95	44	0	4	143	76
SEVENTH DISTRICT	4	134	116	2	252	69	45	0	0	114	138
EIGHTH DISTRICT	12	202	199	7	408	162	81	0	9	252	156
NINTH DISTRICT	5	111	156	6	273	105	88	0	0	193	80
TENTH DISTRICT	8	60	132	2	194	88	56	0	0	144	50
ELEVENTH DISTRIC	Г 4	132	154	2	288	100	59	0	0	159	129
TWELFTH DISTRICT	4	103	162	3	268	108	67	0	0	175	93
STATEWIDE	66	1,211	1,711	30	2,952	1,242	644	0	14	1,900	1,052
	00	.,	1,711	20	2,202	.,	0	0		1,200	1,002

COURTS OF APPEALS AVERAGE NEW CASES PER JUDGE 2000





COURT OF CLAIMS OVERALL CASELOAD 2000

	Judicial	Administrative	<u>Total</u>
Cases Pending January 1, 2000	609	131	740
Cases Filed During 2000	518	707	1,225
Total Terminations	494	660	1,154
Cases Pending December 31, 2000	633	178	811

VICTIMS OF CRIME CLAIMS

Single Commissioner

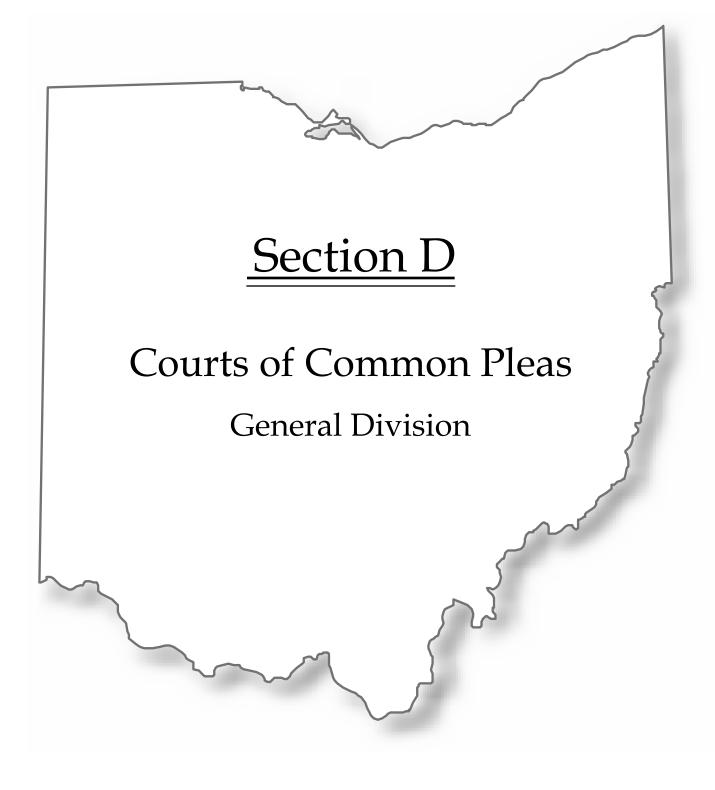
3,764	Claims Pending January 1, 2000
2,876	Claims Filed During 2000
5,480	Claims Terminated during 2000
1,160	Claims Pending December 31, 2000

Panel Commissioners

Judges

246	Objections Pending January 1, 2000
400	Objections Filed During 2000
421	Objections Terminated during 2000
225	Objections Pending December 31, 2000
8	Appeals Pending January 1, 2000
51	Appeals Filed During 2000
46	Appeals Terminated during 2000
13	Appeals Pending December 31, 2000

*Includes supplemental filings and referrals/remands.



COURTS OF COMMON PLEAS - GENERAL DIVISION COMPOSITE REPORT FORM FOR THE ENTIRE STATE

	PROFES- SIONAL <u>TORT</u>	PRODUCT <u>LIABILITY</u>	OTHER <u>TORTS</u>	WORKERS' COMPEN- <u>SATION</u>	FORE- <u>CLOSURES</u>	ADMINIS- TRATIVE <u>APPEALS</u>	COMPLEX LITI- <u>GATION</u>	OTHER <u>CIVIL</u>	<u>CRIMINAL</u>	<u>TOTAL</u>
CASES PENDING BEGINNING OF YEAR	3,270	639	23,669	4,863	11,780	960	125	21,572	17,879	84,757
NEW CASES FILED	2,704	485	24,362	5,950	35,382	1,264	x	36,709	61,029	167,885
TRANSFERRED IN OR REACTIVATED CASES	499	52	1,855	524	2,363	115	167	2,365	7,909	15,849
TOTAL CASES	6,473	1,176	49,886	11,337	49,525	2,339	292	60,646	86,817	268,491
CASES TERMINATED BY:										
JURY TRIAL	168	19	788	104	72	4	4	323	1,589	3,071
COURT TRIAL	17	3	139	36	438	62	1	851	623	2,170
SETTLED OR DISMISSED PRIOR TO TRIAL	897	191	9,596	2,571	3,235	210	25	8,063	1,553	26,341
DISMISSAL	1,359	180	9,578	2,474	6,205	369	30	9,649	3,296	33,140
DISMISSAL: LACK OF SPEEDY TRIAL (CRIM.) OR WANT OF PROSECUTION (CIVIL)	57	9	555	128	583	24	1	805	108	2,270
MAGISTRATE	10	2	154	29	7,434	140	0	903	x	8,672
DIVERSION OR ARBITRATION	27	13	1,237	41	39	1	. 1	486	1,939	3,784
GUILTY/NO CONTEST TO ORIGINAL CHARGE (CRIMINAL) OR DEFAULT (CIVIL)	32	7	1,311	105	13,129	48	5	8,112	27,351	50,100
GUILTY/NO CONTEST TO REDUCED CHARGE	х	x	x	x	x	X	x	x	21,260	21,260
UNAVAILABILITY OF ACCUSED	1	1	7	1	18	1	0	16	5,223	5,268
TRANSFERRED OUT	372	81	1,861	611	234	83	8	2,119	3,849	9,218
REFERRED TO PRIVATE JUDGE	4	1	3	6	19	0	0	22	X	55
BANKRUPTCY STAY OR INTERLOCUTORY APPEAL	58	14	387	24	2,454	19	4	1,349	77	4,386
ALL OTHER TERMINATIONS	207	60	1,293	327	3,017	456	13	5,034	1,541	11,948
TOTAL TERMINATIONS	3,209	581	26,909	6,457	36,877	1,417	92	37,732	68,409	181,683
CASES PENDING END OF YEAR	3,264	595	22,977	4,880	12,648	922	200	22,914	18,408	86,808
TIME GUIDELINE (MONTHS)	24	24	24	12	12	9	36	24	6	x
CASES PENDING END OF YEAR BEYOND TIME GUIDELINE	222	99	795	471	619	192	10	1,153	1,952	5,513

COURTS OF COMMON PLEAS - GENERAL DIVISION OVERALL CASELOADS

		POPUL	ATION		/ FILINGS, TI ND REACTIV	RANSFERS, ATIONS		TERMINA	ATIONS
	NUMBER	10101	PER		PER	PER 1,000		PER	PER 1,000
<u>COUNTY</u>	OF JUDGES	TOTAL	JUDGE	<u>TOTAL</u>	<u>JUDGE</u>	POPULATION	<u>TOTAL</u>	<u>JUDGE</u>	POPULATION
The jud	ges of the following	g counties also have De	omestic Relations, Pr	robate, and Juver	nile Division j	urisdiction.			
ADAMS	1	27,330	27,330	331	331	12	327	327	12
HARRISON	1	15,856	15,856	106	106	7	110	110	7
HENRY	1	29,210	29,210	186	186	6	182	182	6
MORGAN	1	14,897	14,897	200	200	13	175	175	12
MORROW	1	31,628	31,628	414	414	13	431	431	14
NOBLE	1	14,058	14,058	146	146	10	172	172	12
WYANDOT	1	22,908	22,908	181	181	8	172	172	8
The jud	ges of the following	g counties have Genera	l Division jurisdictio	on exclusively.					
ALLEN	2	108,473	54,237	1,446	723	13	1,487	744	14
AUGLAIZE	1	46,611	46,611	383	383	8	363	363	8
BUTLER	5	332,807	66,561	4,324	865	13	4,248	850	13
CLARK	3	144,742	48,247	2,244	748	16	2,068	689	14
CLERMONT	3	177,977	59,326	1,983	661	11	1,853	618	10
CUYAHOGA	34	1,393,978	40,999	39,034	1,148	28	38,690	1,138	28
ERIE	1	79,551	79,551	1,271	1,271	16	1,063	1,063	13
FAIRFIELD	2	122,759	61,380	1,062	531	9	1,107	554	9
FRANKLIN	16	1,068,978	66,811	22,076	1,380	21	22,083	1,380	21
GREENE	2	147,886	73,943	1,601	801	11	1,598	799	11
HAMILTON	16	845,303	52,831	17,115	1,070	20	17,072	1,067	20
LAKE	3	227,511	75,837	2,637	879	12	2,724	908	12
LICKING	2	145,491	72,746	1,692	846	12	1,583	792	11
LORAIN	4	284,664	71,166	4,807	1,202	17	4,817	1,204	17
LUCAS	10	455,054	45,505	7,780	778	17	7,802	780	17
MAHONING	5	257,555	51,511	4,869	974	19	4,664	933	18
MARION	2	66,217	33,109	1,097	549	17	1,047	524	16
MEDINA	2	151,095	75,548	1,783	892	12	1,697	849	11
MONTGOMERY		559,062	50,824	10,707	973	19	10,726	975	19
PORTAGE	2	152,061	76,031	1,659	830	11	1,551	776	10
RICHLAND	2	128,852	64,426	1,832	916	14	1,896	948	15
SCIOTO	2	79,195	39,598	1,026	513	13	1,023	512	13
STARK	5	378,098	75,620	4,913	983	13	4,975	995	13
SUMMIT	8	542,899	67,862	9,975	1,247	18	10,183	1,273	19
TRUMBULL	4	225,116	56,279	3,255	814	14	3,157	789	14
WARREN	2	158,383	79,192	1,611	806	10	1,493	747	9
		g counties also have De				10	1,195	, , , ,	
ASHLAND	1	52,523	52,523	427	427	8	475	475	9
ASHTABULA	3	102,728	34,243	1,206	402	12	1,185	395	12
ATHENS	2	62,223	31,112	616	308	10	560	280	9
BELMONT	2	70,226	35,112	773	303	10	774	387	11
BROWN	1	42,285	42,285	463	463	11	404	404	10
CARROLL	1	28,836	28,836	246	246	9	225	225	8
CHAMPAIGN	1	38,890	28,830	517	517	13	495	495	13
CLINTON	1	40,543	40,543	459	459	11	495	493	13
COLUMBIANA	2					9			11
		112,075 36,655	56,038 36,655	1,009	505 362		1,120	560 362	
COSHOCTON	1	36,655	36,655	362	362	10	362	362	10
CRAWFORD	1	46,966	46,966	515	515 440	11	449 444	449	10
DARKE	1	53,309	53,309	440 506		8		444	8
DEFIANCE	1	39,500	39,500	506	506	13	500	500	13

COURTS OF COMMON PLEAS - GENERAL DIVISION

OVERALL CASELOADS (continued)

2000

		POPUL	ATION		HINGS, TRA D REACTIVAD			TERML	NATIONS
	NUMBER		PER		PER	PER 1,000		PER	PER 1,000
COUNTY	OF JUDGES	<u>TOTAL</u>	<u>JUDGE</u>	<u>TOTAI.</u>	JUDGE	POPULATION	TOTAL	<u>JUDGE</u>	<u>POPULATION</u>
DELAWARE	2	109,989	54,995	985	493	9	893	447	
FAYETTE	1	28,433	28,433	321	321	11 איז איז איז איז איז איז איז איז איז איז	331 	331 Were werkening	12 2012-2014-00-00-00-00-00-00-00-00-00-00-00-00-00
FURTON	1	42,084	42,084	403	403	10	385	385	9
GALLIA)	31,069	31,069	376	376	12 ante estávio a Sexteriora	353 	353 wet \$18-55-555	11 ****************
GEAUGA	2	90,895	45,448	903	452	10	905	453	II.
GUERNSEY] 	40,792	40,792	463	463	11 Vitali Metri Inden Station	425	425	11 Hérodos in casa de la
HANCOCK	2	71,295	35,648	790	395	H	707	354	n
HARDIN	l Several second states	31,945	31,945	275	275	9 AAN GODA GODARA AN	252 *******	252 artisteries	8 2000-000-000-000-00
HIGHLAND	1	40,875	40,875	432	432	11	445	445	H
HOCKING	l zaktor obstato obstato	28,241	28,241	347 Assessments	347 abalaranaharan	12 Avanaaraa	376	376 Analisia.Satulistis	13 24090000000000
HOLMES	1	38,943	38,943	338	338	9	364	364	9
HURON	 	59,487	59,487	523 Statisticious	523	9 Selectronic de la constanción	570	570	31 "Alexandra (1997)
JACKSON	1	32,641	32,641	307	307	9	281	281	0
JEFFERSON	2 	73,894	36,947	644	322	9 2019-2019-2019-2019-2019-2019-2019-2019-	610	305	8 8
KNOX	1	54,500	54,500	455	455	8	439	439	
LAWRENCE	2 49993-54995-5495-5495	62,319	31,160	791 ::::::::::::::::::::::::::::::::::::	396 Additional States	13 	777 Norielano	389	12
LOGAN	l	46,005	46,005	661	661		592	592	13 9
MADISON	 **************	40,213	40,213	377	377	9 9	347	347 310	, 10
MEIGS	I	23,072	23,072	223	223	10	230	230	7
MERCER	1	40,924	40,924	271	271 	7 10	288 908	288 454	, 9
MIAMI	2	98,868	49,434	980	490	et a statute a statute de la seconda da se	508 244	424 244	5
MONROE	1 2	15,180	15,180 42,293	206 802	206 401	14 9	244 769	385	9
MUSKINGUM		84,585	42,293 40,985	ە 004 418	401	10	482	482	000000000000 12
OTTAWA	1 ////////////////////////////////////	40,985	40,983	239	239	10	230	230	11
PAULDING		20,293	er en	259	286	8 (1997) 8	279	2 50 279	8.4446399999999 8
PERRY	1 •	34,078	34,078 52,727	502	280 502	。 10	482	482	9
PICKAWAY	· ·	\$2,727 27,695	27,695	302	322	2203202 92 0336 12	272	272	**************************************
PIKE	1 1	42,337	42,337	538	.,++ 538	13	491	491	12
PREBLE PUTNAM	L I	34,726	34,726	192	192	6 6	181		5,660,000,000 5
ROSS	2	73,345	34,720 36,673	809	405	ů	754	377	10
SANDUSKY	2	61,792	30,896	718	359	9455555555555555555 12	597	299	10
SENECA	2	58,683	29,342	657	329	i.	670	335	1
SHELBY	1	47,910	47,910	562	562	12	499	499	4400-10-1420-1420-1430 10
TUSCARAWAS	rtaledatenik siberbit altabela	90,914	45,457	1,084	542	12	1,122	561	12
UNION	//////////////////////////////////////	40,909	40,909		372	9 9	397	397 3	10
VAN WERT		29,659	29,659	520	520	18	495	495	17
VINTON	1	12,806	12,806	238	238	19	219	219	
WASHINGTON	ne de la companya de	63,251	31,626	816	408	13	765	383	12
WAYNE	2	111,564	55,782	896	448	8 8	907	454	8
WILLIAMS	ī	39,188	39,188	381	381	10	381	381	10
WOOD	3 3	121,065	40,355	993	331	8 8	962	321	8
STATEWIDE	231	11,353,140	49,148	183,701	795	16	181,674	786	16
SIMIEWIDE	4.21	11,000,140	77,190	165,701	133	10	101,017	700	10

All population figures based on estimated 2000 U.S.Consus

COURTS OF COMMON PLEAS - GENERAL DIVISION PROFESSIONAL TORT OVERALL CASELOADS

2011/17/	CASES PENDING	NEW	REACTIVATIONS AND	TOTAL	TOTAL TERMIN	CLEARANCE	CASES PENDING	CASES PENDING BEYOND TIME
COUNTY	JANUARY I	<u>FILINGS</u>	<u>TRANSFERS</u>	CASES	<u>ATIONS</u> Sectors States and State	RATE	<u>DECEMBER 31</u>	GUIDELINES
ADAMS ALLEN	34	1	0	2	2	200.0%	0	0
ASHLAND	34 3	30	5	69	30 505555555555555555555555555555555555	85.7%	39 Statestation (1996)	5 #2012#252#252#252#25
ASHTABULA	27	3	0 2	6	4	133.3%	2	0
ATHENS	9	18	adamente da anti-	47 11	22	110.0%	25	3 1448-1447
AUGLAIZE	5	2 3	0 2		4 8	200.0% 160.0%		2
BELMONT	i i	4	4	15	о 6	75.0%	2 9	0
BROWN	7	0 0	0		2 2	-	5 5	4
BUTLER	32	28	4	64	24	75.0%	- 40	4
CARROLL	0	0 0	888 865 867 867 868 868 868 0	0 0	0		0	0 0
CHAMPAIGN	1	0	0	è i c	Ő		- i	Ő
CLARK	21	2000 - 2000 - 2000 - 2000 - 2000 - 2000 - 2000 - 2000 - 2000 - 2000 - 2000 - 2000 - 2000 - 2000 - 2000 - 2000 - 12	2 2	35 35	9986698669 8 665669 14	100.0%	21	2
CLERMONT	22	13	i i	36	is	107.1%	21	4
CLINTON	8	11 11	viewenie wiedzie wewene die of die Of die of	19 19		72,7%	electropy and the level of the	ананаанат 0
COLUMBIANA	27	23	Í	51	28	116.7%	23	Ō
COSHOCTON	4	5 States	0 0	9 9	5 s	100.0%	1999-1999-1999-1999-1999-1999-1999-199	1 1
CRAWFORD	7	12	0	19	6	\$0.0%	13	0
CUYAHOGA	814	783	44	1,741	953	102.8%	788	49
DARKE	4	5	0	9	4	80.0%	s	0
DEFIANCE	6	5	0	11	7	140.0%	4	0
DELAWARE	11	8	1	20	9	100.0%	ú	0
ERIE	23	22	1	46	10	43.5%	36	3
FAIRFIELD	- 14	7	3	24	11	110.0%	13	
FAYETTE	2	2	0	4	1	50.0%	3	1
FRANKLIN	365	289	74	728	317	87.3%	411	30
FULTON	0	2	0	2	1	50.0%	1	0
GALLIA	7	6	0	13	3	50.0%	10	2
GEAUGA	14	9	0	23	12	133,3%	11	0
GREENE	7	13	3	23	8	50.0%	15	0
GUERNSEY	11 	5 	3 Antoneous de la companya de la comp	19	11	137.5%	8	0
HAMILTON	336	222	22	580	261	107.0%	319	34
HANCOCK	11 	8 	0 Ne statestettettettettettettettettettettettett	19 	9	112.5%	10	0
HARDIN	3	2	0	5	3	150.0%	2	0
HARRISON	0 	0 ************	0 	0 	0 A Anton Andore Analysis	ي. ورو محروم در ورو ورو ورو ورو ورو ورو و	0 	0 ente Anglacia una tras
HENRY	3	0	3	6	3		3	0
HIGHLAND	4	4 88/26/16/16/16	0 	8 1. september 1. sep) Välkestörfelta pauleeside	25.0%	7 Néveszületetetetetetetetetetetetetetetetetetet	0 Station (2010) - Station
HOCKING	4	4	0	8	4	100,0%	4	0
HOLMES	2	 	0 Standost Basic guinna anna an	3 2010/02/2010/2010	l Chieraintertiveriaus	100.0%	2 1	0
HURON JACKSON	13		0 Â	18	u -	220.0%	7	0
JACKSON	4	4	0	8 4094940	2 Sector (1992) - Sector (1993)	50.0%	6 6	0 444 - 445 - 446 - 446 - 446 - 446 - 446 - 446 - 446 - 446 - 446 - 446 - 446 - 446 - 446 - 446 - 446 - 446 - 44
KNOX	26	15	2	43	24	141.2%	19 	0
LAKE	4	7 • A	0 4	11	3 243333 4 34343	42.9%	8 ::::::::::::::::::::::::::::::::::::	0 Second Second
LAWRENCE	43 5	34	2	79	43	119,4%	36	0
LICKING	3 14	6 0	0	11 	7 	116.7%	4	l Vérosové
LOGAN		9 7	6 0	24 14	13	130.0%	11	execute
LORAIN	74	, 58	la ha dhean ann an Arailte	ala serie sua serie consta	2	28.6% 05.0%	12	0 2010-000
MANDUR			6	138	62	96.9%	76	10

COURTS OF COMMON PLEAS - GENERAL DIVISION PROFESSIONAL TORT OVERALL CASELOADS (continued)

COUNTY	CASES PENDING JANUARY I	NEW FILINGS	REACTIVATIONS AND TRANSFERS	TOTAL CASES	TOTAL TERMIN- ATIONS	CLEARANCE RATE	CASES PENDING DECEMBER 31	CASES PENDIN BEYOND TIMI GUIDELINES
LUCAS	237	193	20	450	201	94.4%	249	
MADISON	2	2	4	99499999999999999999999999999999999999	an a	66.7%	44444444 4464 444444 4	0
MAHONING	174	102	- 19	295	126	104.1%	169	20
MARION	11	8	0 0	∞	00000000000000000000000000000000000000	137.5%	8	n an
MEDINA	27	13	i i i i i i i i i i i i i i i i i i i	41	19	135,7%	22	ò
MEIGS	0		0 0	89924849928693 	0 0	0.0%	99999999999999999999999999999999999999	0
MERCER	12	6	Ő	18	9	150,0%	9	i and a second
ΜΙΛΜΙ	11	 17	un de la completa de La completa de la comp	29	ng na ng nang na ng na ng na ng	72,2%		0
MONROE	0	1	0		0	0.0%	1	0
MONTGOMERY	168	134		311	155 ISS	108.4%	156	
MORGAN	0	1	0	1	0	0.0%		0
MORROW	2		n presidente de la construction de O	2007-00-00-00-00-00-00-00-00-00-00-00-00-	0 0	0.0%		2
MÜSKINGUM	23	12	0	35	15	125.0%	20	1
NOBLE	0		0 0 0 0 0 0 0 0 0 0 0 0 0 0 0 0 0 0 0	еницияныналар 2	en selve untilizzationelle 1	50.0%	(Asserta Gelese de Berley) 	0 0
OTTAWA	3	3	Ø	6	2	66.7%	4	0
PAULDING		анасыцаланына З	0	44	e	33.3%	3 3 3 3 3 3 3 3 3 3 3 3 3 3 3 3 3 3 3	0 0
PERRY	si s	0	0				0	0
PICKAWAY	9 9	6 second contract of the second	0		8 8	133.3%		0 0
PIKE	0	3	0		0	0.0%		0
PORTAGE	31	22	0	53 second	19	86.4%	34	
REBLE	0	0	0	0	0		0	0
PUTNAM	Û	0	0		0	ender ander in der eine eine eine eine eine eine eine ei	0	0
RICHLAND	44	23	3	70	38	146.2%	32	0
ROSS	12	9	0	21	8	88.9%	13	0
SANDUSKY	4	4	0	8	4	100.0%	4	0
SCIOTO	32	28	7	67	30	85.7%	37	3
eneca	4	7	i (1	12	5	62.5%	7	0
HELBY	0	5	Û	5	2	40.0%	3	0
TARK	68	106	37	211	140	97.9%	71	0
UMMIT	188	164	100	452	273	103.4%	179	8
RUMBULL	79	49	3	131	58	111.5%	73	5
USCARAWAS	Fl	9	1	21	16	160.0%	5	0
INION	5	0	0	5	5		0	0
AN WERT	10	18	0	28	12	66.7%	16	1
INTON	0	0	0	0	0		0	0
VARREN	6	5	0	11	4	80.0%	7	Û
VASHINGTON	14	17	0	31	16	94.1%	15	
VAYNE	16	13	6	35	22	115.8%	13	1
VILLIAMS	5	1	D	6	4	400.0%	2	0
VOOD][9	I.	21	12	120.0%	9	0
VYANDOT	3	0	0	3	1		2	0
TATEWIDE	3,270	2,704	499	6,473	3,209	100.2%	3,264	222

COURTS OF COMMON PLEAS - GENERAL DIVISION PROFESSIONAL TORT TERMINATIONS 2000

ALLEN ASHLAND ASHLABULA ATHENS AUGLAIZE BELMONT BROWN BUTLER CARROLL CHAMPAIGN CLARK CLERMONT	0 1 2 0 0 1 1 0 4 0 6 0 1	0 1 3 i5 0 1 0 1 0 2 0 4 0 5 0 0 0 9 0 9 0 0 0 0	5 4 0 6 2 2 5 0 6 0 7 0 9 2	0 0 0 0 0 0 0 0 0 0	0 0 0 0 0 0 0	0 0 0 0 0 0	0 0 0 0 0	0 0 0 0	2 5 1 2	0 0 0 0	0 1 0	0 1 0	2 30 4
ASHLAND ASHTABULA ATHENS AUGLAIZE BELMONT BROWN BUTLER CARROLL CHAMPAIGN CLARK CLERMONT	2 0 1 1 0 4 0 0 0	0 11 0 12 0 2 0 4 0 5 0 0 0 0 0 9 0 0	0 6 2 5 0 6 0 2 5 0 0 2	0 0 0 0 0	0 0 0 0	0 0 0	0 0	0		0	0	0	30
ASHTABULA ATHENS AUGLAIZE BELMONT BROWN BUTLER CARROLL CHAMPAIGN CLARK CLERMONT	0 0 1 1 0 4 0 0 0	0 11 0 2 0 4 0 5 0 0 0 9 0 0	6 2 2 3 0 0 2	0 0 0 0	0 0 0	0 0	0 1	a se a se	er de la constanció de la	an a	a se se version da races	en e	4
ATHENS AUGLAIZE BELMONT BROWN BUTLER CARROLL CHAMPAIGN CLARK CLERMONT	0 1 1 0 4 0 0 0	0 2 0 4 0 5 0 0 0 0 0 9 0 0	2 4 0 5 0 0 2	0 0 0	0 0	0	an shara a c	0	2	0			
AUGLAIZE BELMONT BROWN BUTLER CARROLL CHAMPAIGN CLARK CLERMONT	1 1 0 4 4 0 0 0	0 4 0 5 0 0 0 9 0 9	+ 0 • 0 • 2	0 0	0	and the state of the state	0			v	1	2	22
BELMONT BROWN BUTLER CARROLL CHAMPAIGN CLARK CLERMONT	1 0 4 0 0 0	0 5 0 0 0 9 0 0	0) 2	0	and a share a start a sh	0	er en state de la second	0	0	0	0	0	4
BROWN BUTLER CARROLL CHAMPAIGN CLARK CLERMONT	0 4 0 0	0 0 0 9 0 0) 2	a na anta ang ang ang ang ang ang ang ang ang an	n	· · · · · · · · · · · · · · · · · · ·	0	0	3	0	0	0	8
BUTLER CARROLL CHAMPAIGN CLARK CLERMONT	4 0 0 0	0 9 0 0	lene en state de la desta de la de	n		0	0	0	0	0	0	0	6
CARROLI, CHAMPAIGN CLARK CLERMONT	U 0 0	0 0	• 8		0	0	0	0	0	0	0	0	2
CHAMPAIGN CLARK CLERMONT	0 0	una anti-anti-anti-a		0	0	0	0	0	2	0	0		24
CLARK CLERMONT	0	n .) 0	0	0	0	0	Ű	0	0	0	0	0
CLERMONT	enaliseen erenden er	0 0	0	0	0	0	0	0	0	0	0	0	0
		0 4	7	I.	0	0	1	0	1	0	0	0	14
		D 2	11	0	0	0	0	0	0	0	1	0	15
a abhailte an tha a	0	0 4	2 **************************	0 	0 11. 11. 11. 11. 11. 11. 11. 11. 11. 11.	0	0 	0	1 	1 	0	0	8
	2	0 8		9	9	0	0	0	2	0	0	3	28
an a	0 	0 <u>3</u>	0 • • • • • • • • • • • • • • • • • • •	0 	0	0 National Constants	1	0	0	0	0	1	5
CRAWFORD	0	0 6	0	0	0	0	0	0	0	0	0	0	6
CUYAHOGA 52	2 	4 9	an a	0	1	4	5 	0	144	0	22	32	953
ar se a cara de la competitiva de la co	en e tete v tete sector	0 2	2	0	0	0	0	0	0	0	0	0	4
and a second second state of the second s) Galace ke corre	0 5 Charlen (1995)	energen der einer	0 Sector server of the first	0 Alexandra di alexandra	0 A teacht there e contrac	0	0	0	0	0	0	7
en de landere en en de die die die die die die die die die	0	0 5		0	0	0		0	- I	0	0		9
an a	D Anta-stana (Mar	0 4		0 Alteration (1997)	0 2014 de la referie	0 1975-1975-1975	1 	0)	Ú	0 	 	10
managed and a strategy strategy and a strategy of the strategy	an uko nyatanap	0 5	•	0	0	0	0	0	3	0	0	0	11
a and the second se	artansky skre	0 0 	an a	0 Haradashatashasa	0 	0 	0 	0	t) Naroda da Santa Santa	0 2000-2000-2000-2000-2000-2000-2000-20	0 • • • • • • • • • • • • • • • • • • •	0 \\\\\\\\\\\\\\\\\\\\\\\\\\\\\\\\\\\\	1
a ana ang ang ang ang ang ang ang ang an	2	1. 72	and the second second second	3	ુ		6	0	21	0	13	- 36	317
FULTON (an a	0 1	0 	0 Analysista (States States	0 Satest vist verv	0 Setterstationertariate	0	0 19 19 19 19 19 19 19 19 19 19 19 19 19 1	0	0 Antoine the state of	0	0	1
-24,024020000000000000000000000000000000		0		0	0	0	0	0	0	0	0	0	3
GEAUGA (www.www.www	0 9 2942030-46078-	2 «#15#%-00%355555	1 	0 Strack Action	0 watersteeteetee	0 etterstering	0 Annihol combertato	0 444400000000000000000000000000000000	0 4445-4446-455-6	0 2000-00-00-00-00-00-00-00-00-00-00-00-00	0 545/445-06-01	12
GREENE C		0 5	1	0	0	0	0	0		0	0	See Frank	8
GUERNSEY (www.com	0 2	6 Same a second	0 	0 Januari estatura	0 4940 - 444 - 444 - 444 - 444 - 444 - 444 - 444 - 444 - 444 - 444 - 444 - 444 - 444 - 444 - 444 - 444 - 444 - 44	0 1948-1949	0 5 4 5 5 5 5 5 5 5 5 5 5 5 5 5 5 5 5 5 5	0 Na tribu Marti	() Алексальные салагае	0 Internet of the second seco	3 Mateoretecou	11
HAMILTON 6	a transfer a transfer data	0 [40	47	19	2	2	4	0	23	0	2	16	261
IANCOCK (series de la serie	0 9 2011-0-0-0-0-0-0-0-0-0-0-0-0-0-0-0-0-0-0	0 1945-1945-1945	0 0000000000000	0 5555555555	0 Antional Antion Sectors	0 approxipistani	0 1995-1995-1995-1995-1995-1995-1995-1995	0 1995-1995	0 	0 מוריאלי לא גם בריליוי	0 2007-00-00-00-00-00-00-00-00-00-00-00-00-	9 2011-00-0
IARDIN I		0	1	0		0	0	0	0	0	0	0	3
TARRISON 0	saanaa ahaa shah s	00	0	0 1975-1975-1976	0 Antonia	0 Adapatatata	0 5555555	0 100000000000000	0 Mikini (2004)	0 2022-0 52:52:5	0 004444420400	0 אלהבאלאהאנו	0 Sevenese
IENRY 0	4999 - C. S.	0	<pre>commutervale===</pre>	0	0	0	0	0	0	0	0	3	
IIGHLAND 0	er verder faat waarset te	0 1	0 ••••••••••••••	0 	0 1055 (1056)	0 Alexagonaciónación	0 999523999	0 	0 ::::::::::::::::::::::::::::::::::::	0 New Constantion of the Constant	0 A	0 4402444	1
HOCKING 0	ang nata pagina	1 2	i seeline te	0	0	0	0	0	0	0	0	0	4
IOLMES 0	and the Constant of States	0 0	1 	0 (1995)	0 Heliologiae	0 Antonio (Altania	0 	0 1999-1999-1999	0 1993-1995	0 1645/061045/3458	0 	0 2010/2010	1
IURON 0	weed an official of the	0 8		0	0	0	0	0	0	0	0	0	
ACKSON 0	a da ser a cara da se	0 0	 	0 	0 (1997)	0 	0 2015	0 National Advanta	0 Missis (1997)	0 Victoria (1995)	0 2020/2020/2020	1 Newskielester	2 2000-000
EFFERSON 0	an she she she she) 5	15	0	0	0	0	0		0	2		24
NOX 0	an da an an an Sala) 3	0 2000-00-02-0	0	0 	0 2002/2002	0 Statistics	0 Million (2000)	0 	0 2000 (2000	0 4.652,000,000,000	0 200	3 55500230
) 16	16	0	0		0	0	4	0	2	2	43
AWRENCE 2	All and the second second) 2) 7	ا م	0 2005 (2005)	0 ///////	0 64452466	0 Selection	0 2000 (2000)	2 2003 (1903)	0 565555555	0 Naradalan (1996)	0 1999 - 1999 - 1999 - 1999 - 1999 - 1999 - 1999 - 1999 - 1999 - 1999 - 1999 - 1999 - 1999 - 1999 - 1999 - 1999 -	7
JCKING I	and a second second		2	0	0	0		0		0		0	13
.OGAN 0 ORAIN 5	entra a seconda a su) ()) 21	0 23	0 2	0 0	0 0	0 0	0 0	0 10	0	0 0	2 1	2

COURTS OF COMMON PLEAS - GENERAL DIVISION

PROFESSIONAL TORT TERMINATIONS (continued)

COUNTY	JURY <u>TRIAL</u>	COURT IRLAL	SETTLED OR DISMISSED PRE TRIAL	DIS- <u>MISSAL</u>	FOR WANT OF PROS- <u>ECUTION</u>	MAGI- <u>STRATE</u>	DIVERSION OR ARBI- TKATION	DE- FAULT	UNAVAIL ABILITY <u>OF PARTY</u>	TRANS- FERRED <u>OUT</u>	PRIVATE JUDGE REFERRAL	BANKRUPTCY STAY/INTER- LOCUTORY <u>APPEAL</u>		TOTAL TERMIN <u>ATIONS</u>
LUCAS	8	i i	85	80		0	0	0	0	6	0	2	18	201
MADISON	0	1	l	0	0	0	0	0	0	0	0	0 0	2	4
MAHONING	n	0	32	60	0	0	0	1	0	15	0	5	6	126
MARION	1	0	6	4	0	0	0 0	0	0	0 0	0 0	0 0	0 0	11
MEDINA	6	1	9	0		0	0	0	0		0	0		15
MEIGS	0	0	0	0	0 0	0	0	0		0 0	0	аналынанананыны. О	0	oserence de C
MERCER	0	0	s	0	2	0		0	0	i i i	0	0	0	9
MIAMI	0	0	5	3	0	0	0	0	0	2	0	0	3 3	13
MONROE	Ð	0	0	0	0	0	D	0	0	0	0	0	0	6
MONTGOMERY	12	0	53	67	3		0 0	5	0 0	6	0	0 0	8	155
MORGAN	0	0	0	0	0	0	6	0	0	0	0	0	<u>,</u>	
MORROW	0	0	0	0	0 0	0 0	0	0	0 0	0 0	0 0		0 0	аланы алар ()
MUSKINGUM	0	Ø		13	0	0	0	0	0		j.	0	0	1:
NOBLE	0	0 0	ана старала 0		алаан алаан О	0 0	,	0.000 (Constant) 0	0 0	0 0	0 1	0 0	0 0	1
οττάνα	0	0	0	2	0	0	0	0	0	0	0	Ū	Ő	2
PAULDING	0 0	0 0		0 0	0 0	0	orania serangente da. O	0	0	0 1	0 0	0 0	0	7 or 16 of 16 o 1
PERRY	0	0		<u> </u>	0	Ő	0	0	ů.	ŏ	Ő	ů 0	J	
PICKAWAY	0 0	0	0 0 0	сеникалар 7	0 0	0 0 0 conservation 10 conservation		497839999 I	0 0	0	0 0	0 0	0	8000-000 8
NKE	0	0	Ő	ંં	0	Ŏ	ŏ	0	Ő	Ō	ő	0	ů .	ů l
PORTAGE	28-117-129 1	2019-00-00-00-00-00-00-00-00-00-00-00-00-00	4 - 4	9997 A 2187499 8	0 0	-2003-000 1	1940 (1946) (1946) 0	408336699 1	0 0	1997, 1997, 1997 0	оножнана ()	0 0	≪≈≪?¶⊗ 3	19 19
REBLE	0	0	0	0 (<u>)</u>	0	ò	, o	0	ŏ	Ő	ŏ	Ő		0
PUTNAM	огодитерси. О	она макелен. О	a na 2000 secondore ()	0	асы-Сайасына ()	0 0	0 0	يجيعين 0	0 0	^{روری} ایک ایک 0	0 0		۵×۲:۵۵۲ 0	2000000 0
RICHLAND	2	0	21	Ť	0	ŏ	Ő	ì	0	0	0	Ý	12	38
ROSS	0 0		4	254032322 1	0 0	899260848 0	0 0	49988699 0	ospector (U	0 0	0	28693/2882 -5 2892 1	2 2	85.000
ANDUSKY	ં	0	0	4	0	ŏ	ő	ŏ	Ő	0	0	, 0	0	4
C10TO	2 2	0 0		 16	ано на 4 82000 0	0 0	0 0	584987555 1	0 0	аста <u>М</u> ан 7	2022-945- 1	00000000000000000000000000000000000000	-2222 0	्र ३०
ENECA	-	Ő	an sa an	0	ő	Č	Č Č	•	0		0	0		5
SHELBY	аналара 0		0-20-0-20-20-20-20-20-20-20-20-20-20-20-	жеелен Ю	0 0 0	е С еления О	0 0	8888888 0	0 €	9 0	0 0 0	8940¥9444499 0	1 2	2 2
TARK	12	õ	ંડાં	8		-		2	, i	37	an an talah sa kara	e de la marte de la constante d	8	- 140
SUMMIT	14	0 0	9999999 88 99999 114	62 62	25697 - 26284 1	999999999 0	960%%%%%%%%%% 11	999 8 9999 0	940048-66586 0	54	0 1	0 0	<mark>م</mark> ديني 16	140 273
RUMBULL	4	ંં	40	0	0			Ő	0		, 0	S	ood ah	58
USCARAWAS	el di Persti 1	1 - 1 - 1 - 1 - 1 - 1 - 1	693846 19 66375 11	9999999999999 0	0 0	онеосния 0	анарараа. <u>М</u> асан О	909-909- 0	0 0	ی جوندی اور	0 0	0 0	4 2	
INION		, 0	2	- Š		Ő	ő	ő	0	0	észter a szerekete	nan Alexa este sona.	4 8889	16 5
AN WERT	0 0	0 0	(24.354),0 4 240,00 4	0 0	3 3	288888 0	енеменен 0	0 0	selana da sera	A DESCRIPTION OF A DESCRIP	0	0		an a
INTON	ů.	<u>o</u>	0	Ő	0	a da an	all the second second	Second Art 2 182	0	5	0	0	0	12 Sector
VARREN	2,65 % 25,22 1		2 2	2009, 9 06 		0 0	0	0	0	0	0	0	0	9
VASHINGTON	ં	Sector and a	- 6		0	energender.	0	0 888888	0 1930 - 1930 - 1930 - 1930 - 1930 - 1930 - 1930 - 1930 - 1930 - 1930 - 1930 - 1930 - 1930 - 1930 - 1930 - 1930	0	0	0 1995 - 1995 - 1995 - 1995 - 1995 - 1995 - 1995 - 1995 - 1995 - 1995 - 1995 - 1995 - 1995 - 1995 - 1995 - 1995 -	0	4 مەنگە
VAYNE		0 0	an a she a she a she she she s	and the second second	terest endered and	<u> </u>	0	0	0	0				16
RILLIAMS	ן 0	0 1000-000	11 (1995)	2	0	0 60000	0	0 600	0	1 *******	0 *****{ Q ~**	0	7 (1999)	22
VOOD	9749799 0	0 0 0	4	0	0	0	0	0	0	0	0	0	0	4
YANDOT	0	0	, 0	2 1	0 0	0	0 0	0 0	0 0	1 0	0 0	0 0	2 0	12 1
TATEWIDE	168	17	897	1,359	57	10	27	32		372		58		3,209
	100		097	1.222	54	10	21	.34	1	312	4	28	207	3.Z09

COURTS OF COMMON PLEAS - GENERAL DIVISION PRODUCT LIABILITY OVERALL CASELOADS

COUNTY	CASES PENDING <u>JANUARY 1</u>	NEW FILINGS	REACTIVATIONS AND TRANSFERS	TOTAL <u>CASES</u>	TOTAL TERMIN- <u>ATHONS</u>	CLEARANCE BATE	CASES PENDING <u>DECEMBER 31</u>	CASES PENDING BEYOND TIME <u>GUIDELINES</u>
ADAMS	I	0	0	l i	0		1	0
ALLEN	3	7	0	10	5	71.4%	5	0
ASHLAND	2	2	0	4	2	100.0%	2	0
ASHTABULA	3	5	Ð	8	5	100.0%	3	0
ATHENS	2	0	0	2	2		0	0
AUGLAIZE	4	1	0	5	5	500.0%	0	0
BELMONT	2	4	0	6	2	50.0%	4	0
BROWN	0	t	0		0	0.0%		0
BUTLER	6	3	0	9	4	133.3%	5	0
CARROLL	0	0	0 (Marine Sanata and Anna and Anna and Anna	0	0	-	0	0
CHAMPAIGN	0	0	0	0	0		0	0
CLARK	3 	4 2014/10/10/10/10/10/10/10/10/10/10/10/10/10/	0 		3 An airte an an Antonina an Antonina	75.0%	4	0
CLERMONT	8	6	0	14	.	83.3%	9	0
CLINTON	2 2	0 	0 1999 - 1999 - 1999 - 1999 - 1999 - 1999 - 1999 - 1999 - 1999 - 1999 - 1999 - 1999 - 1999 - 1999 - 1999 - 1999	2	••••••••••••••••••••••••••••••••••••••	÷	I	la suffatione de la constance d
COLUMBIANA	4	I		6	5	250.0%	I	0
COSHOCTON	 	1 28282888 (1495) - 44	0 • • • • • • • • • • • • • • • • • • •	2 	0	0.0%	2	0
CRAWFORD	2	3	0	5	2	66.7%	3	0
CUYAHOGA	165	126	13 Alexande Seleccentral de	304	149 Harrison Managas	107.2%	155 Sector Sector Sector	62 CECHTARASIANA
DARKE	0	2	0	2	0	0.0%	2	0
DEFIANCE	1 8-24-24-24-24-24-24-24-24-24-24-24-24-24-	0 2010-2010-2010-2010-2010-2010-2010-201	0 1993 - See See See See See See See See See S	 	l Lashtashtas triasian	– Sentelo contrato personale da	0 A Statester Sectors	0
DELAWARE	1	3	0	4	I	33.3%	3	0
ERIE	7 Second		0	18 **********	5 6488.000000000000	45.S%	13 Where we have the second se	1 2022-2010-000
PAIRFIELD	1	0	0				0	0
FAYETTE	5 80	0	0 2005-2015-2015-2015-2015-2015-2015-2015-	5 2010-00-00-00-00-00-00-00-00-00-00-00-00-	3 6999-996-926-986-9	-	2 2000/00/00/00/00	0 Vieko Secovero
FULTON	77 0	49 0	9	135	51	87.9%	84	
GALLIA	0	0	0	0 6	0 1995-1995-1995		Ú Seren gyraide	0 Secondaria
GEAUGA	2		0	0 3	0 3	300.0%	0 0	0
GREENE	10	6	i i	, in	6	85,7%	11	0 1
GUERNSEY	0	0	0	0 0	0 0	-	0 0	0
HAMILTON	83	59	4	146	72	114,3%	74	Ň
HANCOCK		2 2	0		0 0	0.0%	3 area ann an Airtean a 19 an Airtean Ai	6 •
HARDIN	0	0	<u>o</u>	Ō	0		Ő	Ö
HARRISON		0	0 0	n an the south so the I	0 0	e de la constantia de la constantia. -	enale 2000-058-059 1	6 0
HENRY	1	0	0		0		-	0
HIGHLAND	i series and the series of the	0	0 0		0 0	n an de ser foar gestaar de servier de servi F	n nana ana ang ang ang ang ang ang ang a	0
HOCKING	0	0	0	0	0		0	0
HOLMES	0	2	1	3	2	66.7%	en onte de porte et anno basen 1	0
HURON	3	4	0		2	50.0%	5	0
JACKSON	Ð	0	0	0 0	0		0 0 0 0 0 0 0 0 0 0 0 0 0 0 0 0 0 0 0	0
JEFFERSON	6	4	2	12	6	100.0%	6	ľ
KNOX	0	0	0	0	0	· · · · · · · · · · · · · · · · · · ·	0	0
LAKE	14	14	0	28	-16	114.3%	12	0
LAWRENCE	7	Į	0	8	7	700.0%	l	0
LICKING	4	4	0	8	3	75.0%	5	0
LOGAN		0	0	1	1	· · · · · · · · ·	0	0
LORAIN	0	0	0	0	0		0	3

COURTS OF COMMON PLEAS - GENERAL DIVISION PRODUCT LIABILITY OVERALL CASELOADS (continued) 2000

COUNTY	CASES PENDING JANUARY I	NEW FILINGS	REACTIVATIONS AND <u>TRANSFERS</u>	TOTAL <u>CASES</u>	TOTAL TERMIN- ATIONS	CLEARANCE BATE	CASES PENDING <u>DECEMBER 31</u>	CASES PEND BEYOND TH GUIDFLINE
LUCAS	39	43		86	45	95.7%	<u>DECEMBER 31</u> 41	2
MADISON	ere estructure da entre ellerente 0	0 0	n in the second sec I	0000000 000000000000000000000000000000	0 0		۲ <u>۲</u> ۲۰۰۰ ۱	
MAHONING	28			34), š	250.0%	1 19	
MARION	energie er en en en en er	v- enatoria de serator Persoa. O	ана на стала се	eren en e	2003-9-9-9 -9 -9-9-9- 1	430.070	19 0	۹ ()
MEDINA	8	4	, is the second s	13	8	160.0%	Ś	0
MEIGS	0 0	0 0	0 0	0 0	0 0		2022/2022/2022/2022 ()	0
MERCER	1	0	, 0	Sector internet	Ő			0 0
MIAMI	2	······	2	11 11	X22	33.3%	8	9
MONROE	0	0	0	0	0 0		0	seensimuseesee
MONTGOMERY	and a second structure and second structure structures and second structures and second structures and second s	21	2001 - Contractor - C	51 second	29 29	131.8%	22	0 2
MORGAN	0		0		- Î	100.0%	 0	, 0
MORROW	2		та метерика соция со. О	tris satis conversió 2	2019-20-20-20-20-20-20-20-20-20-20-20-20-20-		nata ng sang sa	· · · · · · · · · · · · · · · · · · ·
MUSKINGUM		2	0		2	100.0%	i	0 0
NOBLE	0	0 0	n na serie de la construcción de la O	0 0	0 0			0
OTTAWA	4		Ō	Š.	4	400.0%	v 1	0
PAULDING	1 - 1 - 1 - 1 - 1 - 1 - 1 - 1 - 1 - 1 -	1914-01999-01981-9499-01999-9499 	0 0	2	0 0	0.0%	2	9.000 C
PERRY		0	0	se in	i de la combre de la		0	ů.
PICKAWAY	literature de la construction de la L	0 0	0 0	999999999 9 9999	inere de la construcción de la const I		0	9.000 (Constant) 0
PIKE	0	0	0	0	0		Ő	Ű.
PORTAGE	10	5 sector - 1995 - 1995 - 1995 - 1995 - 1995 - 1995 - 1995 - 1995 - 1995 - 1995 - 1995 - 1995 - 1995 - 1995 - 1 5	ene en el presentación de la consecutiva en la consecutiva en la consecutiva en la consecutiva en la consecutiv O	vətətərə 15	6 terrestation de la constantina de la Internación de la constantina de la cons	120.0%	9	· ************************************
PREBLE	2	0	0	2			Ó	,
PUTNAM	0	0 0	0 0	анатадатана 0	0 0		0 0	99998889999 0
RICHLAND	0	4	0	4	i se	25.0%		0
ROSS	2	3	, waa ka k	анаанандорганун 5	5866,5866,5966,6866,6866,6866 3	100.0%	2	- ************************************
SANDUSKY	0	0	0	0	0		- 0	Ŏ
SCIOTO	5 s	2	ti seren da seren de seren de O	- 1949-1949-1949-1949 7	5 sectors and the sectors of the sec	250,0%	29-09-09-09-09-09-09-09-09-09-09-09-09-09	·*************************************
SENECA	1	3	0			33.3%		0
SHELBY	,	0 0	0 0	1.6997.0000000000000000000000000000000000	ennenne er efersen I	a da	0	99-10-0-0-0-0-0-0-0-0-0-0-0-0-0-0-0-0-0-
STARK	\mathbf{r}	17		27	9	95.0%	š	0
SUMMIT	27	18	3	48		161.9%	14	2
RUMBULL	10	5	2	17	5	71.4%	12	Ĵ
USCARAWAS	2		I source of a confirmer of a confirmer	4	2 2	100.0%	2	299-229220299 1
JNION	0	I	0	1	0	0.0%		i 0
AN WERT	I	lease entrente de general	0	2 viene se	2 2 company and a substantial and a sub	200.0%	0 0	3 ::::::::::::::::::::::::::::::::::::
UNTON	0	0	0	0	Ō		ő	0
VARREN	6	0	станости и конструкции и состание состание состание состание состание состание состание состание состание сост О	6 6			2 Barthand Carlon (1999)	2000-000 I
VASHINGTON	1		0	4	e i e	33,3%	ં રં	0
VAYNE	4	2	0 0	6 6	4	200.0%	2	89999999999999999999999999999999999999
VILLIAMS	3	4	0		, i	100.0%	į	Ő
VOOD	5	6	0 0	ener energia energia en 11	6	100.0%	5	0 0
YANDOT	0		0	i i	0	0.0%		Ő
TATEWIDE	639	485	52	1,176	581	108.2%	595	99

COURTS OF COMMON PLEAS - GENERAL DIVISION PRODUCT LIABILITY TERMINATIONS 2000

COUNTY	JURY TRIAL	COURT <u>TRIAL</u>	SETTLED OR DISMISSED <u>PRE TRIAL</u>	DIS <u>MISSAL</u>	FOR WANT OF PROS- <u>ECUTION</u>	MAGI- STRATE	DIVERSION OR ARBI- TRATION	DE- FAULT	UNAVAH. ABILITY <u>OF PARTY</u>	TRANS- FERRED <u>OUT</u>	PRIVATE JUDGE REFERRAL	BANKRUPTCY STAY/INTER- LOCUTORY <u>APPEAL</u>	OTHER TERMIN- <u>ATIONS</u>	TOTAL TERMIN- <u>ATIONS</u>
ADAMS	0	0	0	0	0	0	0	0	0	0	0	0	0	0
ALLEN	0	0	3	1	0	0	0	0	0	l	0	0	0	- 5
ASHLAND	1	0		0	0	0	0	0	0	0	0	0	0	2
ASHTABULA	0	0	1	2	0	0	0	0	0	0	0	0	2	5
ATHENS	0	0	0	0	0	0	0	0	0	2	0	0	0	2
AUGLAIZE	0	0	2	l renistantes e d	0 	0	0	0	0	1	0	0	1	5
BELMONT	0	0	0		0	0	0	0	0	0	0	0	l 🦾	2
BROWN	0 See See See Se	0 44466666666666	0 	0 ::::::::::::::::::::::::::::::::::::	0 1995 - 1995 - 1995 - 1995 - 1995 - 1995 - 1995 - 1995 - 1995 - 1995 - 1995 - 1995 - 1995 - 1995 - 1995 - 1995 -	0 000000000000000000000000000000000000	0 	0 (1946)	0 Andrentsettelterens atte	0 	0 	0 Secondarde eté deteterad	0 Saasaa dagada	0
BUTLER		0	1	2	0	0	0	0	0	0	0	0	0	4
CARROLL	0	0	0	0	0 2012-04-04-05-0	0 2822-282	0 (***********	0 4454-4664	0 1919/2019/2019	0 2012/2012	0 1920-1920	0 2000-2000-2000-2000-2000-2000-2000-20	0 8000 - 2000	0
CHAMPAIGN CLARK	0	0	0	0	0	0	0	0	0	0	0	0	0	0
CLARK	0	0 0	2	। अ	0 0	0 68-8-8-	0	0 2000 - 200	0	0 6	0 A	0 2000-00-00-00-00-00-00-00-00-00-00-00-00	0	3
CLINTON	0 0	0 0	1	م د یک	0 0	0 0	0 0	0 0	0 0	0 0	0 0	0 0	0 0	
COLUMBIANA	ř	Ő	, 0	0	$\tilde{2}$	0	ů.		0	Š.	Ő	0	v 1	5
COSHOCTON	0	0	90000000000000000000000000000000000000	0 0	0 0	0 0	0;43%(0,424) 0	0 1	90-0208084 0	0 0	0 0	0 0	0 0	- 84645-002(445 0
CRAWFORD	0	0	2	0	Ō	0	0	0	0	Ő	0	Ŏ	ŏ	2
CUYAHOGA	6	0	0	98	0	0	,	0	0 0	36	0 0	, met et freede state state of the 0	2	149
DARKE	0	0	0	0	0	0	0	0	0	0	0	0	0	0
DEFIANCE	0	0	ł	0	0	0	Ð	0	0	0	0	0	Ð	1
DELAWARE	0	0	1	0	0	0	0	0	0	0	0	0	0	
ERIE	0	0	4	1	0	0	0	0	0	0	0	0	0	5
FAIRFIELD	0	0	1	0	0	0	0	0	0	0	0	0	0	l I
FAYETTE	0	0 1411 (1411) (1411)	0 11. estero estar facto de constante	Û	0	0	0 • • • • • • • • • • • • • • • • • • •	0 	0	0	0	0	3	3
FRANKLIN	, <u> </u>	0	15	16		્યુર્વ	0	0	0	9	0	1	5	51
FULTON	0	0	0 	0 2004-2005	0 4949-9449	0 ***********	0 	0 Naveta ana a	0 12	0 Alex 1 (1997) - Alex	0 2424-84-84-82	0 	0 «-/	0
GALLIA	-0 	0	0	0	0	0	0	<u> </u>	0	0	0	0	0	0
GEAUGA GREENE	0 0	0	3	0 2446/2446	0 	0 4994-644-64	0 2010-01-01-01-01-01-01-01-01-01-01-01-01-	0 2002/2004	0 Stationalis	0 1995-1995	0 Selectro de Carlos	0 (1995):2005	() 1930-1939	3 Minutainius
GUERNSEY	0 0	0 0	2 0	0 0	0 0	0 0	1 0	0	0		0	0	P	6
HAMILTON	Ý	İ	39	Č.	Ý	. í	2	0	0 0	0 2	0 0	0	0	0
HANCOCK	0	0 0	0	0 0	0 0	تحقيقة: 0	0	60960066 0	0 0	2 ()	ويې 0	• 0	1 <i>1</i> 0	72 0
HARDIN	0	0	ů.	0	o o	ő		Ő	ő	ŏ	ő	ů l	ó	Š A
HARRISON	0 0	0 0	0 0	0 0	0 0	0 0	стерина сталаана ()	онус у сся 0	анаан алаан барагта. О	0 0	0 0	0 0	0 0	0 0
HENRY	0	0	0	0	0	0	0	0	0	Ő	0	0	0	, 0
HIGHLAND	0	0	0	0	0 0	0	0	0 0	0 0	сна да бала са	0 0	in statistical de la constatistica de la constatistica de la constatistica de la constatistica de la constatis El constatistica de la constatis	оналарына ()	0 0
HOCKING	0	0	0	0	0	0	0	0	0	0	0	0	0	0
HOLMES	0	0]	l	0	0	0	0	0	0	0	0	0	2
HURON	0	0	2	0	0	0	0	0	0	0	0	0	0	2
JACKSON	0	0	0	0	0	0	0	0	0	0	0	0	0	0
JEFFERSON	0	0	3	1	0	0	0	0	0	1	0		D	6
KNOX	0	0	0	0	0	0	0	0	0	0	0	0	0	0
LAKE	.0	0	6	6	0	0	0	0	0		0	2	1	16
LAWRENCE	0 2000	0 1995-1995-1995	4 	2 8786000-47	U Maria Marana M	Ú Santonnos sasa	0 Naska fertiketek tala	0 Anti-Anti-Anti-	0 with very line	0 	0 (1945) - (1946) - (1946)	0] 2000 - 2000 - 2000 - 2000 - 2000 - 2000 - 2000 - 2000 - 2000 - 2000 - 2000 - 2000 - 2000 - 2000 - 2000 - 2000	7
LICKING	0	0	3	0	0	0	0	0	0	0	0	0	0	3
LOGAN	0	0 2000-000	0 	 	0 Malanas perte est	0 Sets (angles s	0 	0 2012-00-117	0 1944 - 1945 - 1945 - 1945 - 1945 - 1945 - 1945 - 1945 - 1945 - 1945 - 1945 - 1945 - 1945 - 1945 - 1945 - 1945 -	0 Na atang patang	0 A A A A A A A A A A A A A A A A A A A	0 1.2.555,555,555,555,555,555,555	0 Socialization	1 (Aligentaner
LORAIN	0	0	0	0	0	0	0	0	0	0	0	0	0	0

COURTS OF COMMON PLEAS ~ GENERAL DIVISION PRODUCT LIABILITY TERMINATIONS (continued) 2000

COUNTY	JURY TRIAL	COURT IRIAL	SETTLED OR DISMISSED <u>PRE TRIAL</u>	DIS- MISSAL	FOR WANT OF PROS- <u>ECUTION</u>	MAGI- <u>SIRATE</u>	DIVERSION OR ARBI <u>TRATION</u>	DE- <u>FAULT</u>	UNAVAIL ABILITY <u>OF PARTY</u>	IRANS- FERRED <u>OUT</u>	PRIVATE JUDGE <u>REFERRAL</u>	BANKRUPTCY STAY / INTER- LOCUTORY <u>APPEAL</u>	OTHER TERMIN- <u>ATIONS</u>	TOTAI. TERMIN- <u>ATIONS</u>
LUCAS	0	0	21	8	0	0	0	0	0	3	0	2	u i	45
MADISON	0	0	0	0	0	0	0	0	0	0	0	0	Ð	0
MAHONING	2	0	5	2	0	0	0	0	0	4	0	2	0	15
MARION	0	0	1	Û	0	0	0	0	0	0	0	0	0	1
MEDINA	0	0	6	I	0	0	0	0	0	0	0	1	0	8
MEIGS	0	0	0	0	0	0	0	0	0	0	0	0	0	0
MERCER	0	0	0	0	0	0	0	0	0	0	0	0	0	0
ΜΙΛΜΙ	0	0	0	0	0	0	0	0	0	3	0	0	0	3
MONROE	0	0	0	0	0	0	0	0	0	0	0	0	0	0
MONTGOMERY	0	0	20	3	2	0	1	1	0	2	0	0	0	29
MORGAN	0	0	0	0	0	0	0	0	0	1	0	0	0	F
MORROW	0	0	. 	0 -1-1-1-1-1-1-1-1-1-1-1-1-1-1-1-1-1-1-1	0	0	0	0	0	0	0	0 • • • • • • • • • • • • • • • • • •	0	
MUSKINGUM	0	0	1	I	0	0	0	0	0	0	0	0	0	2
NOBLE	0	0 	0	0	e Anter alternations	0	0	0	0	0	0	0 A second a fact in a state of march	0	0
OTTAWA	0	0	0	3	0	0	0	0	0	0	0	0		4
PAULDING	0 Anti-Anti-Anti-Anti-Anti-Anti-Anti-Anti-	0 	0 Antoretheoretheoretheoretheoretheoretheoretheoretheoretheoretheoretheoretheoretheoretheoretheoretheoretheoretheoret	0 Nitribused National	0 1999 - 1999 - 1999 - 1999	0	0 859885555555	0	0 • • • • • • • • • • • • • • • •	0 	0 Neta Alexandra de Caracitado	0 	0 Selector teles	0
PERRY		0	0	0	0	0	0	0	0	0	0	0	0	
PICKAWAY	0 2011/10/10/10	0 	0 Standak/ostinenakina ar] 10-2000/302184	0 Alexandriae des	0 Maximeters	0 Sometice coulde	0 Sistematic	0 Untetworkformer	0 	0 1444 (1445)	0 	0 An ann an Anna Anna Anna Anna Anna Anna	ł Na star stara
PIKE	0	0	0	0	0	0	0	0	0	0	0	0	0	•
PORTAGE] 2404-040-04	0	2 2010/06/06/06/06/06/06	0 2005-00-00-00	0 000000000000000000000000000000000000	0 Antresenter et el	0 	 	0 54,44,5 (14) ex. (14)	1 #155533895895	l National Statements	0 Sistemation to access	0 1.555555555555555555555555555555555555	6 •••••••••••••••
PREBLE	0	0	0	1	0	0	0	0	0		0	0	0	2
PUTNAM	0 2000-000	0 	0 ***********	0 VARANGARAN	0 Alamananana	0 1994-1000-1995	0 	0 (2015/6668	0 2005/2002/2003	0 	0 ••••••••••••••••••	0 2014/2014/2014	0 **********	0
RICHLAND	0	0	i i	0	0	0	0	0	0	0	0	0	0	
ROSS	0 2000 (2000)	1	 	0 2012-00	0 1945 (1945)	0 (1996)	0 ********	1 94044224<	0 2003/2003/2003	0 Aldaedee alaa	0 2014-03-03-03-03	0 Actore Colligerati	0 	3 (1994): Alberta
SANDUSKY	0	0	0	0	0	0	0	0	0	0	0	0	0	0
SCIOTO Semieica	0 	0	2	2 ******	0	0 	0	0	0 2006-2006	0	0	0 2005	ן איג <i>רופוני</i>	5 References
SENECA SHELBY	0 0	0 0	0	n (0	0	0	0	0	0	0	0		
SHELBY STARK	0	0 0	0	0 	I Sector	0	0 6	0 ****	0 1999-1999	0 	0 6	0 •	0	
SUMMIT	2 2	U 0	9 9	્રા ગ	0 0	0	2	0 2	<u>م</u>	3	0	2	0	19 34
RUMBULL	0	U I	4	у 0	0	0 0	0 0	2 0	0	6	0	0 0	6 0	Search Service and Color
TUSCARAWAS	0 0	بر المحدي 0		0 0	0 0	0 0	9444 0	<u>. ч</u>	0 0	0 1	V 0	9 0	0	5 2
JNION	0	0	0	0	0	0	0	0	ő.	, 0	0 0	0	0	
AN WERT	о О	0 0	0	्र १	9 1	есено ()	0 0	0 0	0 0	0 0	υ 0	0 0	2889888 1	2 2
/INTON	Ő	0	0	0	0	ů 0	ů.	0	ů 0	U 0	ů 0	0	0	, in the second
VARREN	0	0	8999999999999 3	88826835 0	0 0	84866868 0	0 0	0 0	0 0	0 0	9499999999999999999 0	0 0	2000 - 2000 - 2000 1	
VASHINGTON	0	Ŏ	0	×.	Ő	Ì	Ó	0	0	0	o o	0	0	
VAYNE	оражана) 0	0	2 2	ескелес 0	0 0	986969465 0	0 0	99999 0	895 9 5555 0	eren de la composition U	0 0	80499999999999 0	2	4 Alexandre
VILLIAMS	,	Ő	2	Š	ů.	0	ŏ	0	ŏ	ů	Ő	ő	ô	4
VOOD	0 0	0 0	**************************************		4,449,449,449,449,44 0	1998-9995- 0	9999999999999999999999999999999999999 0	0 0	0 0	2 2 2	0 0	0 0	2 2	6 (6)(6)
VYANDOT	0	ŏ	0	0	ů.	Ő	Ő	0	Ŭ.	0	0	, 0	Ô	Û.
TATEWIDE	19	3	191	180	9	2	13	7	1	81	I	14	60	581

COURTS OF COMMON PLEAS - GENERAL DIVISION OTHER TORT OVERALL CASELOADS 2000

	CASES PENDING	NEW	REACTIVATIONS AND	ТОТАІ,	TOTAL TERMIN-	CLEARANCE	CASES PENDING	CASES PENDING BEYOND TIME
<u>COUNIY</u>	JANUARY I	FILINGS	TRANSFERS	<u>CASES</u>	ATIONS	RATE	DECEMBER 31	GUIDELINES
ADAMS	-26	36	0	-62	32	88.9%	30	j.
ALLEN	216	205	10	431	184	85.6%	247	7
ASHLAND	72	67	0	139	92	137.3%	47	0
ASHTABULA	218	170	27	415	213	108.1%	202	7
ATHENS	49	39	2	90	44	107,3%	46	1
AUGLAIZE	36	54	7	97	52	85.2%	45	0
BELMONT	138	90	6	234	91	94,8%	143	6
BROWN	101	41	0	142	50	122.0%	92	33
BUTLER	585	601	30	1,216	538	85.3%	678	34
CARROLL	11	19	1	31	16	80.0%	15	0
CHAMPAIGN	40	30	5	75	40	114.3%	35	4
CLARK	376	221	13	610	249	106.4%	361	43
CLERMONT	321	243	11	\$75	258	101.6%	317	32
CLINTON	38	48	2	88	40	80.0%	48	3
COLUMBIANA	177	126	8	311	142	106.0%	169	3
COSHOCTON	31	37 	5 month of the state of		32	76.2%	41	1
CRAWFORD	62	40	3	105	44	102.3%	61	2
CUYAHOGA	5,253	6,381	551	12,185	7,293	105.2%	4,892	100
DARKE	48	44	3	95	50	106,4%	45	0
DEFIANCE	70	59	0 	129	66	111.9%	63	6
DELAWARE	102	106	1	215	119	105.3%	96	3
ERIE	192	171	3 1965 - 1966 - 1967 - 1967 - 1967 - 1967 - 1967 - 1967 - 1967 - 1967 - 1967 - 1967 - 1967 - 1967 - 1967 - 1967 -	366	136	78.2%	230	27
FAIRFIELD	131	140	4	275	128	88.9%	147	5
FAYETTE	44 6240-040-040-040-040-040-040-040-040-040-	20	0 	64 2010-00-00-00-00-00-00-00-00-00-00-00-00-	35 	175,0%	29	8 ***********
FRANKLIN	2,340	2,435	176	4,951	2,758	105.6%	2,193	29
FULTON	48	40 administrative instant	2 	90 	36 Maiorean an Anna an Ann	85.7%	54 (513-0-325-2-540)	0 Reference the American Science
GALLIA	30	34	0	64	26	76.5%	38	0
GEAUGA	180	185	5 24 - 24 - 25 - 25 - 25 - 25 - 25 - 25 -	370 Washashidaashin w	199 1025-54455555-55555	104.7%	171 merutus armanetari	1 Adapticae a distance
GREENE	195	170	11	376	191	105.5%	185	
GUERNSEY	19	42 6000-0-0-0-0-0-0-0-0-0-0-0-0-0-0-0-0-0-	2 	63 Maantaalaa	25	56.8%	38 National Contents	0 40.443.653.44.443
HAMILTON	1,735	1,804	115	3,654	1,927	100.4%	1,727	80
HANCOCK	109	86	11 נוגבויטינטיניטינעליאינטעליאיולי	206	99 אאראניגני-אייני-אייני	102.1%	107 Social contractors	5 5/10/10/10/10/10/10/10/10/10/10/10/10/10/
HARDIN	11	20	0	31	13	65.0%	18	0
HARRISON	7	12	 	20	8 848-88-86-820-86-86	61.5%	12 Maria Maria	0 500005-202625025
HENRY	63	22	0	85	21	95,5%	64	0
HIGHLAND	6	0	0	6 888-888-88	3 2010-00-00-00-00-00-00-00-00-00-00-00-00-	-	3 attentini (1994)	
HOCKING HOLMES	2]	17	0	38	24	141.2%	14	0
HURON	15 00	24	1 1000-000-000-000-000-000-000-000-000-0	40	22	88.0%	18	0 2010-00
JACKSON	80	89	6	175	98	103.2%	77	0
server we wanted when the server of the	39 110	19 113	0	58	29 200	152.6%	29	1
JEFFERSON KNOX	112	113	8	233	108	89.3%	125	
LAKE	66 419	31 530	Û De	97 002	49 284	158.1%	48	
LAKE	428	530	25	983	583	105.0%	400	2
and when the second second second	77 139	103	6 4	186	77	70.6% e7.0%	109	6
LICKING	128	152	13	293	145	87.9%	148	, i i i i i i i i i i i i i i i i i i i
LOGAN	39 525	42 606	 	82	41 Selected 22 (1996)	95.3%	41 Vecetaciae de La Caracteria	0
LORAIN	-536	505	19	1,060	546	104.2%	514	17

COURTS OF COMMON PLEAS - GENERAL DIVISION OTHER TORT OVERALL CASELOADS (continued)

COUNTY	CASES PENDING JANUARY I	NEW EN DVGS	REACTIVATIONS AND TRANSFERS	TOTAL	TOTAL TERMIN- APIONS	CLEARANCE BATE	CASES PENDENG DECEMBER 31	CASES PENDIN BEYOND TIM
and a state of the second s		FILINGS		CASES	ATIONS	<u>RATE</u>	r Alexen Classical Alexen and	GUIDELINES
LUCAS	1,545	1,253	91	2,889	1,473	109.6%	1,416	23
MADISON	26	29	2	57 	21	67.7%	36	0
MAHONING	1,080	790	106	1,976	928	103.6%	1,048	80
MARION	106	90	8 	204	83	84.7%	121	11 ******
MEDINA MEIGS	234	249	8	491	245	95.3%	246	0
n an	21	18	3	42	25	119.0%	17 	0
MERCER	19-	25	0	44	24	96.0%	20	0
MIAMI	106	90	15	211	108	102.9%	103 12	0
MONTGOMER Y	4 1,384	12 1,654	0 138	2 176	1 777	0.0% 99.2%	16 1,399	40
ORGAN	asanadar karanan s	จะสารมากกระโดงการมากก	a an	3,176 12	1,777 7	99.276 116.7%	ورد.) 5	Providencia (Cardinanci es
AORCIAN	6 79	5 30	1	14 110	34			0 33
NUSKINGUM	, , , , , , , , , , , , , , , , , , ,		1 D	and bearing the test	24 99	109.7%	alaan ahaanan ahaalaan	884886886888
NOBLE	2	102	0 0	198 7	0	97,1% 0.0%	99 7	0
NOBLE NTTAWA	108	ر 80	والمروحية والمحرور والمحاورة والمروح والمحاورة	188	84	105.0%	, 104	Sala Alexandra Alexandra
AULDING	1 U0 22	00 12	0	35	20	103.0%	10 9 15	<u>نام المحمد ا</u>
ERRY	15	12	Ś	33 38	20 25	108.7%	13	anna an Airtean
ICKAWAY	43	19 54	0	90 97	50	92,6%	49 47	0
IKE	43 60		1	97 98	30 47	92.0% 123.7%	51	a data data bernetaka
ORTAGE	306	246	0	552	260	123.7%	292	6 22
REBLE	28	240 17	2	,02 47	210	142.1%	292	0
UTNAM	16	16	6	32	47 17	192.1%	15	·*************************************
ICHLAND	264	223	24	511	275	111.3%	236	12
OSS	112	88	Selector d' Marcola de la compañía L	201	85	95.5%	116	14
ANDUSKY	81	103	ļ	185	85 88	93.37% 84.6%	97	т, \$
CIOTO	142	119	0 0	261	133 (1997) 133	111,8%	128	6 6
ENECA	42	68	ý	119	 n	92.2%	48	0
HELBY	33	28		62	42	144.8%	20	0
TARK	470	701	90	1,261	-7. 878	111.0%	383	i i
UMMIT	t,124	1,303	173	2,600	1,530	103.7%	1,070	15
RUMBULL	698	628	31	1.357	646	98.0%	711	36
USCARAWAS	103	109	8	220	124	106.0%	96	0
NION	17	19	0	36	24	126.3%	12	0
AN WERT	25	21		49	29	120.8%	20	0 0
INTON	19		- 	34	16	106.7%	18	0
ARREN	218	243	6	467	231	92.8%	236	6 6
ASHINGTON	68	63	0	131	62	98.4%	69	Ő
AYNE	119	120	larren sakat lari 17 kar eta sekarde. <mark>5</mark>	244	120	96.0%	124	2
TILLIAMS	29	34	ī	64	31	88.6%	33	Ō
/00D	152	164)4	330	174 see	97.8%	156	, stanovski se odse 1
YANDOT	26	15	5	46	23	115.0%	23	<u>i</u>
TATEWIDE	23,669	24,358	1,855	49,882	26,908	102.7%	22,974	795

COURTS OF COMMON PLEAS - GENERAL DIVISION OTHER TORT TERMINATIONS 2000

COUNTY	JURY TRIAL	COURT TRIAL	SETTLED OR DISMISSED <u>PRE TRIAL</u>	DIS- <u>MISSAL</u>	FOR WANT OF PROS- <u>ECUTION</u>	MAGI- <u>STRATE</u>	DIVERSION OR ARBI- <u>TRATION</u>	DE- <u>FAULT</u>	UNAVAIL- ABU.ITY <u>OF PARTY</u>	TRANS- FERRED <u>OUT</u>	PRIVATE JUDGE <u>REFERRAL</u>	BANKRUPTCY STAY / INTER- LOCUTORY <u>APPEAL</u>	OTHER TERMIN- <u>ATIONS</u>	TOFAL TERMIN <u>ATHONS</u>
ADAMS	0	0	2	26	0	0	0	L .	0	2	0	0	1	32
ALLEN	8	12	110	24	2	0	0	11	<u>0</u>	4	0	7	6	184
ASHLAND	5	0	69	12	0	0	0	2	0	0	0	1	3	92
ASHTABULA	9]	92	67	1	0	0	5	0	22	0	3	13	213
ATHENS	2	ļ	22	14	0	0	0	0	0	0	0	0	5	44
AUGLAIZE	2	0	33	4	1	0	0	1	0	5	0	2	4	52
BELMONT	4	2	44	26	0	0	0	4	0	9	0	D	2	91
BROWN	0	0	16	24	5 11.11.11.11.11.11.11.11.11.11.11.11.11.	0	ا دىرىكە ئەكتەر بەتتە	2	0	0	0	0	2	50
BUTLER	17	0	280	123	15	0	25	27	0	20	0	5	26	538
CARROLL	0	0	16	0	0	0	0	0	0	0	0	0	0	16
CHAMPAIGN		0	21	0	0	0	15		0	0	0	1		40
CLARK	12	5	136	55	9 2000-000-020-020-020-020-020-020-020-02	0	0 mente destructions me	10	0	4 555555555	0) Securitaria (Securitaria)	17	249
CLERMONT	8	4	47	151	0	0	24	7	0	13	0	2	2	258
CLINTON	1 	0	28	3 Vata Martina a M	 	0	0	0	0 	0 Alexanda alexan	0	3	4	40
COLUMBIANA	4	0	70	30	12	0	3 (B)	5	0	4	0		13	142
COSHOCTON	0	0	ll Antore and a second	15) 	0	0		2	1	0 	0 	l Constrative	32 :
CRAWFORD	4	0	25		2	0			0	2	0	4	4	44
CUYAHOGA	201	26	50	4,839	0	8	579	450	0	814	0	69	257	7,293
DARKE	4	0	35	4	2	0	0	2	0	1	0	0	2	50
DEFIANCE	2 	1	39	15	1	0	0	4	0	1	0	0 	3 Hourta Nation	66
DELAWARE		4	76	10	0	0	2	5	0	7	0	8	ःः	119
ERIE	<u>6</u>	0	83	24	0	ا مەربىيە ئەربەر مەرب	<mark>ا</mark> مەربە مەربەيدىن	4	0 	8	0	 	8	136
FAIRFIELD	3	I	66	27	4	0	0	7	0	9	0		10	128
FAYETTE	1	0	4	19] National States and States	0 	0 New Jacobson (New York, New Yor	0	0 1. 1.444 - 1.444 - 1.444 - 1.444	0	0 1	2 http://www.com/com/com/com/com/com/com/com/com/com/	8 	35
FRANKLIN	43	6	904	1,101	94	44	36	136	0	157	0	42	195	2,758
FULTON	0	0 2422) Sector Contractor (1997)	26	4	2 1927-2017-2017	0	0 Harte Alstanater	3 :	0 איז איז אינטאלינטאיי אינט	l Constantion	0 - 1200 - 220 - 220 - 220 - 220 - 220 - 220 - 220 - 220 - 220 - 220 - 220 - 220 - 220 - 220 - 220 - 220 - 220 - 2	() Decision construction	0 	36 aatas estas tertaria
GALLIA	2	0	17	1	0	0	0	0	0	0	0	0	0	26
GEAUGA	3 400/1404/1006/1006	2 :=:::::::::::::::::::::::::::::::::::	128	19 Ministerio	8 	0	4 2011 - 100 - 100 - 100 - 100 - 100 - 100 - 100 - 100 - 100 - 100 - 100 - 100 - 100 - 100 - 100 - 100 - 100 - 100	13	0 Mariana ang ang ang ang ang ang ang ang ang	2	0 1940-1940 - 1940 - 1940 - 1940 - 1940 - 1940 - 1940 - 1940 - 1940 - 1940 - 1940 - 1940 - 1940 - 1940 - 1940 - 1	8 An antara Atan Maria	12	199
GREENE	2	0	36	94	0		24		0	13	0	4	10	191
GUERNSEY	0 	0 	12 	8	0 Anterestante	0 	0 • Antonia Antonia Antonia	0 • • • • • • • • • • •	0 • • • • • • • • • • • • • • • • • • •	1 	0 	l Secondaria	3 Valitariaria	25 Assessment (1965)
HAMILTON	40	14	1,156	287	156	28	103	28	0	72	0	16	27	1,927
HANCOCK	2 Szakás Andras Szak	0 .945-3256-134-134-134-134-134-134-134-134-134-134	64 	16 Maria da Internación	3 Shiwata shieta	0 Sectors and the test of the	 • • • • • • • • • • • • • •	3 1000-0100-0	0 National and a state	7 Statistication	0 2005-00-00-00-00-00-00-00-00-00-00-00-00-	0 New Jacob (1997)	3 Stariationalised	99 Standardstand
HARDIN	્યા	0	4	4		0	0		0	- I	0	0		13
HARRISON	0	0 00000000000000000000000000000000000	3 Navio 4 16 4 16 4 16 4 16 4 16 4 16 4 16 4 1	1 Sessesses	3 2000-00-00-00-00-00-00-00-00-00-00-00-00	0 Net 4 March 1990	0 • • • • • • • • • • • • • • • • •	1 1965-1910-19	0 מינגעלי אינגעליי	0 Secondaria da secondaria	0 1444-0-114-114-14-44	0 Sector Sectors	0 Adamada dan	8 2019-2019-2019
HENRY	2	3	13	2	0	0	0	0	0	1	0	0	0	21
HIGHLAND] 2002-2002-2002	0 Contractor	 	1 2015-00-00-00-00-00-00-00-00-00-00-00-00-00	0 (******************	0 Stoches School	0 1899 - San	0 Additional and the	0 Materia a testi	0 Veterretione	0 4444/14/14/14	0 1915 - 2016 - 2016 - 2016 - 2016 - 2016 - 2016 - 2016 - 2016 - 2016 - 2016 - 2016 - 2016 - 2016 - 2016 - 2016	0 NA NANA 12 ANK	3 2000-00-00-00-00-00-00-00-00-00-00-00-00
HOCKING	1	1	12	1	0	0	0		0	0	0	0	2	24
HOLMES	0 	0 1403-1403-1	14 Contraction of the second second	4 (0 	0 Maritela anas	0 	0 Nasio-Anto-Net-1	0 Here to the trade cur	 	0 Internet state aver) 2014 - 2014 - 2014 - 2014 - 2014 - 2014 - 2014 - 2014 - 2014 - 2014 - 2014 - 2014 - 2014 - 2014 - 2014 - 2014	2 (2003)	22
HURON	3	0	58	12	1	0	0	3	୍ତ୍ତ	2	0		- 13	98
JACKSON	3) 1	5 2020-00-00-00-00-00-00-00-00-00-00-00-00	17 	0 Alista Nation	l Haran a taun	0 NATS (11-20-01)	0 	0	0 Viteratorite	0 	0 	2 2005	29 nazistenske bio
JEFFERSON	3	0	59	24	2	0		1	0	3	0	6	9	108
KNOX	0 	0 2010-2010-2010-2010	37	9 	0 1201-121-121-121-121-121-121-121-121-121	0 	0	0 	0	0	0 1997 - 1997 - 1997 - 1997 - 1997 - 1997 - 1997 - 1997 - 1997 - 1997 - 1997 - 1997 - 1997 - 1997 - 1997 - 1997 -	0 constrantstate	3 Martinet Adda	49
LAKE	15	2	165	273	10	6	32	20	0	36	0	9	- 15	583
LAWRENCE	3 Consideration	0 575-55-55-55-55-55-55-55-55-55-55-55-55-	36	29	 	0	0 Nanazar da na	l Americanist	0 Heldets exercites exercite	5	0 Sectoria a contrata	0 Sector and a sector sector	2	77
LICKING	5	0	73	34	0	0	0	17	0	8	0	2	6	145
LOGAN	2 	1	30	3 (19.4.1.1.1.1.1.1.1.1.1.1.1.1.1.1.1.1.1.1	0 	0	0 	3 1941/91/91	0 Sector Sector Sector Sector	l Anatana	0 Saturd 1995 (1995)	0 Service district service	1 (2017) 1000 - 1000 - 1000 - 1000 - 1000 - 1000 - 1000 - 1000 - 1000 - 1000 - 1000 - 1000 - 1000 - 1000 - 1000 -	41 6.09-000
LORAIN	23	3	307	122	l.	0	29	14	0	28	0	8	, H	546

COURTS OF COMMON PLEAS - GENERAL DIVISION

OTHER TORT TERMINATIONS (continued)

												BANKRUPTC	Y	
	<i>ii in v</i>	COURT	SETTLED OR	DIS-	FOR WANT OF PROS-	MAGI-	DIVERSION OR ARBI-	DE-	UNAVAIL- ABILITY	TRANS- FERRED	PRIVATE JUDGE	STAY / INTER LOCUTORY	- OTHER TERMIN-	TOTAL TERMIN-
<u>COUNTY</u>	JURY <u>TRIAL</u>	<u>TRIAL</u>	DISMISSED PRE TRIAL	DIS- MISSAL	ECUTION	STRATE	TRATION	DE- FAULT	OF PARTY	<u>OUT</u>	REFERRAL		ATIONS	ATIONS
LUCAS		n a starte de la companya de la comp	642.	461	37	- <u></u>			· * • • • • • •					1,473
MADISON	·····································	0 0	12	3	0 0		0	0	0		0	2	3	21
MAHONING	1 1 1 1 1 1 2 1	136 Fir	12	NA 184	ૺ૾૾૱ૹૡૡ૾ઌ૾૾ૡ	О	24	3 9 A 1	Ale and the second s	10 - 1 - 64-		2	62	214 2928 1
MARION	449 447992 1	内1765-3382 1		16 IC	2 2	۳۹۰۵۵۹ 0	47. 0	ाः स्टब्स् 2		аран такалар 1	0		10	83
MEDINA	1	1		24		Ň		~Z			م			245
MEIGS	2	3 sector		13		0 0	0	300001 9 1 1	0 0	0	0	0	1	25
MERCER		19.200 A	12			2000 0	5				NAME NO		1 1 1 1 1 1 1	23
MIAMI	8	0	61	20	5 S	0	0	0	0	8	0	0 0	6	108
MONROE	in a che	о С		20 0	j h	0	ů.	•`• <mark>0</mark> >	dok so			A		
MONTGOMER	Y 36	2380012 9 2 8 0	662	485	81 81	30		192	245-11-2 9 -1- 1	105	0	49	45	1,777
MORGAN		έε. Ο		. 2	် ကို (၂)		Ó.	0						
MORROW	lininiisiisasta 1	0 (1) 0	13 IS		45 - 100 - 5 2 6 - 94 2	0 0	0	0 0	1 1 EXECUTED	200000000000 1	0 0	0 0	0 0	34
MÜSKINGUM	Michel S.		38	50		0		2 [.]			2			77 (99)
NOBLE	0 - 10 - 10 - 10 - 10 - 10 - 10 - 10 -	0 0	0	0 0	0	0 0		0 0	0 0	0 o	······	0	0	0
OTTAWA	an sa	in de la compañsion de la compañs	31 State	23		0		4. 4				teres de	* 22119	84
PAULDING	2 2 Contraction		15	2 2	0 0	0 0 0 0 0 0 0 0 0 0 0 0 0 0 0 0 0 0 0	0	- 300-700-004 1	0	0	0	0	0	20
PERRY	Analata			- 0-	0	0	0	2	0	5	Ó		Př	25
PICKAWAY	3 STANDOR	. 1999 - 1999 - 1999 - 1999 - 1999 - 1999 - 1999 - 1999 - 1999 - 1999 - 1999 - 1999 - 1999 - 1999 - 1999 - 199 0	Cana 1999 (1997) 1	41 - 1995 - 1995	. : -::::::::::::::::::::::::::::::::::	0 0	0 0	anex: 2011 #147. 4	0 0	0	0	0	1	50
PIKE	2.	0	9		0	0	0	5	0	2	0.	$ _{\mathcal{O}} > _{\mathcal{O}} > _{\mathcal{O}}$		et©l(;)4 7
PORTAGE	8 8	2 2	95	90	2	1	21	15	0 0	12 12 110 110 110 110 110 110 110 110 11	0	2	12	260
PREBLE		$\sum_{i=1}^{n} \frac{1}{i} \sum_{i=1}^{n} \frac{1}{i}$	3.	. 19	.0	.	0	2	0	· 0 .	01 10	1		27
PUTNAM	0	0	14	1	0	0	0	1	0	0	0	0	1	17
RICHLAND		· · · · 0 · .	* · · · · · · · · · · · · · · · · · · ·		$ f = 7[1]^3$	0,		(* 8).	4400 0 1	- 6 /	* <u>*</u> * 0.	$\sim 10^{-1}$	29	275
ROSS	2	1	57	16	0	0	0	0	0	5	0	3	1	85
SANDUSKY	¥4	∭r::::0\:	, ⁷² , 199, 1953	16	0	·*** 0	1	(∵:).≓ * 0 ((10- HO) -	* 9.	ંં ં ૦	$1 < 1^{\prime\prime}$		1993: 1988: 5
SCIOTO	7	1	34	75	2	0	0	3	0	1	1	2	7	133
SENECA	2	0	42		is ≥s + 10 ²³ *	·0 ·	8"	4 . 4 1	* • 0 ·	6	• • [•] 0	2 ¹	iy ≓ 43 ,	1 71
SHELBY	6	0	15	4	11	0	0	1	0	0	0	1	4	42
STARK	43	0	451	`, ` 51	31	28	. 82	52	s : si i 0 ⇒i	70	0	• • • • • • • • • • • • • • • • • • • •	48,	878
SUMMIT	68	1	815	240	13	3	113	45	0	124	0	16	92	1,530
TRUMBULL	23 -	23	√463	31		3	2	7	. 0	; 50 ;	<pre></pre>	10,	- 17 33 -	646
TUSCARAWAS	5 7	0	98	1	1 0. 8810-000-000-000	0	0	2	0	5	0	1	9	124
UNION	经共产1	0	- - - <u>4</u>	·*** 9	°° , '`0 °∿	0.1	••••••••••••••••••••••••••••••••••••••	() ()	0	$\mathbb{R} \subseteq \{\mathbf{n}\}$	0	注:::::::::::::::::::::::::::::::::::::	N. 1. 1. 1. 8	M + 24
VAN WERT	0	0	1 7	0	9	0	0	0	0	2 81153375-338498	0	0	1	29
VINTON		.	્ય મા			n ales and state of the state of the	NJ		20-s 0 ∕ \$	(*] • 0 • ,	(a) - (0 'a)	inita (ar O	1	(4,7)16 -
WARREN	9 	4 1560-3599-356	172	15	0	0	0	18	0	3 x	0	1 Ch. 1492 - 2004 - 2004	9 1.22300000000000000000000000000000000000	231
WASHINGTON	en en maar weer die keelen weeren.	$\frac{1}{2}$	36	1.5 H	14 N 19 1 0 14	0 ,	∕0	0,	0	CELLUS SECURITADO	0 , 10, 10, 10, 10, 10, 10, 10, 10, 10, 10	2.1	- (. 4)/	
WAYNE	4 15 34/14/1554	2 2032-36-15 2017	83	14	0 	0	0 Ali Kashi Antonia	2	0 20 א.אלופראגארדוניק	3 - 261 5 16 16 17 17 18 1	0 	0	12	120
WILLIAMS		0	. 22	1	0	0	CA SECTION	NEW CONTRACT	0	0	0 (2	24	31/,
WOOD	9 11.11.11.11.11.11.11.11.11.11.11.11.11.	2	112	12	3 	0	2	4 #Set#elet	1 2.12.2.2.2.2.	19	0	0	10	174
WYANDOŢ		0	3	12				1		. 0				
STATEWIDE	788	139	9,595	9,578	555	154	1,237	1,311	7	1,861	3	387	1,293	26,908
88														

COURTS OF COMMON PLEAS - GENERAL DIVISION WORKERS COMPENSATION OVERALL CASELOADS 2000

COUNTY.	CASES PENDING JANUARY I	NEW FILINGS	REACTIVATIONS AND <u>TRANSFERS</u>	TOTAL CASES	TOTAL TERMIN- <u>ATIONS</u>	CLEARANCE RATE	CASES PENDING DECEMBER 31	CASES PENDING BEYOND TIME GUIDELINES
ADAMS	4	12	0	16	8	66.7%	8	0
ALLEN	25	30	1	56	26	83.9%	30	4
ASHLAND	25	18	0	43	30	166.7%	13	0
ASHTABULA	74	77	8	159	70	82.4%	89	13
ATHENS	10	10	0	20	н	110.0%	9	1
AUGLAIZE	7	9	0	16	12	133.3%	4	0
BELMONT	24	26	2	52	32	114.3%	20	3
BROWN	12	22	0	34	7	31.8%	27	8
BUTLER	192	279	15	486	308	104.8%	178	21
CARROLL	9	5	0	14	6	120.0%	8	0
CHAMPAIGN	20	8	l	29	15	166.7%	14	5
CLARK	105	72	3	180	56	74.7%	124	56
CLERMONT	70	47	0	117	60	127,7%	57	21
CLINTON	29	22	0 1976 - 1976 - 1976 - 1976 - 1976 - 1976 - 1976 - 1976 - 1976 - 1976 - 1976 - 1976 - 1976 - 1976 - 1976 - 1976 -	51	32	145.5%	19	4
COLUMBIANA	27	36	1	66	31	79.5%	35	4
COSHOCTON	14	8	0	22	15	187.5%	7	0
CRAWFORD	8	10	0	18		110.0%	7	0
CUYAHOGA	816	1,186	113 Alastat market at a state at a state	2,115	1,287	99.1%	828	45
DARKE	8	1 1	0	19	9	81.8%	10	0
DEFIANCE	15 National Antices and the second	18 Second Contraction	0 	33 Seathrannaite and	14 Antibatron da analista	77.8%	19 	2
DELAWARE	11	24	l service de la companya de la comp	36	26	104.0%	10	0
ERIÉ	4t	31 55865565555555555555555555555555555555] 4484-4484-4484-4484-4	73 ministration (1996)	18 243 Actor (2004) 18	56.3%	55 North Anna 1997	19
FAIRFIELD	20	19	0	39	22	115.8%	17	0
FAYETTE	3 daskilisessessasses	5 Seconded and a second	0 8:59:00:00:00:00:00:00:00:00:00:00:00:00:00	8 2012-2012-2012-2012	4 Selacio personante de secondo	80.0%	4 Anter a tradición de la constru	0 Autoria Autoria
FRANKLIN	415	567	33	1,015	609	101.5%	406	9
FULTON GALLIA	0	0 2014-00-00-00-00-00-00-00-00-00-00-00-00-00	0 2019-00-00-00-00-00-00-00-00-00-00-00-00-00	0 Mediciae (Mediciae)	0 0/2440-00-000	- Ala an fairte a bailean a	0 איזא פיניאל לידי באינטאט אווייני	0
GEAUGA	0		0		0	0.0%		0
GREENE	22 31	38 29	 }	61	30 Anna 2014 - 2014 - 2014 - 2014 - 2014 - 2014 - 2014 - 2014 - 2014 - 2014 - 2014 - 2014 - 2014 - 2014 - 2014 - 2	76.9%	31 995-996-229-099	0 12.00000000000000000000000000000000000
GUERNSEY	,, 11	12	2 3	62 26	33	106.5% 113.3%	29	7
HAMILTON	545	595	ے 40	1,180	17 670	113.5%	9 510	3 Sandalaagan
HANCOCK	17	23	4	44	070 22	100.5% 81.5%	22	43 2
HARDIN	,. 5	8	0	n B	7	87.5%	22 6	2
HARRISON	2	2 2	0 0	4 see	2 2	100.0%	2	0 0
HENRY	3	2	Ō	s	Ī	50.0%	4	Ő
HIGHLAND	18	4	0 0	1999/1999/1999/1999/199 22	6 - 6 - 6 - 6 - 6 - 6 - 6 - 6 - 6 - 6 -	150.0%	54-5500000-54-660000 16	12
HOCKING	0	6	0	6	\mathbf{i}	50.0%		0
HOLMES	11 1	9 9	0	20	16	177.8%	000-000-00-07-000-000 4	0 0
HURON	10	17	0	27	16	94.1%	u.	0
JACKSON	8	22	1	31	19	82.6%	12	0
JEFFERSON	19	21	2	42	20	87.0%	22	2
KNOX	1	4	0	5 5	2000-2000-2000-200 3	75.0%	2	0
LAKE	101	116	0	217	[32	[13.8%	85	5
LAWRENCE	16	13	0	29	15	115.4%	14	4
LICKING	29	32	5	66	42	113.5%	24	0
LOGAN	[4	17	3	34	18	90.0%	16	l service de la service la service de la s
LORAIN	117	194	2	313	152	77.6%	161	15

COURTS OF COMMON PLEAS - GENERAL DIVISION WORKERS COMPENSATION OVERALL CASELOADS (continued)

<u>COUNTY</u>	CASES PENDING JANUARY I	NEW FILINGS	REACTIVATIONS AND <u>TRANSEERS</u>	TOTAL CASES	TOTAI, TERMIN- ATIONS	CLEARANCE RATE	CASES PENDING DECEMBER M	CASES PENDIN BEYOND TIMI GUIDELINES
LUCAS	181	192	6	379	227	114.6%	152	9
MADISON	не выние на есеритерские 14	12	n na server a server en	27	19	146.2%	8	8-0-0-0-0-0-0-0-0-0-0-0-0-0-0-0-0-0-0-0
MAHONING	160	189	32	381	194	87.8%	187	ij,
MARION	19	25	i an a tha an agus taite tha an air. Ò	44 constants	- 23	92,0%	21	
MEDINA	64	51	6	121	62	108.8%	59	0
MEIGS	0	0	0 0	0 0	6 0		0 0	0 0
MERCER	2		0	18	9	81,8%	ý	Ď
MIAMI	31	32		64	38	115.2%	26	
MONROE	.	1	0	16	\tilde{i}	63.6%	9	Ó
MONTGOMERY	263	295	20	578	323	102.5%	255	30
MORGAN		.	0	3		50.0%	2	0
MORROW	6	6	e a regelere er	v and and exceptions B	ne se a la seconda de la s I	14,3%	12	80000000000000000000000000000000000000
MUSKINGUM	17	31	0	48	21	67.7%	27	2
NOBLE	n na seren an en seren en ser L	сната селото br>О	оны араларын төрөөдөлдөгдөгөн О	1	0 10 10 10	#DIV/0!		10
OTTAWA	7	13	0	20	12	92.3%	8	
PAULDING	2	4	(119) 40, 40, 40, 40, 70, 70, 70, 70, 70, 70, 70, 70, 70, 7	6 6	-hor-social de la composición de la com 2	50.0%	4 Selecter (1997)	1999-1999-1999 0
PERRY	4	6	0	10	\bar{i}	116.7%		ő
PICKAWAY	9 9		en e	6 Gali Alfred Street 18 18	an de la companya de La companya de la comp	122.2%	7 1	0 0
ыке	14	8	2	24	12	120.0%	12	
PORTAGE	89	61	0 0	0.860,0000 7 089,000 150	63	103.3%	87	29
PREBLE			ő	2		100.0%	67 1	essee and the second
PUTNAM	4	анданын сө т тног 5	6	9 9	489607809 5 8848 5	100.0%	1997 - 1997 - 1997 - 1997 - 1997 - 1997 - 1997 - 1997 - 1997 - 1997 - 1997 - 1997 - 1997 - 1997 - 1997 - 1997 - 4	0
RICHLAND	109	83	9	201	93	101.1%	108	Š
ROSS	12	18 18	na se	adaayaa, ≪ ≪akaaya 30	9000-0 5 2000-000 9	50.0%	21	4
SANDUSKY	12	20		33	18	85.7%	21 15	
SCIOTO		00000000000000000000000000000000000000	• • • • • • • • • • • • • • • • • • •	64	20 20	50.0%	44	7
SENECA	6	, Î	$\hat{2}$	19	20 11	84,6%	** 8	0
SHELBY	16		анын алын жана алын алын алын алын алын алын алын а	39	23 23	100.0%	16	·¥************************************
STARK	91	188	43	322	235	101.7%	87	0
SUMMIT	271		101 101	756	500	103,1%	256	9 (1996) 9
RUMBULL	220	224	24	468	239	96.4%	2.30 229	9
USCARAWAS	65	-12 XVIII - 18 19 XVIII 64	16 - 16	,	1999-962 -7 88-994-99 98	122.5%	447 47	S 0
INION		38		53	33	84.6%	20	konstantan setelah dari
AN WERT		4		10		160.0%	e en la recepción de la r	9
VINTON	- i - i - i - i - i - i - i - i - i - i	i i i i i i i i i i i i i i i i i i i	ò	4	8 3	300.0%	2 1	0 0
VARREN	50		4 and a state of the second	95 95	49 49	108.9%	46	H
VASHINGTON	ĥ		ů O	28	47 []	64,7%	40 17	2
VAYNE	-1896-1897 - 44 44	576 - 126 - 126 - 126 - 126 - 126 - 126 - 126 - 126 - 126 - 126 - 126 - 126 - 126 - 126 - 126 - 126 - 126 - 12 37	2 2	83	54	138.5%	17 29	
VILLIAMS	10	21	Ô	83 31	54 13	61.9%	29 18	1
VOOD	29	48 48	6	83	3366565 49 65666 49	90.7%	1 8 34	0
VYANDOT	ŝ	6	, , , , , , , , , , , , , , , , , , ,	15	49 10	90.7% 142.9%	34 \$	0 1
TATEWIDE	4,863	5,949	524	11,336				<u></u>
8	сио, т	2,747	324	11,350	6,457	99.8%	4,879	471

COURTS OF COMMON PLEAS - GENERAL DIVISION WORKERS COMPENSATION TERMINATIONS

COUNTY	JURY <u>TRIAL</u>	COURT TRIAL	SETTLED OR DISMISSED PRE TRIAL	DIS- MISSAL	FOR WANT OF PROS- <u>ECUTION</u>	MAGI- <u>STRATE</u>	DIVERSION OR ARBI- <u>TRATION</u>	DE- FAULT	UNAYAIL- ABILITY OF PARTY	TRANS- FERRED QUT	PRIVATE JUDGE <u>REFERRAL</u>	BANKRUPTCY STAY / INTER- LOCUTORY <u>APPEAL</u>	OTHER TERMIN- ATIONS	TOTAL TERMIN- <u>ATIONS</u>
ADAMS	0	0	0	3	0	0	0	0	0	4	0	0	1	8
ALLEN	1	0]]	8	1	0	0	0	0	3	0	2	0	26
ASHLAND	- 1	0	23	2	0	0	0	1	0	0	0	2		30
ASHTABULA	7 2000-200	2	29	18 2200000	0 000000000000000000000000000000000000	0 03000000	0 2 - 2 - 2 - 2 - 2 - 2 - 2 - 2 - 2 - 2 -	ا تەرەمەمە	0 VIA-455655555	9 National conter	0 400440494	0 Sectors Astociciada	4 a	70
ATHENS	0 1	0	3	7	0	<u> </u>	0	ି	0	0	0	0	· ·	11
BELMONT	0	0 1	10 10	0 17	0 0	0 0	0 0	0 0	0 0	0 2010-10-0	0 0	0 1	1 2	12 32
BROWN	0 0	2000-0 0	10 2	ः 4	0	99999999999 0	9 0	0 0	0 0	88999 5 999 1	0 €	1 0	یک 0	9999 2 4 7
BUTLER		Ť	82	105	9	0	Ő	68	Č Č	· 6	ő	Ő.	25	308
CARROLL	0 0	0 0	6	0 0	0	0 0	0 0	0 0	0 0	0 0	0 0	0 0	0	6
CHAMPAIGN	0	0	9	0	0	0		0	0	0	0	0	•	15
CLARK]	0	35	10	2	0	0	0	0	1	0	0	7	56
CLERMONT	0	4	14	39	0	0	0		0	2	0	0	0	60
CLINTON	0 	 	25	0 	0 1.555555555555555555555555555555555555	0 1946 - 1946 - 1946 - 1946 - 1946 - 1946 - 1946 - 1946 - 1946 - 1946 - 1946 - 1946 - 1946 - 1946 - 1946 - 1946 -	0 Second the second second	0 Maria and Maria	0	3 2012-01-01-02-02-02-02-02-02-02-02-02-02-02-02-02-	0 111111111111111111111111111111111111	0 A statustiens averatiets is	3	32
COLUMBIANA	0	0	10	8		0	0	0	0	a Bai	0	0	6	31
COSHOCTON CRAWFORD	3 2	0	7 9	5	0 0	0	0 2000 (2000)	0 8888888	0 2010-0	0 	0	0 ********	0 	15
CUYAHOGA	دين 14	بلادی کی ا	10	معنی 1,041	9899 0	ः १	0 1	0 3	0 0	0 190	0 0	0 ()	0 26	1,287
DARKE		í	Š.	2	0		0	Ó	ő	0	0	0	0	9
DEFIANCE	0	0	12	×2		0 0	0 0	аналаса 0	0 0	0 0	046999923/M-426 ()	0 0	настрана ()	14
DELAWARE	0	Ō	20	3	0	0	0	0	0	2	0	0	1	26
ERIE	I	0	12	5	0	0	0	0	0	0	0	0	0	18
FAIRFIELD	2	0	16	2	0	0	0	0	0	2	0	0	0	22
FAYETTE	0	0 2022-000	0 2015 - 2016 - 2016 - 2016 - 2016 - 2016 - 2016 - 2016 - 2016 - 2016 - 2016 - 2016 - 2016 - 2016 - 2016 - 2016	1 Calendarian	0	0	0	0	0	0	0	0	3	4
FRANKLIN	3		205	294	11	7	0	4	0	30	0	4	50	609
FULTON	0 ******	0 	0	0 *******	0	0 2002/2	0 999999992999	0 	0 Wiekościenia	0 54045025005	0 960-00-00-00-00-00-00-00-00-00-00-00-00-0	0 (2010):00:00:00:00:00:00:00:00:00:00:00:00:0	0 	0 2015/2016
GALLIA GEAUGA	200 1	0 1	0 25	0 	0	0 0 0	0 0	0	0	0	0	0	0	0
GREENE	0	0	2.) 14	18	0	0	0	0 0	0	1 	0	0 0	0	30 33
GUERNSEY	 0	0 0	9 9	्र ह	0 0	्रह्मस्टब्स् 0	ьежиненцен 0	чен.Кле 0	0 0	9999999999999 0	955 9 222525 0	84289289289 0	्रेल्ड्स ् र 0	17 See
HAMILTON	6	9	423	110	50	2		2	0	47	<u>,</u>		 19	670
HANCOCK	0	0	12	4	0	0	0	0	0	4	0	0	2	22
HARDIN	0	1	0	6	0	0	0	0	0	0	0	0	0	7
HARRISON	0 Aliantational	0	l en desete entrevente :	1	0	0	0	Ö	0	0	0	0	0	2
HENRY	0	0	0		0	0	0	0	0	0	0	0	0	
HIGHLAND	2 2020-26-26	0 ******	3 2010/2014/2014	 	0 Notesesses	0 2012/2012	0 2011-1-1-1-1-1-1-1-1-1-1-1-1-1-1-1-1-1-1	0 Physical Resea	0 	0 000000000000000000000000000000000000	0 Sector(2014)	0 500-50-50-50-50-50-50-50-50-50-50-50-50-	0 945-949-946	6 6000-002
HOCKING HOLMES	0 0	0 0	1 8	2 5	0 0	0	0	0	0	0	0	0	0	
HURON	0		9	3 3	0	0 0	0 0	0	0 0	0	0	1 0	2 4	16 16
JACKSON	0 0	0 0	6	00000 8 49 9	0 0	9948:5426 1	0 0	282 8 282 1	00000 0	99999 9 88899 0	0 0	1 1	8888 7 8888 1	ा <u>ः</u> 19
JEFFERSON	0	Í	12	7	0	0	0	ં	Ő	Ő	Ő	0	0	20
KNOX	0 0	0	1	0 0	0	0 0	0 0	енунатени 0	0 0	0 0	0 0 0		aasetteess 2	3
LAKE	4	0	40	76	4	0	0	0	0	5	0	0)	132
LAWRENCE	0	0	8	7	0	0	0	0	0	0	0	0	0	15
LICKING	0	0	16	16		0	0	2	0	5	0		1	42
LOGAN	2 Selectivesse	0 	8 5749-560-669-66	7 Addresedadad	0 128.250 990.860 636	0 2010-00	0 614 AARSH MARKE	0 (1999 - 2000)	0 Masa para Jest da	 	0 	0 National states in succession	0 	18
LORAIN	- 2	0	83	46	0	0	0	0	0	- II	0	1	9	152

COURTS OF COMMON PLEAS - GENERAL DIVISION WORKERS COMPENSATION TERMINATIONS (continued)

2000

COUNTY	JURY TRIAL	COURT TRIAL	SETTLED OR DISMISSED PRE TRIAL	DIS- MISSAI.	FOR WANT OF PROS- ECUTION	MAGI- STRATE	DIVERSIO OR ARBI- TRATION	N DE- EAULT	UNAVAIL ABILITY OF PARTY	TRANS FERRED OUT	PRIVATE JUDGE <u>REFERRAL</u>	BANKRUPTCY STAY/INTER- LOCUTORY <u>APPEAL</u>	OTHER TERMIN- ATIONS	TOTAL TERMIN- ATIONS
LUCAS	4	0	101	78	<u></u> 0	<u>omone</u> 0	0		0	<u></u> 9	and the second	<u></u>	34	227
MADISON	0800 7 0 1	0 000000000000000000000000000000000000	86 # 8 8222222	:935%:255 1	92889329 0	0 0	0 0	0 0	0 0	888888 0	0 0	0 0	9 4 0	19
MAHONING	4	Je	80	61	0		ů.	2	0	34	Ď	2	8	194
MARION	69999999999999 ()	е м анарына 0	2019 NGC 1999 HE	<u>روبة دروبا</u> 12	9894.5688959 	0 0	0 0	0 0	0 0	0 0	888886 9 8 0	999999999 9 9999 0	2 2	23
MEDINA		Ŭ.	46		2	ŏ	0	Č S	ŏ	i	ů	0	Ĵ	62
MEIGS	чанда сулан 0	ere an estatue ()	venerativen 0	0 0	ение солтан 0	0 0	анааналар 0	0 0		жетерия 0	0 0	0	0 0	0 0
MERCER	0	0	6	0	3	0	0	0	0	0	0	0	, O	9
MIAMI	1	0	25	8 8		оналасанана О	• • • • • • • • • • • • • • • • • • •	0 0	0 0	2	0 0	0 0	1990 - 1990 -	38
MONROE	0	0	4	.	0	0	0	0	0	0	0	0	Ō	7
MONTGOMERY	3	0	112	156	10	,,,,,,,,,,,,,,,,,,,,,,,,,,,,,,,,,,,,,,		13	0	21		3		323
MORGAN	0	0		0	0	0	0	0	0	0	0	0	0	1
MORROW	0	0	0	ŧ	0	0	0	0	0	0	0	. anti i manina tanàna 0	Û	
MUSKINGUM	0	0	5	15	0	0	0	0	D	1	0	0	0	21
NOBLE	0	0	0	0	0	0	0	0	0	0	0	0	0	0
OTTAWA	0	0	2	7	I.	0	0	0	0	0	0	0	2	12
PAULDING	0	0	1	J	0	0	0	0	0	0	ð	0	0	2
PERRY	0	0	6		0	0	0	0	0	0	0	0	0	i = 1
PICKAWAY	1	0	2	7	0	θ	0	I	0	0	0	0	0	11
ЫКЕ	0	0	2	9	0	0	0	0	0		0	0	0	12
PORTAGE	5	0	28	26	1	0	0	0	0		1	0	1	63
PREBLE	0	0	0		0	0	0	0	0	0	0	0	0	
PUTNAM	0 1.1.1.1.1.1.1.1.1.1.1.1.1.1.1.1.1.1.1.	0	5	0	0	0	0	0	0	0	0	0	0	5
RICHLAND	3	0	70	0	0	0	0	0	0	1	0	0	19	93
ROSS	 	0	6 	1	0 Sector active actives	0	0	0	0)	0	0	0	9
SANDUSKY	2	0	12	4	0	0	0	0	0	0	0	0	0	18
SCIOTO	0 1999 (1999)	0 :	5 SSECTION SAL	12 (1) 10 10 10	0 	0 1990 - 1990 - 1990 - 1990 - 1990 - 1990 - 1990 - 1990 - 1990 - 1990 - 1990 - 1990 - 1990 - 1990 - 1990 - 1990	0 	1	0	ł.	0 	0	 	20
SENECA	0	0		2	0	0	2	0	0	0	0	0	0	11
SHELBY	0 Stevensk	0 2719-1652-025	10 NAMESTERNE	2 	10 Areasta esta	0 1944 - 1944 - 1944 - 1944 - 1944 - 1944 - 1944 - 1944 - 1944 - 1944 - 1944 - 1944 - 1944 - 1944 - 1944 - 1944 -	0 (1995-1995)	0 יע הייליד גורייליי	0 miseo esta es	0 1940 - 1940 - 1940 - 1940 - 1940 - 1940 - 1940 - 1940 - 1940 - 1940 - 1940 - 1940 - 1940 - 1940 - 1940 - 1940 -	0 An Constantine	0 A second to react the second	1 Andreas and the second	23
STARK	2	0	117	16	10	15	16			48	0	2	7	235
SUMMIT	8 1946 - Sect	2 \\\\\\ <u>2</u> \\\	267	83 Zaiwania	2 2010-10-10-10-10-10-10-10-10-10-10-10-10-	0 Marakadaria	17 	0 	0 Anisoteciana	86 Velasticitation	0 ::::::::::::::::::::::::::::::::::::	0 Vietnis manuscetture	35 Valantine Halter	500
TRUMBULL	88 .6 0		175	S U	0	0	<u> </u>	0	0	31	0	0	9	239
TUSCARAWAS	3 5/2/2/20	0 AASAAAAA	68 65655555	2 See 32 S	0 Michaeltectrice	0 Alagada	0 XXXXXX	0 2014/2014	0 84894448	16 Sastangadal	5 Karena de géner	I Alata aragana	3 2000-00-00-00-00-00-00-00-00-00-00-00-00	98
a construction of the second second second	<u></u>	0		12		0	0	2	0	3. S.	0	0		33
VAN WERT VINTON	0 	0 0	4 2	0 ೧೯೯೯	2 1999 - 2009	0 Salatini (asiste	0 1999 - 1999 - 1999 - 1999 - 1999 - 1999 - 1999 - 1999 - 1999 - 1999 - 1999 - 1999 - 1999 - 1999 - 1999 - 1999	0 8//2/07	0 	 	0 (2000)	0 24095-04042,20065	 	8 12000-00
WARREN	0		da in de merceneres	<u></u>	0	0	0	900 0	0	0	0	0	0	
WASHINGTON	ંં	ا 0	36 7	7 3	0	0 0	0 0	0 	0 6	l Staligade	0 6	1 States (1993)	2	49 888-496
WAYNE	2009-00 2	~ⅇ& 0	33 33	News e i 7	ومیلاد9گریلیومیل 0	ः • •	<u>ميني مناجعة</u> 0	0 0	0 0	0 0	0 0	0	0 12	11
WILLIAMS	Ô	Ű.	25 10	í.	ů.	0	0	0	0	e de la contra da	0	0 0	and the factor of the second	54
WOOD	998 M 999 1	-996999 	32	्रिस्ट्रेस्ट्रे 4	8999999999999999999999999 0	999 9 9999 0	0 0	88898/8 1	0 0	0 6	0 0	0999999 .9 00999 1	0 3	13 49
WYANDOT	0		2	- -		0	0	្រំ	0	о 0	0	0	, 	49
Appendix and the second								1999-1997 - See - Se				***************************************		
STATEWIDE 89	104	36	2,571	2,474	128	29	41	105	1	611	6	24	327	6,457

COURTS OF COMMON PLEAS - GENERAL DIVISION FORECLOSURE OVERALL CASELOADS

COUNTY	CASES PENDING JANUARY 1	NEW FILINGS	REACTIVATIONS AND TRANSFERS	TOTAL CASES	TOTAL TERMIN- ATIONS	CLEARANCE RATE	CASES PENDING <u>DECEMBER 31</u>	CASES PENDING BEYOND TIME <u>GUIDELINES</u>
ADAMS	18	67		86	64	94.1%	22	
ALLEN	288	412	\$5	20020000000000000000000000000000000000	589	126.1%	166	
ASHLAND	21	96	0	117	97	101.0%	20	0
ASHTABULA	134	295	25	454	314	98.1%	140	8
ATHENS	22	94	0	116	77	81.9%	39	0
AUGLAIZE	30	105	6	141	104	93.7%	37	0
BELMONT	61	126	20	207	158	108.2%	49	4
BROWN	65	135	na na haran na haran na la sa haran na la sa haran na ha I	201	123	90.4%	78	24
BUTLER	602	1,193	20	1,815	1,160	95.6%	655	53
CARROLL	21	62	4	87	52	78.8%	35	0
CHAMPAIGN	29	122	5	156	111	87.4%	45	7
CLARK	216	556	26	798	555	95.4%	243	16
CLERMONT	176	443	24	643	432	92.5%	211	20
CLINTON	52	105	3	160	111	102.8%	49	10
COLUMBIANA	146	254	20	420	304	110.9%	116	9
COSHOCTON	23	74	11	108	84	98.8%	24	1
CRAWFORD	28	142	7	177	137	91.9%	40	0
CUYAHOGA	398	5,900	288	6,586	6,217	100.5%	369	0
DARKE	29	84	14	127	88	89.8%	39	0
DEFIANCE	44	68	2	114	66	94.3%	48	5
DELAWARE	54	198	15	267	181	85.0%	86	1
ERIE	96	220	2	318	195	87.8%	123	23
FAIRFIELD	162	299	4	465	298	98,3%	167	12
FAYETTE	53	84	0	137	53	63.1%	84	14
FRANKLIN	1,501	3,832	233	5,566	3,896	95.8%	1,670	25
FULTON	24	68	4	96	67	93.1%	29	2
GALLIA		56	0	73	50	89,3%	23	0
GEAUGA	60	194	17	271	203	96.2%	68	0
GREENE	152	320	17	489	352	104.5%	137	16
GUERNSEY	25	115	ll Anna ann an an Anna an Anna an Anna	151	120	95.2%	31 	0 0.1.1.1.1.1.1.1.1.1.1.1.1.1.1.1.1.1.1.
HAMILTON	879	2,770	170	3,819	2,971	101,1%	848	22
HANCOCK	67	137	6 1000-000-000-000-000-000-000-000-000-00	210	132	92.3%	78	6
HARDIN	25	84	5	114	60	67.4%	54	5
HARRISON	14	28	3 An an	45 Maan Do Gerdana	33 55555555555555555555555555555555555	106.5%	12 Antonio (12 - Antonio (12 -	0
HENRY	47	17	0	64	29	170.6%	35	0
HIGHLAND	75	123	0 Marada anda 2000 di ada ana makata	198 Contractor (198	109 	88.6%	89 Adapted Sates (Sates (Sate	16 Carreless (Char
HOCKING	31	78	2	111	73	91.3%	38	0
HOLMES	16	32	ا مەمەركەتمەركەتمەر	49 CELENCESCON	42 1997-1992-1993	127.3%	7 2011/10/10/10/10/10/10/10/10/10/10/10/10/	0
HURON	54	103	11	168	126	110.5%	42	0
JACKSON	44	65	4 ************************************	113 (927)(3-832)	77 2010-00-00-00-00-00-00-00-00-00-00-00-00-	111.6%	36	4 Strand Back
JEFFERSON	60	120	14		106	79.1%	88	21
KNOX	99	138	0 1 Anni 1 Anni 2 Anni 1 Anni 1	237	108	78.3%	129	35
LAKE	222	580	30	832	620	101,6%	212	8
LAWRENCE	52	122	17 	191 	129	92.8%	62 322	4 2000-00-2
LICKING	123	376	41	540	374	89.7%	166	6
LOGAN	79	174 078	20 46	273 1 206	159 672	82.0% 08.0%	14 	0 7
LORAIN	322	938	46	1,306	973	98,9%	333	os en

COURTS OF COMMON PLEAS - GENERAL DIVISION

FORECLOSURE OVERALL CASELOADS (continued)

2000

	CASES PENDING	NEW	REACTIVATIONS AND	TOTAL	TOTAL TERMIN-	CLEARANCE	CASES PENDING	CASES PENL BEYOND TI
<u>COUNTY</u>	<u>JANUARY I</u>	<u>FILINGS</u>	<u>TRANSFERS</u>	<u>CASES</u>	<u>ATIONS</u>	<u>RATE</u>	<u>DECEMBER 31</u>	<u>GUIDELIN</u>
LUCAS	, 836	1,883	148	2,867	2,090	102.9%	777	20
MADISON	35	109	17	161	122	96.8%	39	0
MAHÓNING	311	925	101	1,337	961	93.7%,	. 376	4 · · · ; · ; • 6
MARION	80	241	39	360	243	86.8%	117	2
MĖDIŅA	135	340	17	492	350	98:0%	142	0
MEIGS	22	89	7	118	83	86.5%	35	0
MERCER	. 21	-68	7	96		98.7%	22	j de jo
MIAMI	58	208	11	277	206	94.1%	71	2
MONROE		.19	.0	33	22	,115.8%	Al ies ()	2
MONTGOMER	Y 843	2,457	247	3,547	2,628	97.2%	919	21
MORGAN	10	41	17	68	49	84.5%	19	- · · · · · · · · · · · · · · · · · · ·
MORROW	169	142	3	314	178	122.8%	136	64
MUSKINGUM	79	233	1	313	207	88.5%	106	7
NOBLE	19	29	0	48	25	86.2%	23	7
DTTAWA	36	80	2	118	75	91.5%	43	, ?≓ 3
AULDING	24	47	1	72	39	81.3%	33	0
PERRY	20	103		124	. 104	100.0%	20	0 := '
PICKAWAY	25	101	1	127	90	88.2%	37	0
IKE	29	62	4	95	19 (No. 19 55 - 1	83.3%	40	6
ORTAGE	148	347	0	495	328	94.5%	167	19
REBLE	48	164	2	219	158	92.4%	61	
UTNAM	15	37	3	55	44	110.0%	11	0
UCHLAND	128	399	53	580	405	89.6%	175	0
ROSS	81	182	12	275	191	98.5%	84	8
ANDUSKY	28	113	6	147	105	88.2%	42	0
CIOTO	115	159	1	275	201	125.6%	74	3
ENECA	46	102	9		133	119.8%	24	· · · · · · · 0
HELBY	30	112	10	152	112	91.8%	40	0
TARK	307	1,247		1,643	1,267	94.8%	376	4
UMMIT	665	1,851	186	2,702	1,975	97.0%	727	18
RUMBULL	240	689	50	979	707	95.7%	272	15
USCARAWAS	71	175	13	259	200	106.4%	59	2
NION	21	95	7	123	105	102.9%	18	A the Second of 1
AN WERT	18	63	1332) All All All All All All All All All Al	92	2019-08500 00-0709523-04 75	101.4%	17 17 18 18 18 18	0 0
INTON	15	28	和古法律学校	44	24	82.8%	20	0 22 1
VARREN	106	328	43	477	340	91.6%	137	8
ASHINGTON	24	97	0	121+	80	82.5%	41	0
VAYNE	47	152	20	219	158	91.9%	61	0
/ILLIAMS			let di sat	90	78	106.8%	12	0
/OOD	74	152	-1317-97 († 1753), t. A. A. A. 5	231	171	108.9%	60	2 2 CENTRAL 2
YANDOT	14	32	\tilde{i}	53	المريدة فتقتر ومناب والانتراب	100.0%	14	
97	a ang Kangdon (Turka Boy Boy B	an an the second state of the second s	an galan sanga barra sa sa 1945) Tangga sa	and a state of the second s	n an tha an tha th a a stàite. T			4. 14. NR. 75. 74年4月1月1日日

COURTS OF COMMON PLEAS - GENERAL DIVISION FORECLOSURE TERMINATIONS 2000

COUNTY	JURY TRIAL		SETTLED OR DISMISSED ERE_TRIAL	DIS- MISSAL	FOR WANT OF PROS- <u>ECUTION</u>	MAGI- <u>STRATE</u>	DIVERSION OR ARBI- TRATION	DE- FAULT	UNAVAIL- ABILITY OF PARTY	TRANS- FERRED <u>OUT</u>	PRIVATE JUDGE <u>REFERRAL</u>	BANKRUPTCY STAY7INTER LOCUTORY <u>APPEAL</u>	OTHER TERMIN- <u>ATIONS</u>	TOTAL TERMIN ATIONS
ADAMS	0	0	0	16	0	0	0	34	0	11	0	0	3	64
ALLEN	0	7	96	105	2	0	0	34	0	8	0	84	253	589
ASHLAND	0	0	0	28	0	0	0	0	0	i i	0	15	53	9
ASHTABULA	0	0	35	65	0	0	1	161	0	0	0	20	32	31-
ATHENS	0	0	7	14	1	0	0	31	0	1	0	12	- 11	7
AUGLAIZE	0	0	l	31	L	0	0	50	0	0	0	8	13	10-
BELMONT	0	1	1	49	0	0	0	90	0	0	0	14	3	15
BROWN	0	0	9	41	0	0	0	69	0	0	0	4	0	123
BUTLER	0	1	164	329	5	0	0	532	0	2	0	62	65	1,160
CARROLL	Ø	0	19	0	Û	0	0	24	0	0	0	9	0	52
CHAMPAIGN	0	0	49	2	0	0	5	48	0	0	0	Ţ	Ð	11
CLARK	0	0	38	86	3	0	0	334	0	0	0	35	59	555
CLERMONT	0	11	45	189	0	0	0	162	0	1	0	23	1	43,
CLINTON	0	0	38	6	0	0	0	0	0	1	0	13	53	11
COLUMBIANA	0	1	19	60	14	0	1	156	0	0	0	29	24	30-
COSHOCTON	0	L	2	25	0	0	Û	46	0	0	0	7	3	84
CRAWFORD	0	0	8	27)	0	0	89	0	0	0	8	2	13
CUYAHOGA	0	0	0	23	0	6,182	0	7	0	2	0	2	1	6,21
DARKE	0	0	0	24	0	0	0	41	0	0	2	19	2	8
DEFIANCE	0	34	4	22	2	0	0	0	U	0	0	4	0	60
DELAWARE	0		60	36	0	0		64	0	0	0	15	4	181
ERIE	0 0	0	13	48	0	0	0 0	83	0 0	0	0	12	39	19 <u>9</u>
AIRFIELD	0	0	25	96	10	0	0	116	0	0	0	40	i n	298
AYETTE	0	0	5 sectors	15	аналасана О	0	оны алынан араан Ю	0		0	0 0	, server and	30	53 53
RANKLIN	0	II	179	1,013	44	6	0	1,860	0	16		375	391	3,896
FULTON	0		18	16	00000000000000000000000000000000000000		станости стол О	24	0	0 0		2 circle and sectors and sec	6 6	
GALLIA	0		6	14	6	0	0	21	0	0		2	0	5(
GEAUGA		2 status 2	53	27	002000-000000 	анта слатии 0	0 0	64	0 0	3	0.000000000000000000000000000000000000			203
GREENE	0	0	2	125	<u>,</u>	0	Ō	184	0	- Í	0	20	18	352
GUERNSEY			8 8	21	анынаасынааны О	0 0	0 0	58	on per	ado Nobel Si Worl]			15	120
IAMILTON	42	8	867	210	124	1,120	s i	352) Ø	18		159	69	2,971
IANCOCK	्र १		9 second	ందిగాం 36	1 second de la consecue 1	0 0			анасан байласын ()	anders Barri 1	0 0		anaanaaa 31	مەرەپەر 132
IARDIN	, n	0		21	ò	Ň	- Â		0	'n		i.	21	60
IARRISON	میروند 0	ب خ ریجی 0	**************************************	≫≈≉*** 3	3	9 0	0 0	رو د المحدي 16		0 0	0 0	30000-0000-0000-0000-000 3	≈∞∞ ∞ ≮⇔∞ 7	33 sainta
IENRY	0	Š	13	Š	ō	0	Ď	5	Ő	Ő	Ő	se is	0	29
HGHLAND	0		10	37	0 0	0 0	2005-000000 0	agasester 31	чанарарана. О	0 0		8,000,000,000,000 10	21 21	
IOCKING	í	í	35	27	Ő	, 0	, o		ŏ	Ő	ŏ	6	0	73
IOLMES	0 0	//////// 4	5 5	9 9	-22 9 55-255- 0	یلادین 0	0 0	2000-949 19	0 0	ам 9 лара ()	0 0	2	X969938999 3	42 42
IURON	ŏ	- 	2	33	ů 0	Ő	o o	69	ŏ	Ő	ŏ	4	18	126
ACKSON	0 0	0 0		24	0 0	्रियसम्बद्धः 2	0 0	38 38	0 0	888% 0	908999999 0	сна, разу л еса) 7	0000- 12 40) 6	77
EFFERSON	0 0	0	12	24 32	ý í	2 0	2	48	0	0	0	4	1	106
NOX	ост у с О		12 5	94 51	0 0	0 0	4 0		0 0	0 0	900 (000) 0	9 9	39 39	108
AKB	0	4	5 6	234	u i	and the second	U I	0 242	U O	16	0	y 55	59 63	620
AWRENCE	0 0		nderen rennen er er er		una dia de la competit	0 0	an an an the the second second	eren herrieren.	0 0 0	a series and a series		93 14		029 29
A A CORRECT CONTRACTOR AND	an a	0] 	31	5 	verseende de la	0	62 200	e a setter dan da a set	5 1993 (1993	0	en en este actue conservé a servé	 	energia deserve
ICKING	0	0	17	96 24	3	0	0	200	0	314 YA 184 YA	0	40	17	374
.OGAN	0	0	18	34 208	0	0	0	66	0	0		38	3	159

COURTS OF COMMON PLEAS - GENERAL DIVISION

FORECLOSURE TERMINATIONS (continued)

	JURY <u>TRIAL</u>		SETTLED OR DISMISSED <u>PRE TRIAL</u>	DIS- <u>MISSAL</u>	FOR WANT OF PROS- ECU/IION	MAGI- <u>STRATE</u>	DIVERSION OR ARBI- <u>TRATION</u>	DE- EAULT	UNAVAIL. ABILITY OF PARTY	TRANS- FERRED OUT	PRIVATE JUDGE <u>REFERRAL</u>	BANKRUPTCY STAY/INTER- LOCUTORY <u>APPEAL</u>		TOTA) TERMI <u>ATION</u>
LUCAS		0	235	273	- 19	0	I	1257	14	9	0	80	201	2,09
MADISON	0 	1	17	17	0	0	0	22	0	0	0	16	49	12
MAHONING	0	0	16	241	0		0	562		16	0	102	22	96
MARION	0 	0	H.	46	12	0	0	122	0	2	0	18	32	24
MEDINA	1	0	109	33	0	3	0	141	0		0	37	25	- 35
MEIGS	0	0 	1 11. statesterinen:	13	2	0	0	56	0	1	0	10	0	8
MERCER	0	0			19	0	1	41	0	0	0	7	4	7
MIAMI Mendember Antonia de	0 Mateorita	0 	10 	50	l Maria Manager	0	0	111 	0	2	0	23	9	20
MONROE	0	0	3	6	0	0	0	4	0	0	0	0	9	2
MONTGOMERY	0	0	19 	550	147	15	0	1,562	2	27	0	211	95	2,62
MORGAN	5	2	2	10	0	0	0	20	0	0	0	3	7	4
MORROW	0	0	2	25	2	0	0	131	Û	0	0	2	16	17
MUSKINGUM	0	0		42	0	0	0	138	0	0	0	19	7	20
NOBLE	0		0	16	0	0	<u>(</u>	1	0	0	0	0	2	2
OTTAWA	0	0	ંગ	26	1	0	0	36	0	0	0	0	9	7
PAULÐING	0	0	16	0	0	0	0	21	0	0	0	2	0	3
PERRY	0	0	41	0	0	0	0	46	0	i i	0	6	10	10
PICKAWAY	0	0	0	41	0	0	0	17	0	0	0	6	26	9
PIKE	0	0	0	14	0	0	0	29	0	1	0	6	5	5
PORTAGE	0	2	10	114	0	62	16	95	0	4	7	3	15	32
PREBLE	6	0	5	57	0	0	0	80	0	\mathbf{i}	0	1	2	15
PUTNAM	0	9	14	1	0	0	0	10	0	0	0	0 0	10	4
RICHLAND	0	0	73	20	I.	0	0	172	0		0	37	101	40
ROSS	5	0	6	47	0	0	1	86	0	3	0 0	14	29	19 19
SANDUSKY	0	0	1	29	0	0	0	14	0	0	0		52	10
SCIOTO	0	Ü	2	55	9	0		99	0	0 0	ана на преката селени ()	24 area - 24	,	20 20
SENECA	0		28	13	0	0	0	<u>53</u>	0	0	0	2	36	13
SHELBY	0	3	4	15	12	0	0	61	0 0	0 0			7	11
STARK	0	0	52	178	51		2	767	0	23	<u>,</u>	118	75	1,26
SUMMIT	1	2	105	455	56	42	0 0	780	0 0		0 0	(158) 158	362	1,97;
RUMBULL	8	302	159	16	0	0		72	<u> </u>		8	103	32	70
USCARAWAS	0	2005-0-2009 	47	сночато» Ө	2 2	0 0	1960 7 000-6000 0	:>>>>⊀ 7 :>>≤ 74	0 0	∼:::::≉:::::: 4	0 0	10 3 16	56 56	200
INION		0	4	16		i i i i i i i i i i i i i i i i i i i		48	<u>í</u>	0	i an	10	14	200 200
AN WERT		аналасы О	12 No. 12	serentes 0	994-141-151 9	енененене 0	204.044 2	3433378234 34	90009000000 0	0 0	0 0	10 10	even andreadar	000 menorita
/INTON	0	ંદ	6	s. Č	Ó	۰.	2 0	8	ana kao ina mandra	0	televentaren herreako e	na sun darene	8 2005-2004	7 <u>5</u> 2010
VARREN	0 0	دەرىتەرەن 2	114	21.41879-044 12	анана ()	89998-99 0	0 0		0		0	0	2	2
VASHINGTON	0	ંોં	4	24	ő	្លំ	an a	a an	0 6	0 1944-19	0 	18	93	34(3300
VAYNE	0 0	2352525 	26	19	99989 9 8889 1	ييندين 0	0	31 04	0		0	12		80
VILLJAMS) 0	0	20 5	the second second	dere der einen	200. AN 2000 - C	0 1995-1995-1995	94 2003	 	0 1995 (1995)	0	10 2000-00-00-00-00-00-00-00-00-00-00-00-00	6 	158 ويدينين
VOOD	6:59:55 0	анан у на 0	a ser carrer en	25		0	0	40	<u> </u>	0	0	4	3	78
VYANDOT	0 0		40 0	43 15	1 ****	0 0	0 0	55 10	0 0	4	0 0	9 0	19 12	171 10
TATEWIDE	72	438		6,205	583	7,434		13,129	18	234	19	2,454	3,016	39 36,876

COURTS OF COMMON PLEAS - GENERAL DIVISION ADMINISTRATIVE APPEAL OVERALL CASELOADS 2000

COUNTY	CASES PENDING JANUARY I	NEW FILINGS	REACTIVATIONS AND TRANSFERS	TOTAL CASES	TOTAL TERMIN- ATIONS	CLEARANCE RATE	CASES PENDING DECEMBER 31	CASES PENDING BEYOND TIME GUIDELINES
ADAMS	0	0	0	0	0	shak kar Shak kar	0	0
ALLEN	2	10	0	12	9999999999 9 99999 7	70.0%	Sintelesco#42222 5	0 0
ASHLAND	ĩ	j,	Ő	4	2		2	Ő
ASHTABULA	1 	13 ISBN 13	ениение общество собраниение О	24 24	**************************************	123.1%	8 8	3
ATHENS	8	9	0	17	10	111.1%	7	2
AUGLAIZE	0	3 3	0 0		3	100.0%		0
BELMONT	5	2	0	7	5	250.0%	2	F
BROWN	5		0 0	,	execution (1997) 1	33.3%	7	3
BUTLER	19	20	5	44	24	96.0%	20	6
CARROLL	0]	0]	0	0.0%	1	0
CHAMPAIGN	6		0	9	1	33.3%	8	7
CLARK	7	5	1	13	6	100.0%	7	3
CLERMONT	10	8	0	18	8	100.0%	10	7
CLINTON	1	0	0	1	0	#DIV/0!	1	1
COLUMBIANA	6	14	1	21	18	120.0%	3	0
COSHOCTON	l Contractor and a state of the	0	0	1 		#DIV/0!	0	0
CRAWFORD	1		0	2	J	100.0%	1	0
CUYAHOGA	125	157	19	301	190	108.0%	111	30
DARKE	1	0	0	1	I.	#DIV/0!	0	0
DEFIANCE	l Na second sec	0	0	l Automotor formation in	0	#DIV/0!	the second	
DELAWARE	4	8	0	12	9	112,5%	3	I
ERIE	21	15 Verter dan dan kana dan seber] 1181-1481-1510 - 11910 - 11910 - 11910 - 11910 - 11910 - 11910 - 11910 - 11910 - 11910 - 11910 - 11910 - 11910	37 Maaatrikasia masaa	12 SAGLES SAR POLICES	75.0%	25	11 Sectional Contents
FAIRFIELD	4	4	0	8	6	150.0%	2	0
FAYETTE	8	4	0 1	12	9 2000/2012/2012/2012	225.0%	3 ***************	1
FRANKLIN FULTON	194	319	29 0	542 27	319	91.7% 86.7%	223 14	23 0
GALLIA	12 6	15 7	www.enveloper.com.com.com.com	 13	13 Velocitaria (2000)	80.7%	where the exception of the same	
GEAUGA	5		0 3		6 14	100.0%	7 5	0
GREENE	9	19	I	29	., 16	80.0%	13	6
GUERNSEY	1	12	0 •	13		58.3%	6	0 0
HAMILTON	62	86	4	152	87	96.7%	65	1
HANCOCK	5	4 a	energia interes energia este a tradición 1		4 en	80.0%	6	3
HARDIN	2	1	1	4	3	150.0%	1	0
HARRISON	0	Q	Ü	0	0		0	0
HENRY	2	3	0	5	1	33.3%	4	0
HIGHLAND	8	6	0	14]	16.7%	13	8
HOCKING	J	3	0	4	4	133.3%	0	0
HOLMES	1]	0	2	2	200.0%	0	0
HURON	1	3	0	4	3	100.0%	1	0
JACKSON	0	0	Ð	0	0	-	0	0
JEFFERSON	6	4	0	10	s	125.0%	5	
KNOX	10	15 Contractor (Contractor)	0 1. militaria - Antonio Antonio Antonio A	25	13	86.7%	12	2
LAKE	12	17	1	30	21	116.7%	9	2
LAWRENCE	6 58.09.09.09.09.09.09.09.09.09.09.09.09.09.	2 Verseerseerseers	4 1914-1917-1917-1917-1917-1917-1917-1917-	12 **********	8 	133.3%	4 Alternational de la	0
LICKING	9	13	0	22	16	123.1%	6	0
LOGAN	0	8 2005-2005-2005-2005-2005-2005-2005-2005	l Mistoritzaationa	9 4445000024044	8 6493666666666696666	88.9%	ا محمدة ميدون	0
LORAIN	l	I	0	2		100.0%		0

COURTS OF COMMON PLEAS - GENERAL DIVISION ADMINISTRATIVE APPEAL OVERALL CASELOADS (continued) 2000

COUNTY	CASES PENDING JANUARY I	NEW FILINGS	REACTIVATIONS AND TRANSFERS	TOTAL CASES	TOTAL TERMIN- ATIONS	CLEARANCE RATE	CASES PENDING DECEMBER 34	CASES PENDIN BEYOND TIMI GUIDELINES
LUCAS	46	37	2	85	61	156.4%		6
MADISON	0		89999999999999999999999999999999999999	2	2	100.0%	11.00000000000000000000000000000000000	0 0
MAHONING	26	44		$\bar{\tau}$	49	108.9%	22	
MARION		2 2	0 0	1999, 1999, 1999, 1999 6	1966-1967-1967-1967-1967-1967 5	250.0%	1	
MEDINA	14	9	0	23	12	133.3%	le l	0
MEIGS	4	8.000000000000000000000000000000000000	e an este en el este de la del br>• • • • • • • • • • • • • • • • • • •			87.5%	5	0
MERCER	1	4	0	5	4	100.0%	1	0
ΜΙΑΜΙ			1 1		7	58.3%	6	0
MONROE	0	6	0	6	6	100.0%	0	0
MONTGOMERY	67	55	6	128	82	134.4%	46	20
MORGAN	0	0	0	0	0		0	0
MORROW]	3	, en	5	2	\$0.0%	3	3
MUSKINGUM	1	l.	0	2	0	0.0%	2	1
NOBLE	2	0	0	2	2	#DJV/0!	0	0
OTTAWA	5	4	0	9	5	125.0%	4	i i
PAULDING	1	2	0	3	2	100.0%	1	0
PERRY	1	1	0	2	I.	100.0%	l l	0
PICKAWAY	5	6	0	11	9	150.0%	2	1
PIKE	l	3	0	4	3	100.0%	1	0
PORTAGE	20	17	0	37	15	88.2%	22	6
PREBLE	9	11	0	20	11	100.0%	9	e -
UTNAM	1	0	0	}	1	#DIV/0!	0	0
UCHI.AND	1	6	2	9	6	75.0%	3	0
ROSS	3	3	0	6	3	100.0%	3	0
ANDUSKY	1	0	0	1	- I	#DIV/0!	0	0
сюто	6	3	0	9	5	166.7%	4	1
IENECA		4	0	5	4	100.0%	1	0
HELBY	4	5	0	9	6	120.0%	3	0
TARK	15	43	1	65	46	92.0%	19	0
UMMIT	64	94	21	179	122	106.1%	57	6
RUMBULL	27	25	0	52	17	68,0%	35	14
USCARAWAS	5	L	0	6	4	400.0%	2	ł
JNION	1	t	0	2	2	200.0%	0	0
AN WERT	2	0	1	3	3	300.0%	0	0
/INTON	1	0	0		1	#DIV/0!	0	0
VARREN	9	5	0	14	11	220.0%	3	0
VASHINGTON	2	2	0	4	3	150.0%	1	
VAYNE	t	6	0	7	4	66.7%	3	0
VILLIAMS	2	I	0	3	3	300.0%	0	0
VOOD	5	5	0	10	7	140.0%	3	0
VYANDOT	0	1	0		1	100.0%	0	0
TATEWIDE	960	1,263	115	2,338	1,417	102.8%	921	192

COURTS OF COMMON PLEAS - GENERAL DIVISION ADMINISTRATIVE APPEAL TERMINATIONS

COUNTY	JURY <u>TRIAL</u>	COURT TRIAL	SETTLED OR DISMISSED PRE TRIAL	DIS- MISSAL	FOR WANT OF PROS- ECUTION	MAGI- STRATE	DIVERSION OR ARBI- TRATION	DE- FAULT	UNAYAIL ABILITY OF PARTY	TRANS- FERRED OUT	PRIVATE JUDGE BEFERRAL	BANKRUPTCY STAY/INTER- LOCUTORY APPEAL	OTHER TERMIN- <u>ATIONS</u>	TOTAL TERMIN- ATIONS
ADAMS	0	0	0	0	0	0	0	0	0	0	0	0	0	0
ALLEN	0	3	3 3	0 0	0	0	оналарынанананан О	0 0	0 0	0 0	отрадительного ()	0 0		
ASHLAND	0	1	0	0	0	0	0	0	0	0	0	0	\sim	2
ASHTABULA	0	2	3	3	0	0	0	0	0	0	0	е наласти реконструкций. Ю		16
ATHENS	0	0	1	4	0	0	0	0	0	0	0	0	5	10
AUGLAIZE	0	0	0	1	0	0	0	0	0	0	0	0	2	3
BELMONT	0	0	0	0	0	0	0	0	0	0	0		4	5
BROWN	0	0	0 (m. 1997) - 1997 - 1997 - 1997 - 1997	1	0	0	0	0	0	0	0	0	0	1
BUTLER	0	l I	2	8	0	0	0	0	0		0	0	12	24
CARROLL	0 2006-00-00	0 •••••	() Nacionalizado	0 0000000000	0 41.555-555-55555	0 Veterlesses	0 400-000-000-000-000-000-000-000-000-00	0 	0 	0 Naki da ƙasaran	0 Versitierentis tuer en d	0	0	0
CHAMPAIGN	0	0	1	0	0	0	0	0	0	0	0	0	0	t.
CLARK	0	0	0	1 2022/2022	 	0 252222	0 Analogia di	0 Sectorial	0 11-12-00-00-00	 	0 	0 אמעלאיליינאלטא	3 Antonio anto	6 2011 - 201
CLERMONT	0 0	4	• •		0	0	0	0	0	0	0	0	2	8
COLUMBIANA	0	0 1	0	0	0	0	0 49440444	0 2012-800	0 1935-1935-19	0 40-92-40-00	0 • • • • • • • • • • • • • • • • • • •	0 0	0	0 22222
COSHOCTON	9 0	2000-945 1	3 0	5 0	0 0	0 0	0 0	0 0	0		0	0	8	18
CRAWFORD	ů 0	, 0	0	Ý	ů 0	ő	0		0 0	0	0 *****	0	0 6933860	
CUYAHOGA	0 0	0 0	0 0	118	8888088888 0	0 0	2002/2002/2002 0	0.899.095 0	0 0	<u>بروني</u> 19	0 0	0 2	0 51	190
DARKE	Ő	Š	0	0	Ő	Č.	ò	ŏ	Č.		0	, 0	-74 0	
DEFIANCE	0 0	0 0	, estation () {}	етение 0	6.89848428 0	0 0	ана саластика ()	۵۳۳۵۵ 0	0 0	0 0	-19-19-19-19-19-19-19-19-19-19-19-19-19-	99998699899999 0	2002-200 0	17.55555 0
DELAWARE	0	2	s.		0	0	0	0	0		, o	Ő	ŏ	<u>,</u>
ERIE	0	0	6	2	0	0 Û		ананана ()	0	0 0	0 0	0 0	1994 - 1995 - 1995 - 4	12
FAIRFIELD	0	0	0	2	0	0	0	0	0	0		0	4	6
FAYETTE	0	0	3	6	0	0	0	0	0	0	0	0	0	9
FRANKLIN	0	0	24	66	2	95	0	8	0	13	0	8	103	319
FULTON	0	0	12	1	U	0	0	0	0	0	0	0	0	13
GALLIA	0	2	3	1	0	0	0	0	0	0	0	0	0	6
GEAUGA	0	3	3	0	1	0	0	0	0	2	0	0	5	14
GREENE	0	0	1	6	0		0		0		0	0	6	16
GUERNSEY	0 (1995): 1995	0 	0 020000000000000000000000000000000000	2	0	0 exalations:	0 11.11.11.11.11.11.11.11.11.11.11.11.11.	0	0	0	0	0	5	7
HAMILTON	0	- - -	51	ંંડ	6	10	0	ા	0	2	0	0	13	87
HANCOCK	0 >>>	0 2010-00-00-00	2 Second Second	2 assistation	0 Alakokateka	0 Mederadaka	0 Sastalaas	0 National Second	0 1.1.1.1.1.1.1.1.1.1.1.1.1.1.1.1.1.1.1.	0 	0 Anticipation of the set	0 ••••••••••••••••••	0 	4
HARDIN HARRISON	0		0	0		0	0	0	0	0	0	0		3
HENRY	0 0	0 0	0 0	0	0	0 2000	0 	0 64246	0 Sistem Querral	0 	0 849-849-849	0 1945 (1945)	0 Maski 2 400-	0
HIGHLAND	0 0	<u>000000</u> 000000000000000000000000000000	U ()	<u>ا</u> ا	0 0	0 0	0 0	0	0	0	.	0	0	
HOCKING	Ö	0	0	2	ana amin'ny sora-a-	00.000.000	0	0 6	0 	0	0 2010	0	0 2005-2007	
HOLMES	0	0 0	0	2 2	0 0	0 0	u 0	0 0	0 Đ	0 0	0 0	0 0	2	4 2
HURON	0	0	, I	Ĩ	0	0	ŏ	Ŏ	ő	0	0 0	ő	0 1	enananana a
JACKSON	скостора ()	0 0	0	0 0	0	скаржал 0	на селона селото на О	0 0	0 0	0 0	0 0	ана 2008 О	0 0	0 0
JEFFERSON	O	0	Õ	2	Ő	<u> </u>	Ő	O	ů 0	0	ů.	0	ં	Ś
KNOX	0 0	0	8 8	ононалтын 3	0 0	0 0	oriente en	0 0	0 0	оналасана О	0 0	нанана Масала 0	2 2	13
LAKE	0	2		6	0	0	0	ંતું જે	Ō	2	Ő	Ő	9	21
LAWRENCE	0	0	0	4	0		0	асынд алар 3	0 0	0	osta Declary da antes O	0 0		******* 8
LICKING	0	0	1	5	0	l I	0	(1)	0	0	0	0	6	16
LOGAN	0	4	1	0	0	0	0	0	0	0	0	0	3	8
LORAIN	0	0	0	0	0	0	0	0	0	0	0	0	I	

COURTS OF COMMON PLEAS - GENERAL DIVISION ADMINISTRATIVE APPEAL TERMINATIONS (continued) 2000

COUNTY	JURY TRIAL	COURT TRIAL	SETTLED OR DISMISSED PRE TRIAL	DIS- MISSAL	FOR WANT OF PROS- ECUTION	MAGI- STRATE	DIVERSION OR ARBI- TRATION	DE- FAULT	UNAVAIL- ABILITY <u>OF PARTY</u>	TRANS- FERRED <u>OUT</u>		BANKRUPTCY STAY / INTER- LOCUTORY <u>APPEAL</u>		TOTAL TERMIN <u>ATION</u>
LUCAS	0	0	6	9	3	0	0	0	0	0	0		42	6
MADISON	0	2	0	0	0	0	0	0	0	0	Ð	0	0	
MAHONING	0	0	3	8	0	12	0	0		17	0		1	
MARION	0	0	1	1	1	0	0	0	0	0	0	0	2	
MEDINA	0	0	7	1	2	1	0	0	0	0	Ó	1	0	1.
MEIGS	0	1	1	5	0	0	0	0	0	0	0	0	0	
MERCER	0	0	0	0	i	0		0	0		0	0		
ΜΙΛΜΙ	0	1	0]	0	0	0	0	0	0	0	0	5	
MONROE	0	0	2	0	0	0	0	0	0	0	0	0	4	
MONTGOMERY	0	0	9	19	4	13	0	28	0	4	0		4	8
MORGAN	Ő	0	0	0	0	0	0	0	5 ()	0	0	0	0	
MORROW	0		0 0	0	0 0	0	0			nana serena nan I	0	0 0	анын алын ()	sadana mada A
MUSKINGUM	0	0	0	0	0	0	0	0	0	0	0	0	0	
NOBLE		0 0	0	1 	0 0	-1999-1999 0		0 0		ноторияны ()	0 0	анынанан тороор О	9999999999 	yeyneyneyy 2
OTTAWA	0	0	i a come de la come de	-	<u>,</u>) 0	Ő	0	0	0	Ő	0	3	
PAULDING			0 0	2000-000 ()	20000000 2 0000 	0 0	0	88999 <u>8</u> 89 0	0 0	ежение 0	0 0	0 0	0 0	2800-2808/2 2
PERRY	Ő		se i	, j	0	0	Ő	ò	ő	Ő	ů	Ő	ó	
ICKAWAY	0	0 0	848777804,680) I	≪≪≪% 6	0 0	0 0	0 0	ः 1	0 0	0 0	0 0	0 0	1 1	88888 1
PIKE	ŏ	0	0	Š	Ő	0	0	0	Ő	Š.	Š.	Ű	2	
PORTAGE	0 0		0	2	0 0	يوري 0		- <u>4</u> -5-5-5 1	0 0	9499999 0	0 0	0	ter en	
REBLE		construction and the	se se los secolos das	3	anto Paralante a	www.exectory.com	na tha an	saanaaan	seen and the second	e internet and an	endertaussassere a	en en seu en desetues	i ا مهندون	en e
*****	2		2	and a second second	0	0	0	0	0		0	0	0	
PUTNAM	0 2000	1 2000/200	0 	0 2000-000-000	0	0 	0 2015-2016-2016	0 10000000	0 	0 6464666	0 25222222	0 2020-2020-2020-2020-2020-2020-2020-20	0 *****	: ::::::::::::::::::::::::::::::::::::
UCHLAND	0	0		0	0	0	0	0	0	0	0	0	2	
ROSS	0	1 ********	1 (1)(2)(2)(2)(2)(2)(2)(2)(2)(2)(2)(2)(2)(2)	0 	0 *******	0 2010-1020-0	0 	0 444444	0 1995-1995-1995-1995	0 Secolasie	0 Nasaasaa 2000	0 9248468920245	1 @@@@@@@@@	9 2000-000
SANDUSKY	0	<u> </u>	0		0	0	0	0	0	0	0	0	0	
SCIOTO	0 Second	0 2000-000	0 8488888893036848	 	0 224-24-222	0 %%%%%%%%%	0 	0 Marenalised	0 	0 	0 Servisario (Serv	0 	4 ********	<u>2</u> Geresser
SENECA	0	0		0	0	0	0	see je	0	0	0	0	2	4
SHELBY] ********	0 400000000000000000000000000000000000	3 2000/2004/2004	0 Antorination	0 advezetnejetnejet	0 Aravastarat	0 •••••••••••••••••	0 ••••••••••••	0 hanneristeritetete	0 2000-000-0	0 2022/00/2022	0 	2 	6 2014/2014
STARK	1	l.	8	6		0	0	0	0	3	0	2	24	46
SUMMIT	0 2000/2000	[] Severance	8	33	() 2423 (2423) (2423)	7 Savaseteixes	0 	0 	0 •••••••••••••••	10 	0 2000-000-000-000-00	2 Sistematic Directs	51 2007 - 2007 - 2007	122
RUMBULL	0	2	9		0	0	0	0	0	2	0	0		1
TUSCARAWAS	0	0 Maarotooloo	0 ***************	0 •••••••••••	0 0-1440-1440-1440-1440	0 1944 - 1997 - 1944 - 1944 - 1944 - 1944 - 1944 - 1944 - 1944 - 1944 - 1944 - 1944 - 1944 - 1944 - 1944 - 1944	0	0	0 	0	0 ••••••••••••••••••••••••••••••••••••	0 1000 - 1000 - 1000 - 1000 - 1000 - 1000 - 1000 - 1000 - 1000 - 1000 - 1000 - 1000 - 1000 - 1000 - 1000 - 1000	4	4
INION	0	0		1	0	0	0	0	0	0	0	0	0	2
AN WERT	0	0	ا د میراند در میروند ا	0	0	0	0	0	0	0	0	0	2	3
/INTON	0	0	1	0	0	0	0	0	0	0	0	0	0	
VARREN	0	4	2	+	0	0	0	0	0	0	Ó	0	4	11
VASHINGTON	0	0	0	1	0	0	0	0	0	्रा	0	0	1	्र
VAYNE	0	1	1]	0	0	0	0	0	0	0	0	1	4
VILLIAMS	0	1	0	0	0	0	0	0	0	0	0	0	2	3
WOOD	0	ł	0	3	0	0	0	0	0	0	0	0	3	7
WYANDOT	0	0	0	0	0	0	0	0	0	0	0	0	1	1
TATEWIDE	4	62	210	369	24	140	I	48	1	83	0	19	456	1,417

COURTS OF COMMON PLEAS - GENERAL DIVISION COMPLEX LITIGATION OVERALL CASELOADS 2000

<u>COUNTY</u>	CASES PENDING JANUARY 1	NEW <u>FILIŅGS</u>	REACTIVATIONS AND TRANSFERS	TOTAL <u>CASES</u>	TOTAL TERMIN- <u>ATIONS</u>	CLEARANCE RATE	CASES PENDING <u>DECEMBER 31</u>	CASES PENDING BEYOND TIME GUIDELINES
ADAMS	0	j	0	0	0		j.	0
ALLEN	1	0	0	1	ł	-	0	0
ASHLAND	0	0	2	2	2	100.0%	0	0
ASHTABULA	2	0	0	2	2	- 10 - 10 - 10 - 10 - 10 - 10 - 10 - 10	0	0
ATHENS	1	0	2	3	1	50.0%	2	0
AUGLAIZE	1	0	0	}	I	u u	0	0
BELMONT	- 5	0	0	5	1		4	0
BROWN	0	0	0	0	0	-	0	0
BUTLER	0	0	2	2	0	0.0%	2	0
CARROLL	0	0	0	0	0	-	0	0
CHAMPAIGN	0	0	0	0	0		0	0
CLARK	1	0	2	3	2	100.0%	1	0
CLERMONT	0	0	0	0	0		0	0
CLINTON	0	0	1	1	0	0.0%	I	0
COLUMBIANA	1	0	0	1	I		0	0
COSHOCTON	0	0	0	0	0	-	0	0
CRAWFORD	0	0	0	0	0		0	0
CUYAHOGA	14	0	17	31	16	94.1%	15	3
DARKE	0	0	1	1	1	100.0%	0	0
DEFIANCE	0	0	0	0	0	-	0	0
DELAWARE	0	0	0	0	0		0	0
ERIE	0	0	0	0	0	-	0	0
FAIRFIELD	0	0	1		1	100.0%	0	0
FAYETTE	0	Ö	0	0	0	<u>ــــــــــــــــــــــــــــــــــــ</u>	0	0
FRANKLIN	27	0	20	47	18	90.0%	29	2
FULTON	0	0	0	0	0	-	0	0
GALLIA	1	0	0	1	1		0	0
GEAUGA	0	0	0	0	0	-	0	0
GREENE	1	0	0		0			0
GUERNSEY	3 2019-00-00-00-00-00-00-00-00-00-00-00-00-00	0	13 11 Million - Andrew States and Andrew States	16	8	61.5%	8	0
HAMILTON	1	0	12	19	13	108.3%	6	
HANCOCK	0	0	0 1717 - Andrewski Alexandria († 1717)	0 Anterest estimates and	0	-	0	0
HARDIN	0	0	0	0	0		0	0
HARRISON	0 2011 - 100 - 100 - 100 - 100 - 100 - 100 - 100 - 100 - 100 - 100 - 100 - 100 - 100 - 100 - 100 - 100 - 100 - 10	0 Autor a transmission and a sub-	0 11.54 (11.55 (11.55 (11.55 (11.55 (11.55 (11.55 (11.55 (11.55 (11.55 (11.55 (11.55 (11.55 (11.55 (11.55 (11.55	0	0	- Pite menses titlet energietet ter sitte	0	0
HENRY	0	0	0	0	0		0	0
HIGHLAND	0	0 ••••••••••••••••••••••••••••••••••••	0 	0 1945-144 (1945-1945)	0 	ے۔ محمد میں محمد میں کہ اور	0	0
HOCKING	0	0	0	0	0		0	0
HOLMES	0	0 2000-00-00-00-00-00-00-00-00-00-00-00-00	0 	0 The former than Wester or a	0 	- 	0	0
HURON	0	0	1		l	100.0%	0	0
JACKSON	0 600-00-00-00-00-00-00-00-00-00-00-00-00-	0 ************************************	0 restantes al atendes and states a	0	0 	ند. مراجع المراجع ا	0	0
JEFFERSON	0	0	0	0	0		0	0
KNOX	0 10-4-10-10-10-10-10-10-10-10-10-10-10-10-10-	0 800000000000000000000000000000000000	0	0 A 45 45 45 45 45 45 4	0 An sea trata e presidente	ے۔ ان میں میں میں کو	0	0
LAKE	0	0	0	0	0		0	0
LAWRENCE	0) נורבים התומידים	0 Anterna per per de la competencia de la	0 	0 Section of conductors of	الد. من المحمد المحم	0	θ
LICKING	0	0	0	0	0		0	0
LOGAN	ا	0	2 איז איז איז איז איז איז איז איז איז איז	3 	0 National Anna Anna Anna Anna Anna Anna Anna A	0.0%	3	0
LORAIN	3	0	0	3	2		1	

COURTS OF COMMON PLEAS - GENERAL DIVISION COMPLEX LITIGATION OVERALL CASELOADS (continued)

COUNTY	CASES PENDING JANUARY 1	NEW FILINGS	REACTIVATIONS AND TRANSFERS	TOTAL CASES	TOTAL TERMIN- ATIONS	CLEARANCE RATE	CASES PENDING DECEMBER 21	CASES PENDL BEYOND TIM
LUCAS	JANUART 1 37	New Alter States	77	114	den alle and a second	<u>RATE</u> 7.8%	DECEMBER 31	<u>GUIDELINF.</u> 0
MADISON	57 0	0 0	м 0	4) 	6 0	1.0%	108 0	0 0
MAHONING	ů O	0	0	ő	Ő		0	0
MARION	0	9 0	0	0 0	0 0		0 0	9 0
MEDINA	Ő	0	ů.	ů 0	ů l		0	ů.
AEIGS	0	0	394-3624 (ACC 2 754/9494) 1	1 - 1999-1999 1	446844444444 0	0.0%		0
ÆRCER	Ő	Ó	0	0	0 0			ů.
AIAMI	0	0 0	1999-1999-1999-1999-1999-1999-1999-199	1 1	6 0	0.0%	2002 (1000) (1000) 1	·20.5 07566666666 0
AONROE	Ő	ů.	0	0	0		0	ŏ
IONTGOMERY	7	0 0	88499999999999999999999999999999999999		4 active and the second	400.0%	4 second	2 second
IORGAN	0	0	, O	0	0		0	$\tilde{\overline{0}}$
IORROW	1	0 s	0	29.404-94.468899 1	она (1999). О			- 1 III
AUSKINGUM	0	, D	0	0	0		0	0
IOBLE	0	0 0	0	00000000000000000000000000000000000000	0 0		0 1	0 0
TTAWA	2	0	2	4	\hat{i}	100.0%	2	Ő.
AULDING	0	0 0		esetesetesetesetesetesetesetesetesetese			0	0 0
ERRY	0	0	0	0	0		0	0
ICKAWAY	0	0		1. 167-1444-1414 	0	0.0%	e en spectra protectar de la composition I	
KE	0	0	0	0	0		0	0
ORTAGE	0	0	0	0 0	0	an de résidences de la construction de la construcción de la construcción de la construcción de la construcción H	0	0 0
REBLE	0	0	0	0	0		0	0
UTNAM	0	0	0	0	0	- 	0	0 0
ICHLAND	0	0	0	0	0		0	0
OSS	l	0	2	3	2	100.0%	l	0
ANDUSKY	Q	0	0	0	0		0	0
CIOTO	J	0]	2	0	0.0%	2	0
eneca	0	0	0	0	0		0	0
HELBY	1	0	0		1 1		0	0
TARK	0	0	1	i i i		100.0%	0	0
UMMIT	2	0	0	2	2	•	0	Û
RUMBUILI.	4	0	3	7	2	66.7%	5	0
JSCARAWAS	0	0	0	0	0	-	0	0
NION	0	0	0	0	0		0	0
AN WERT	0	0	0	0	0		0	0
INTON	0	0	0	0	0		0	0
ARREN	0	0	Ð	0	0	-	0	0
ASHINGTON	0	0	0	0	0		0	0
AYNE	0	0	0	0	0		0	0
ILLIAMS	0	0	0	0	0		0	0
000	0	0	1		0	0.0%	1	0
YANDOT	0	0	0	0	0		0	0
ATEWIDE	125	0	167	292	92	55,1%	200	10

COURTS OF COMMON PLEAS - GENERAL DIVISION COMPLEX LITIGATION TERMINATIONS 2000

COUNTY	JURY <u>TRIAL</u>		SETTLED OR DISMISSED <u>PRE TRIAL</u>	DIS- <u>MISSAL</u>	FOR WANT OF PROS- <u>ECUTION</u>	MAGI- <u>STRATE</u>	DIVERSION OR ARBI- <u>TRATION</u>	DE. <u>FAULT</u>	UNAVAIL ABILITY <u>OF PARTY</u>	TRANS FERRED <u>OUT</u>	PRIVATE JUDGE <u>REFERRAL</u>	BANKRUPTCY STAY/INTER- LOCUTORY <u>APPEAL</u>	OTHER TERMIN- <u>ATIONS</u>	TOTAL TERMIN <u>ATHONS</u>
ADAMS	0	0	0	0	0	0	0	0	0	0	0	0	0	0
ALLEN	1	0	0	0	0	0	0	0	0	0	0	0	0	1
ASHLAND	0	0	0	0	0	0	0	0	0	0	0	0	2	2
ASHTABULA	0 2000 - 100 - 100 - 100 - 100 - 100 - 100 - 100 - 100 - 100 - 100 - 100 - 100 - 100 - 100 - 100 - 100 - 100 - 100	0	 ************************************	0	0 	0	0	0	0	0	0	0	<mark>ا</mark> مەمەمەمەمەمەمەم	2
ATHENS	0	0	0		0	0	0	0	0	0	0	0	0	1
AUGLAIZE	0	0	1 >>>>>>>>>>>>>>>>>>>>>>>>>>>>>>>>>>>>	0 	0 	0	0 Availate de la composition de la compos	0	0 a destructor Alexand	0 	0 	0 	0 1215-1215-1215-1215-1215-1215-1215-1215	1
BELMONT	0	0	0	0	0	0		0	0	0	0	0	0	1
BROWN	0 2015:10:2010	0 	0 •>>>>>>>>>>>>>>>>>>>>>>>>>>>>>>>>>>>>	0 -terretakente ka	0 4 4 1 2 1 4 1 4 1 4 1 4 1 4 1 4 1 4 1 4	0 1944 - 1944 1	0 1946-1944 - 1947 - 1947 - 1947 - 1947 - 1947 - 1947 - 1947 - 1947 - 1947 - 1947 - 1947 - 1947 - 1947 - 1947 - 1	0 	0 2011-00-00-00-00-00-00-00-00-00-00-00-00-	0 	0 Vacantination	0 איז אלאלאלא לא אלא אלא איז איז איז איז איז איז איז איז איז אי	0 2015 - 2017 - 2017	0 തക്കാരം ത
BUTLER	0	0	0	0	0	0	0	0	0		0	0	0	0
CARROLL	0 2012-0012	0 19.00000000000000000000000000000000000	0 2013-2013-2013-2013	0 Mistania	0 2000-000-000	0 •••	0 ::::::::::::::::::::::::::::::::::::	0 Alexanda	0 1010-00-00-00	0 2010-000-000-000-000-000-000-000-000-000	0 000000000000000000000000000000000000	0 x & x & X & X & X & X & X & X & X & X &	0 2010-000-000-000-000-000-000-000-000-000	0 Contractor
CHAMPAIGN	0	0	0	0	0	0	0	0	0	0	0	0	0	•
CLARK	0 555-55555	0 0000-000-00	0 	ן הבינאנאנאני	0 2005-0-0-0-0-0-0-0-0-0-0-0-0-0-0-0-0-0-0	0 	0 	1 #########	0 1915-1916-1917	0 4.444.0546966	0 אייפלעלילאי (גראיאי	0 1.5555 AN L (1.555) AN AN AN AN	0 1945-1945-1945	2 مەرەمەردىيە
CLERMONT	0	0	0	0	0	0	0	0	0	0	0	0	0	0
CLINTON	0 ******	0 2008-6002	0 	0 2000-000	0 ********	0 9550 6 6556	0 00-00-00-00	0 1995-1995	0 ::::::::::::::::::::::::::::::::::::	0 2422 (242)	0 11.5444.55	0 1943-1949-1944	0 2015-2015	0 Haromele
COLUMBIANA	0	0	I	0	0	0	0	0	0	0	0	0	0	
COSHOCTON	0 *********	0	0 1955-1955-1955	0 NGR 2000	0 000000000000000000000000000000000000	0 	0 (2010)2020-002020	0 2000-0000	0 Cerimentationer	0 1965-1966-1966	0 1950 - 1955 - 1955 - 1955 - 1955 - 1955 - 1955 - 1955 - 1955 - 1955 - 1955 - 1955 - 1955 - 1955 - 1955 - 1955	0 National Anna Alaman	0 Presidente de Caral	0 arressara
CRAWFORD	0	0	0	0	0	0	0	0	0	0	0	0	0	0
CUYAHOGA	 2008-2008	0 2014 - 100	0 24424-2423-242	13 2020-02	0 2010-000-000-000-000-000-000-000-000-000	0 1914-1914	0 19-44-5-19-19-19-19-19-19-19-19-19-19-19-19-19-	0 	0 Weinter einen	1 	0 	0 2014 - 500 Alberton Alberton	ן הינהיה ההיה	16 (38:0-24:0-24
DARKE	0	0	0	0	0	0	0	0	0	0	0	0	1	1
DEFIANCE	0 ::::::::::::::::::::::::::::::::::::	0 1944-1945	0 1855 (1855)	0 	0 1995-1995-1995-1995	0 Alexandra - Alexandra	0 «////////////////////////////////////	0 (11)	0 Nanal Marketor (M	0 	0 ••••**	0 Anto a Deve Satelancia	0 	0 2000-00
DELAWARE	0	0	0	0	0	0	0	୍ତ୍	0	0	0	0	્રેડ્ડ	•
ERIE	0 40644244	0 XXXXXXXXXXX	0 1994 - 1994 - 1994 - 1994 - 1994 - 1994 - 1994 - 1994 - 1994 - 1994 - 1994 - 1994 - 1994 - 1994 - 1994 - 1994	0 1443-1440	0 	0 **********	0 2005-00-00-00	Ü Artiko Karlan	0 1100-1210-1210	0 Sectors as a sector	0 	0 National Activity of State	0 	0 Alexandra
FAIRFIELD	0	0	0	0	1	0	0	0	0	0	0	0	0	
FAYETTE	0 *******	0 National Anna	0 Alterated (12) Alteration	0 	0 Selecterezeter	0 Sentimetros	0 2005-2005-2005	0 	0 20-00-00-00-00-00-00-00-00-00-00-00-00-0	0 517455-8425-9	0	0 2000-0000-000-000	0 808833938	0 - 1995-1995
FRANKLIN	0		3	9	0	0	0	3	0	0	0	2	0	18
FULTON	0	0 2000-200	0	0 *******	0	0 2002-000	0 2015-10-10-10-10-10-10-10-10-10-10-10-10-10-	0 2005200	0 Valgestvegelies	0 42664682075	0 2003-2002-02	f) Salitation (Salitation (Salitation (Salitation (Salitation (Salitation (Salitation (Salitation (Salitation (Sal	0	0 •//-666-22
GALLIA	0	0	1	0	0	0	0	0	0	0	0	0	0	
GEAUGA	0 	0 852889269	0 	0 Alexander	0 ::::::::::::::::::::::::::::::::::::	0 	0 (1995): 1995): 1995): 1995): 1995): 1995): 1995): 1995): 1995): 1995): 1995): 1995): 1995): 1995): 1995): 1995	0 Nicadation	0 2000-000-000-000	0 Azerotek	0 Alexense (2014)	0 1944-1944-1944	0 *********	0 4544444
GREENE	0	0	0	0	0	0	0	0	0	0	0	0	0	0
GUERNSEY	0 2000-000	0 • • • • • • • • •	0 	2 	0 4482844	0 ::::::::::::::::::::::::::::::::::::	0 **\$****\$2**	0 	0 2000-02-02-0	4 	0 0000000000	0 2013-00-00-00-00-00-00-00-00-00-00-00-00-00	2 5555555,555	8 12466-124
HAMILTON		0	11	0	0	0	0	0	0	0	•	0	e de la companya de l	<u></u>
HANCOCK	0	0 2000-200	0	0 1880-1885	0 	0 ~~~~~~~~~~~~~~~~~~~~~~~~~~~~~~~~~~~~	0 Na diserta de c	0 :::::::::::::::::::::::::::::::::::	0 Attackie (1995)	0 Sinaacii	0 	0 Sastanasterizatesi	0	0 1283-2582
HARDIN	0	0	0	0	0	0	0	0	0	0	0	0	0	0
HARRISON	0	0 ********	0 2000-00-00-00-00-00-00-00-00-00-00-00-00	0	0 *********	0 2015-2015	0 2012-1-1-1-1-1-1-1-1-1-1-1-1-1-1-1-1-1-1	0 2020-002-00	0 67655-6556	0 1922-1926-0	0 2012-2012-2012	0 2010-2010-2010-2010-2010-2010-2010-201	0 68-28-26	0 1995/1995
HENRY	0	0	0	0	0	0	0	0	0	0	0	0	0	0
HIGHLAND	0 Sectorization	0 2010-000	0	0 2000	0	0 2012-000	0 2012/2012/2012	0 *** * ****	0 (1455)-4654-5	0 1945,244	0 Norsectory	0 1995 - 1995 - 1995 - 1995 - 1995 - 1995 - 1995 - 1995 - 1995 - 1995 - 1995 - 1995 - 1995 - 1995 - 1995 - 1995	0 555,655,655	0
HOCKING	0	0 - S	0	0	0	0	0	0	0	0	0	0	0	
HOLMES	0	0 2005-200	0	0 	0	0	0 6450000000	0 1995-2019	0 1995-1995	0 1935-1935-193	0 1945,965,965,965	0 A-535-5552(1855)	0 *********	0 9755555
HURON	0	0	0	0	0	0	0	0	0	0	0	0		
JACKSON	0	0 Sectors	0 0	0 2010-201	0	0	0 2015-2012-2010	0 2006-002	0 2000-000	0 6666666	0 	0 (1993) (1995)	0 2016-6405	0 4666688
JEFFERSON	0	0		0	0	0	0	0	0	0	0	0	0	0
KNOX LAKE	0	0 6	0 0	0	0	0 ഗഗ്ഹം	0 100000	0 1990-1990	0	0 0	0 0	0 0	0 0	0 6
	a de la composición de las	0		0	0	0	0	0	0		en de la conserve	0	a standard strangers	0
LAWRENCE	0	0 6	0	0	0	0 *******	0	0 552-55	0	0 	0 6	0 2000 - 2000	0 8	0 2000
	0	0	0	0	0	0	0	0	0	0	0	0	0	0
LOGAN	0 898488	0	0	0	0 2005	0 25252	0	0 9795555	0 204924944	0 Verifieration	0	0 (11)	0	0
LORAIN		0	1	0	0	0	0	0	0	0	0	0	0	2

COURTS OF COMMON PLEAS - GENERAL DIVISION COMPLEX LITIGATION TERMINATIONS (continued) 2000

COUNTY	JURY <u>TRIAL</u>		SETTLED OR DISMISSED <u>PRE TRIAL</u>	DIS_{γ}	FOR WANT OF PROS- <u>ECUTION</u>	MAGI- SIRATE	DIVERSION OR ARBI- TRATION	DE- EAULT	UNAVAIL- ABILITY OF PARTY	TRANS- FERRED OUT	PRIVATE JUDGE REFERRAL	BANKRUPTCY STAY/INTER- LOCUTORY APPEAL	OTHER TERMIN- ATIQNS	TOTAL TERMIN- ATIONS
LUCAS	0	0	2		0	0	0	0	0		0	2	0	6
MADISON	, 1993, 1997, 1997 0	0 0	0		0 0	0	0 0	0 0	0	0 0	0 0	onio 2000 0,000 0,000 0,000 0,000 0,000 0,000 0,000 0,000 0,000 0,000 0,000 0,000 0,000 0,000 0,000 0,000 0,000 0		0
MAHONING	0	0	0	0	0	0	0	0	0	0	0	0	0	0
MARION	0	0	0	0	0	0	0	0	0	0	0	Û	Û	0
MEDINA	0	0	0	0	0	0	0	0	0	0	0	0	0	0
MEIGS	0	0	0	0	0	0	0	0	0	0	0	0	0	0
MERCER	0	0	0	0	0	0	0	0	0	0	0	0	0	Û
MIAMI	0	0	0	0	0	0	0	0	0	0	0	0	0	0
MONROE	0	0	0	0	0	0	0	0	0	0	0	0	0	0
MONTGOMERY	7 0	0	1 	2	0	0	0	0	0	0	0	0 A defense of a classification of the second secon	l Sentetas anti-formeti	4
MORGAN	0	0	0	0	0	0	0	0	0	0	0	0	0	0
MORROW	0 	0	0 • 1917 - 1917 - 1917 - 1917 - 1917 - 1917 - 1917 - 1917 - 1917 - 1917 - 1917 - 1917 - 1917 - 1917 - 1917 - 1917	0	0 5155-1555 - 26 - 26 - 26 - 26 - 26 - 26 - 26 -	0 	0	0 	0 	0 Ariania (1997)	0 	0 24.2553555555555555555555555555555555555	0 	0
MUSKINGUM	0	0	0	0	0	0	0	0	0	0	0	0	0	0
NOBLE	0 Netaketak	0 Xác sá sa Xá	0 Maria de cala terra	0 Sectoreday	0 Historia de Carlos	0 1.1111	0 :::::::::::::::::::::::::::::::::	0 2000-000	0 Nastadorialista	0 	0 - 1911 - 1915 - 19	0 2010-00-00-00-00-00-00-00-00-00-00-00-00-	0 1000-000-000	0 Nastinana
OTTAWA	0	0		0	0	0	0	0	0	0	0	0		2
PAULDING	0 Sebadas	0 ರ್ಷಕರ್ಷಣ	0 2002/2002/2002	0 Sectoria	0 National Science (1997)	0 ೧೯೯೯	0 2010-1020	0 225,262,672,6	0 	0 1994-1994	0 545555555	0 6468866666666666	0 2400-240	0 1206555555
PERRY	0	0	0	0	0	0	0	0	0	0	0	0	0	0
PICKAWAY	0 	0 1966-1967	0	0 2000-200	0	0	0	0 ******	0 0	0	0 2010-00-00-00-00-00-00-00-00-00-00-00-00-	0	0 00464032403	0
PIKE	0	0	0	0	0	0	0	0		benefit en la sur la	0	0	0	0
PORTAGE PREBLE	0 1990 - 1990	0 0	0 0	0	0 0	0 0	0 0	0 0	0 O	0 0	0 0	0 0	0 0	0
PUTNAM	0) 0	·‱::•:::•:::• 0	90590544555 0	ःःः 0	9-9-9-9-9-9- 0	₩\$\$\$\$\$ 0	« <u>P</u> aceana) 0	998899 0	0800889 9 409 0	0 0	0 0	8888 8888 0	8888888 0	9 0 0
RICHLAND	0	- o	ŏ	ŏ	ő	ŏ	Š.	0	0	0	ů 0	Ő	0	Ő
ROSS	сах хо Ч скі- 0	0 0 0	996 % -9929-996 	92990 % : 1	0 0	98602649 0	0 0	0 0	0 0	0 0	0	0 0	944032 9 44 0	2 ::::::::::::::::::::::::::::::::::::
SANDUSKY	៍ំំ	Č.	Ó	0	ŏ	ò	Ď	200 0	Ó	a de la comercia de la Comercia de la comercia de	ŏ	0	ů 0	ō
SCIOTO	0 0	•#2022494 0	0 0	438-03-00-0 0	салаасынан 0		o - 1995 - 1995 - 1995 - 1995 - 1995 - 1995 - 1995 - 1995 - 1995 - 1995 - 1995 - 1995 - 1995 - 1995 - 1995 - 1 1995 -	0 0	0 0	0 0		0 0	•********** 0	0
SENECA	Õ	0	0	0	0	0	0	0	<u>,</u>	ō	0	Ō	0	0
SHELBY	0 0	0 0	0 0		• • • • • • • • • • • • • • • • • • •	0		-000-00-04-0 	0 0	0 0	0 0		ороналарияния ()	
STARK	0	0	te de la compañía de	0	0	0	0	0	0	0	0	0	0	
SUMMIT	0	U	0	0	0	0	0	Ð	0	0	0	0	2	2
TRUMBULL	0	0	0	0	0	0	0	0	0	2	0	0	0	2
TUSCARAWAS	0	0	0	0	0	0	0	0	0	0	0	0	0	0
UNION	0	0	0	0	0	0	0	0	0	0	0	0	0	0
VAN WERT	0	0	0	0	0	0	0	0	0	0	0	0	0	0
VINTON	0	0	0	0	0	0	0	0	0	0	0	0	0	0
WARREN	0	0	0	0	0	0	0	0	0	0	0	0	0	0
WASHINGTON	0	0	0	0	Q	0	0	0	0	0	0	0	0	0
WAYNE	0	0	0 V estato attrativa teras	0	0	0	0	0	0	0	0	0	0	0 A wester at sector
WILLIAMS	0	0	0	0	0	0	0	0	0	0	0	0	0	0
WOOD	0 2005-00-00	0 	0 Nartus veis frances	0 	0 	0 V 1. 1. 1. 1. 1. 1. 1. 1. 1. 1. 1. 1. 1.	0 •••••••	0 2030-000-0	0 A restationer au	0 2006-00-000	0 2004-000-000-000-000-000-000-000-000-000	0 	0 1000-000-000-000-000-000-000-000-000-0	0
WYANDOT	0	0	0	0	0	0	0	0	0	0	0	0	0	D
STATEWIDE	4	1	25	30	1	0	I	5	0	8	0	4	13	92
88														

COURTS OF COMMON PLEAS - GENERAL DIVISION OTHER CIVIL OVERALL CASELOADS

<u>COUNTY</u>	CASES PENDING JANUARY I	NEW <u>FILINGS</u>	REACTIVATIONS AND <u>TRANSFERS</u>	TOTAL <u>CASES</u>	TOTAL TERMIN- ATIONS	CLEARANCE RATE	CASES PENDING DECEMBER 31	CASES PENDING BEYOND TIME GUIDELINES
ADAMS	24	128	0	152	118	92.2%	34	i i i i i i i i i i i i i i i i i i i
ALLEN	121	242	18	381	229	88.1%	152	5
ASHLAND	45	85	0	130	111	130.6%	19	9
ASHTABULA	270	303	25	598	336	102.4%	262	18
ATHENS	104	262	3	369	265	100.0%	104	4
AUGLAIZE	16	52	0	68	52	100.0%	16	0
BELMONT	138	225	15	378	220	91.7%	158	9
BROWN	174	121	0	295	78	64.5%	217	83
BUTLER	662	827	18	1,507	872	103.2%	635	20
CARROLL	19 Automatica de la companya de la comp	31	0	50	29	93.5%	21	0
CHAMPAIGN	75	78	9	162	88	101.1%	74	10
CLARK	259	364	52 	675 ////////////////////////////////////	332	79.8%	343	49
CLERMONT	453	557	15	1,025	552	96,5%	473	143
CLINTON	87	99	 	187 	111 	111.0%	76	15
COLUMBIANA	159	302	16	477	303	95,3%	174	3
COSHOCTON	35	121	4 1970	160	140 Generation estation and a sector	112.0%	20	0 4 45. 134 5-46. 141 141 141 141 141 141 141 141 141 14
CRAWFORD	56	136	8	200	122	84.7%	78	
CUYAHOGA	2,952	5,791	410 Adversional and the second second	9,153	5,702	92.0%	3,451	109 http://www.indo.com
DARKE	76	123	7	206	125	96.2%	81	0
DEFIANCE	61	100	0 A series rate militares a series i	161 Sesterior Sections	105	105.0%	56 Alas televezeki kirolek artazok	1 AMASSI AMASSI br>AMASSI AMASSI
DELAWARE	102	233	9	344	204	84.3%	140	5
ERIE	223	294	6 איז איז איז איז איז איז איז איז איז איז	523 Analasi (Gerande)a	237 Statest const	79.0%	286 - 1995 - 1995 - 1995 - 1995 - 1995 - 1995 - 1995 - 1995 - 1995 - 1995 - 1995 - 1995 - 1995 - 1995 - 1995 - 1995	43
FAIRFIELD	217	253	15	485	290	108.2%	195	12
FAYEITE	80	96	0 ****************	176	102 	106.3%	74	10 Hansensteinen
FRANKLIN	2,606	4,039	305	6,950	4,512	103.9%	2,438	48
FULTON GALLIA	80	148	5 5	233	J43	93.5%	90 2000-00-00-00-00-00-00-00-00-00-00-00-00	0 1915 - 1915 - 1916 - 1917 - 1917 - 1917 - 1917 - 1917 - 1917 - 1917 - 1917 - 1917 - 1917 - 1917 - 1917 - 1917 -
GALLIA GEAUGA	58 151	140 256	1	199	146 274	103.5%	53	2
GREENE	151	250 250	Sector Contractor Sector Sector Sector	425 411	276 216	100.7% 84.4%	149	
GUERNSEY	54	250 101	6 12	167	210 110	97.3%	195 57	12 0
HAMILTON	2,029	3,063	228	5,320	3,213	97.6%	2,107	83
HANCOCK	I 18	205	9	332	182	85.0%	150	10
HARDIN	50	91	0	141	81	89.0%	60	i i
HARRISON	15	19	1 	a atao 2004 da baran 35	25 25	125.0%	10	0
HENRY	106	55	18	179	55	75.3%	124	0
HIGHLAND	215	141	0 0	356	151 ISBN 1888	107.1%	205	68
HOCKING	59	66	0	125	81	122.7%	44	l.
HOLMES	51	147	6	204	157	102.6%	47	0
HURON	68	124	10	202	133	99.3%	69	1
JACKSON	63	123	3	189	102	81.0%	87	6
JEFFERSON	114	169	n	294	177	98.3%	117	6
KNOX	92	154	0	246	147	95.5%	99	4
LAKE	431	757	50	1,238	831	103.0%	407	
LAWRENCE	128	174	11	313	202	109.2%	111	3
LICKING	146	429	14	589	412	93.0%	177	0
LOGAN	60	156	5	221	159	98.8%	62	2
LORAIN	581	1,266	j 3	1,880	1,284	98.8%	596	15

COURTS OF COMMON PLEAS - GENERAL DIVISION OTHER CIVIL OVERALL CASELOADS (continued) 2000

ī.

<u>COUNTY</u>	CASES PENDING <u>JANUARY 1</u>	NEW FILINGS	REACTIVATIONS AND <u>TRANSFERS</u>	TOTAL CASES	TOTAL TERMIN- ATIONS	CLEARANCE <u>RATE</u>	CASES PENDING DECEMBER 31	CASES PENDE BEYOND TIM GUIDELINE
LUCAS	970	1,500	132	2.602	1,450	88.8%	1,152	10
MADISON	48	88	-Maria de Santa de S 12	148	00000000000000000000000000000000000000	97.0%	51	
MAHONING	621	1,371	124	2,116	1.356	90.7%	760	34
MARION	157	278	36	471	333 - 333	106.1%	138 ISBN 138	- 40% () 40 () 40 () 40 () 40 () 40 () 40 () 40 () 40 () 40 () 40 () 40 () 40 () 40 () 40 () 40 () 40 () 40 ()
MEDINA	374	516	29	919	489	89,7%	430	0
MEIGS	23	45	5	73	53	106.0%	20	0 0
MERCER	32	59	\$	96	66	103.1%	30	
MIAMI	93	252	12	357	234	88.6%	123	0
MONROE	52	126	3	181	141	109.3%	40	
MONTGOMERY	706	1,548	86	2,340	1,624	99,4%	716	14
MORGAN	27	51	7	85	45	77.6%	40	0
MORROW	128	83	9	220	69	75.0%	151	65
MUSKINGUM	95	153	1	249	135	100,6%	94	6
NOBLE	62	44	2	108	60	130.4%	48	25
эттаwа	110	108	0	218	121	112.0%	97	9
PAULDING	27	57	0	84	50	87.7%	34	0
PERRY	17	79	2	98	73	90.1%	25	0
PICKAWAY	68	120	2	190	138	113.1%	52	0
NKE	47	103	1	151	77	74.0%	74	
PORTAGE	372	565	0	937	507	89.7%	430	22
PREBLE	46	79	3	128	74	90.2%	54	2
UTNAM	30	70	0	160	58	82.9%	42	0
UCHLAND	219	279	20	518	326	109.0%	192	4
ROSS	106	194	8	308	174	86.1%	134	19
ANDUSKY	59	150	9	218	141	88.7%	77	4
СЮТО	168	252	3	423	248	97.3%	175	10
ENECA	47	108	11	166	131	110.1%	35	0
HELBY	34	107	4	145	91	82.0%	54	0
TARK	329	932	99	1,360	1,035	100.4%	325	0
UMMIT	1,099	1,946	231	3,276	2,213	101.7%	1,063	30
RUMBULL	693	819	26	1,538	849	100.5%	689	57
USCARAWAS	168	336	14	518	345	98.6%	173	4
INION	27	82	4	113	88	102.3%	25	0
'AN WERT	35	117 	10 www.enterline/www.enterline.com	162	105	82.7%	57	0
INTON	26	55	17	98	69	95.8%	29	0
/ARREN	278	414	22	714	396	90.8%	318	6
ASHINGTON	75	164	0	239	141	86.0%	98	1
AYNE	100	187	26	313	227	106.6%	86	1
ALLIAMS	49	76	0	125	87	114.5%	38	0
/00D	93	240	11 (1997): 1995): 1995): 1995): 1995): 1995): 1995): 1995): 1995): 1995): 1995): 1995): 1995): 1995): 1995): 1995	344	235	93.6%	109	2
YANDOT	24	53	2	79	41	74.5%	38	

COURTS OF COMMON PLEAS - GENERAL DIVISION OTHER CIVIL TERMINATIONS 2000

<u>COUNTY</u>	JURY TRIAL	COURT <u>TRIAL</u>	SETTLED OR DISMISSED <u>PRE TRIAL</u>	DIS- <u>MISSAL</u>	FOR WANT OF PROS- <u>ECUTION</u>	MAGI- <u>SIRATE</u>	DIVERSION OR ARBI- <u>TRATION</u>	DE- FAULT	UNA¥AIL+ ABILITY <u>OF PARTY</u>	TRANS- FERRED QUT	PRIVATE JUDGE <u>REFERRAL</u>	BANKRUPTCY STAY/INTER- LOCUTORY APPEAL	OTHER TERMIN- <u>ATIONS</u>	TOTAL TERMIN- <u>ATIONS</u>
ADAMS	0	0		38	0	10	i (i	22	0	30	0	0	16	118
ALLEN	0	18	70	35	2	0	0	63	0	7	0	9	25	229
ASHLAND		7	31	23	0	4	0	27	0	9	i i		7	111
ASHTABULA	2	5	110	77	1	0	0	76	0	26	0	12	27	336
ATHENS	4	2	24	54	11	0	0	53	0	6	0	4	107	265
AUGLAIZE	0	0 • • • • • • • • • • • •	14	5	3	0	0	7	0	3	0	0	20	52
BELMONT	2	2	20	62	0	0		83	0	9	0	τ	34	220
BROWN	0 2010-00-00	4	5 	26	10	0	0	18	0	0	Û	I	14	78
BUTLER	4	12	195	168	15	1	4	161	0	37	0	17	258	872
CARROLL	0	l Seasonala a season	t3	l Siloson de Alexante	0	0	0	11	0	1	Û	0	2	29
CHAMPAIGN	1	4	54	0	0	0	11	12	0	0	0	2	4	88
CLARK	1 	6 	59	78	l antoni e activit	0	0	124	0	7	0	6	50	3.32
CLERMONT	5	52	91	274	0	0	8	54	I	16	0	18	33	\$52
CLINTON	! 2015:3-3-00	 	38	2	0	0 	0 Sector de la constan	0	0	4	0	2	63	ш
COLUMBIANA	. 4	- 19	41	51	28	0		91	0	[7	0	9	39	303
COSHOCTON	0 ©======	7	9 5455-555-555-555	17 Garantesene	0 2000-00-00-00-00-00-00-00-00-00-00-00-00	0	0	3	0 .	l.	0	2	101	140
CRAWFORD	2	2	35	14	2	14	0	ા	0	6	0	3	13	122
CUYAHOGA	50	59 Vielenia	30 Anto-Prodestata	3,026	0 19. sector de constant	32	154	1170	0	483	0	164	534	5,702
DARKE	0	2	32	25	2	0	0	46	0		0	?	10	125
DEFIANCE	- <i>Otwonester</i>	7 	25 See Second Accession	33 fatates estates	4 enstatuenus	0 Addresser	0 1971 - 1971 - 1971 - 1971 - 1971 - 1971 - 1971 - 1971 - 1971 - 1971 - 1971 - 1971 - 1971 - 1971 - 1971 - 1971 -	28	0	0	0	3	4	105
DELAWARE	2	35	69	14	0	6	3	39	0	17	0	4	- 15	204
ERIE] 1	5 A CONTRACTOR (1997)	79 2010:00 000:000:000	29 Selection	0 	1 1.111.0000000	0 na stanti nista anto	58	0	15	0	1	48	237
FAIRFIELD	4	7	68	53	15	0		63	0	22	0	26	31	290
AYETTE	1 2000-2000	2 Vertisetere e	8 National-statics.com	32	3 2005-000-00	0 	0 20	0 	0	2	0	0	54	102
RANKLIN	29	27	671	1,257	94	118	14	1,061	2	238	0	253	748	4,512
ULTON	0	4 	54	28	2 	0 2015-2010-2010	0 Suura Asternature estu	43	0 1995 - 1995 - 1995 - 1995 - 1995 - 1995 - 1995 - 1995 - 1995 - 1995 - 1995 - 1995 - 1995 - 1995 - 1995 - 1995 -	3 Martuaria	0 	5 matetic et antise a series	4	143
JALLIA		44	23	35	11	0	0	19	0	4	0	4	5	146
JEAUGA	0	8	105	32	6 2010/2014 - 2014 - 2014	14 a-sta-sta-s	3 1.445 5.445 5.445 5.445	42	l Association association	9 Staniel de Messand	lt Andreas (Andreas	16	29	276
GREENE	2		16	86	0	14	5	59	0	8	0	9	16	216
GUERNSEY	2	5 2012 - 2013	11	33	1 2800-042-260-009	ן איז (גענטאר)	0 9994-0-0-0-0-0-0-	22 Alexandrea a part	0 Seetensiste	4 1997-1997] Caralas das artes a	6 National Advector for a	24	110
IAMILTON	24	42	1,477	459	159	348	69	202	0	174	2	87	170	3,213
IANCOCK	2	10	60	36	2 ೧೯೯೯-೯೭:೧೯೯೭	0 (22/2012/07/	1 	13 5456-5555	0 Antonio Service	18 0150-01300-035	0 0.0000000000000000000000000000000000	6 	34	182
IARDIN IARRISON		14	14	24	0	. 0	0	18			0	0	8	81
IENRY	0	0	6	4 >>	2 ವಿಸಂಪರ್ಧವಾಗವ	() Selected	0 	7 1993/03/98/03/9	nitera de la comunita	2 (2000)	0 2004/10/00/00/00/00/00	2) 1997:1997:1997:1997:1997:1997:1997:1997	25
IGHLAND	0		28 50	8	2	0	0	0	0	0	0	0	6	55
IOEKING	2 2	9	58	31	0 1940-1920-19	0 (60)(660)	0 See All State (State State S	29 Sectorization	0 Statistic entropy and as	0 Alionalisticai	0 2444-0444-0444	l Anvaterovovováskete	21 V/Jaci2A4-varii/2	151
IOLMES	an a	14	44	20	0	0	0	0	0	0	0	1	0	81
IURON	3	10	26	24	0 90-00052-000	1 960-020-56	0 2010-1210-000	<mark>82</mark> Walesłań	0 	0 1944-1944-1944	0 	6 Charles and an	5 Santahiran July	157
ACKSON	0 0	2 7	27 14	33	0	0	0	33	0 ^	3	0	3	31	133
EFFERSON		2	14 24	34 52	0 	2 2008-00-	0 1995-1995-19	28	0 2020-000-000	0 14062828284	0 Material Sciences	9 5-1655-015-015-015-015-015-015-015-015-015-0	13 Adote64400	102
NOX	5 1	2007 14	54 28	35	<u> </u>	0	0	30	0		0	4	36	177
AKE	, 1	14 14	28 117	42	0 1995 - 1995 - 1995 - 1995 - 1995 - 1995 - 1995 - 1995 - 1995 - 1995 - 1995 - 1995 - 1995 - 1995 - 1995 - 1995 -	16	0 **********	0 	0	0	0 2015:2015:2015	3 2009/2009009	43	147
ANE AWRENCE	1 1	-14 2		255	11	9	28	201	0	68	0	51	70	831
ICKING		Constant Constante	29 55	45	9 n	9 88948	0 • • • • • • • • • • • • • • • • • • •	65	0 5886256565	19 20022000	0 (1995):::::::::::::::::::::::::::::::::::	9 Alasha argadada	14 2003-20-00	202
OGAN	دیا ہے۔ 0	6 6	49	101 25	0	44		146	0	20	0	12	26	412
ORAIN	10	and have been as	dente desta de la compositione de l	an a	0	3 2000 (2000)	0 	44	ا مەمەنچىنىدەت	4 8-5-4 5 -55-65	0 0000000020000	6 2002/2002/2002/20	21	159
URAIN	IV	10	355	247	12	0	17	383	0	54	0	58	138	1,284

COURTS OF COMMON PLEAS - GENERAL DIVISION OTHER CIVIL TERMINATIONS (continued) 2000

400 22 203 94 281 3 16 41 7 141 4	294 29 300 34 35 17 0 32	18 0 15 10 3 8	0 0 20 0 13	3 0 12 0	319 8 328	0 0	84 6	0	<u>APPEAL</u> 46	ATIONS 269	<i>атіол.</i> 1,45
203 94 281 3 16 41 7 i41 4	300 34 35 17 0 32	0 1 15 10 3	20 0 13	12 0	entrastrina a	on an Antonia a S	6	an a shekara ay ay ara.		en e	a manakara ta
94 281 3 16 41 7 141 4	34 35 17 0 32	15 10 3	0 13	0 2015-2015-2015-2015-2015-2015 2015-2015-2015-2015-2015-2015-2015-2015-	328			v	10	12	9
281 3 16 41 7 141 4	35 17 0 32	10 3	13	an sha ka		2	157	0	59	264	1,35
3 16 41 7 141 4	17 0 32	3		1.94.94.800486944	69	0	19		6	75	33
16 41 7 141 4	0 32			2	69	0	23	0	20	22	48
4] 7 14] 4	32	x	0	0	14	0	2	0	0	2	5.
7 141 4	a da a ser a cara a cara da car		0	6	18	0	2	0	1	13	6
141 4		5	Û	0	54	0	22	0	16	57	23-
4	12	2	0	θ	6	0	0	0	I	112	- 14
ente consecto de Adre	4[1	216	75	8	662	5	41	1	34	29	1,62
	13	0	0	0	9	0	3	0	l l	6	4
11 • A. Marinez and A. Marinez (1997)	20	2	0	0	17	1	7	0	1	6	6
32	57	0	0	0	45	0	5	0	5	5	15
l Alexant Villear Alexandre	27	l costatoretato	0 19 19 19 19 19 19 19 19 19 19 19 19 19 19 19 19 19 19 19.	0	4	0	0	0	2	[4	61
25	25	ંં	8	0	19	0	0	0	0	37	12
16) Ant Charles (CRAD) (CR	0 	0	0 	28	0	0	0	1 	0	5(
35	0	0	0	0	28	0	1	0	1	7	7:
2 	54	0 100000000000000000000000000000000000	0) 	36	0 2012/00/04/2012/04	0	0 	4 Anter a construction de la construcción de la construcción de la construcción de la construcción de la construc	36	138
	21	0	0	0	29	0	0	0	5	18	τ
70 Sector Sector S	175	2 2000/00/2000	32	16 ////////////////////////////////////	114 Abetevebera	0 אינטאר - אלי או איינו	26 0 000 0 000 000	2 	7 2012-001-001-001-001-001-001-001-001-001	50	507 Standards
8	23	0	0	0	26	0		0	2	0	74
24	4 ***********	0 2005/2005/2005	0 1995 - 1995 - 1995 - 1995 - 1995 - 1995 - 1995 - 1995 - 1995 - 1995 - 1995 - 1995 - 1995 - 1995 - 1995 - 1995 -	3 2019/06/06/06/06	6 Alternatura	0 1911:1914:1914:1914	} 2012/06/2012/2012	0 	2 	6 Versitationesis	58 1971-99
163	8	0	4	0	58	0	5	0	18	- 57	326
23	44	1 2007/00/2007] 2005/2000	0 4540540546	58 Nationalisma	0 	9 •••••••••••	0 1940-1940-1940	9 64-64-64-64-66-66	23 Analosianases	174 (1995)
27	50	0	0	2	10	0	4	0		40	141
24	90	3 8449 3 844	0 1995-1995-1995	 	53 Certostata	0 0000000000000	9 2000-2000-000	0 2222-2222-2222-222	8 8-8-8-8-8-8-8-8-8-8-8-8-8-8-8-8-8-8-8	53 Sissessann	248
61	17	0	3	4	19	0	2	0	4	13	331
17 201	17	11	0 	0 • •	30	0 8488622888	0 	0 2005 (2005	2	14	91 2020-000
264	154 479	21 24	10	45	288	0	87	2	43	98	1,035
547 149	438 45	36	78	50	457	0 **********	155	0 Sector	86 50	322	2,213
448 155	45 0	<u> </u>	4	400	71 75	e le constante de la constante	47	0	38	11	849
155 15	0 17	3 0	0 0	0 0	75	0 1999-1 <mark>9</mark> 99-19	9 8486	0 2000 2 000	H Selected	54 16	345
12 36	1 7 0	22	0 0	0	20 20	0	8 7	0	7	18	88
	о З	22 0	0	1 1	20 27	0 0	3 ი	0	7	14 2004	105
153	28 28	یند.» ۱	5566955 0	0 0	44 82	0 0	0 3	0	0 10	17 95	69 206
35 35	20	0	o o o	0	49 49	an	ann caoim	0	10 4	an a	396 141
89 89	25 30	6 6	۲ <u>۳</u> 0	0 0	49 43	0 0	3 4	V 0	4 16	12 30	141 227
07	and the second second second	uto en chi conordene	ana sa sana	- Alexandra	aanaana marada	an de la debara este	and the descent	warte Webbere	an and search to a solution	ssouthas-we	din de la diversión de se
95	alaa faalaa ahaa baara kaara ka wax	Construction and the second	and the second second				enter en enteretere	8888889 9 8888 1		a se anna se anna a se anna a	87 235
25 87	ang pakan tauta	an a	ane data esta del	saar oo ah ah ah ah ah ah ah ah	Solari di Marei	والمحاجبة والمحسوران	Charles and the second second	ر ۱	ana ana ana ang	antana terdi kana ka	233 41
87											37,730
	and a second	25 19 87 39 2 10	25 19 0 87 39 4 2 10 1	25 19 0 0 87 39 4 0 2 10 1 8	25 19 0 0 1 87 39 4 0 2 2 10 1 8 0	25 19 0 0 1 27 87 39 4 0 2 52 2 10 1 8 0 1	25 19 0 0 1 27 0 87 39 4 0 2 52 0 2 10 1 8 0 1 0	25 19 0 0 1 27 0 3 87 39 4 0 2 52 0 12 2 10 1 8 0 1 0 3	25 19 0 0 1 27 0 3 0 87 39 4 0 2 52 0 12 1 2 10 1 8 0 1 0 3 0	25 19 0 0 1 27 0 3 0 2 87 39 4 0 2 52 0 12 1 5 2 10 1 8 0 1 0 3 0 2	25 19 0 0 1 27 0 3 0 2 6 87 39 4 0 2 52 0 12 1 5 32 2 10 1 8 0 1 0 3 0 2 11

COURTS OF COMMON PLEAS - GENERAL DIVISION TOTAL CIVIL OVERALL CASELOADS 2000

	CASES PENDING	NEW	REACTIVATIONS AND	TOTAL	TOTAL TERMIN-	CLEARANCE	CASES PENDING	CASES PENDING BEYOND TIME
<u>COUNTY</u>	<u>JANUARY I</u>	<u>FILINGS</u> Section and the section of the section	<u>IRANSFERS</u>	CASES	<u>ATTONS</u>	<u>RATE</u>	DECEMBER 31	<u>GUIDELINES</u>
ADAMS	74	244	1	319	224	91.4%	95	
ALLEN	690	936	89 1100-1100-1100-1100-1100-1100-1100-110	1715 Vatariatise to toto es	1071 An technick stational and technic	104.5%	644	32
ASHLAND	169	274	2	445	340	123.2%	105	0
ASHTABULA	739	881	87 Malandar Maraka Baraka Arraya	1, 7 07	978	101.0%	729	52
ATHENS	205	416	7	628	414	97.9%	214	10
AUGLAIZE BELMONT	99 200	227	15 69-10-10-10-00-00-00-00-00-00-00-00-00-00-	341 	237 Alarahati - statisti dise	97.9%	104 - 10-10-10-10-10-10-10-10-10-10-10-10-10-1	0 (Antori Francisco Continue
BROWN	380	477	47	904	515	98,3%	389	24
BUTLER	364	323	1 	688	261	80.6%	427 (2006):50:50:50:50:50:50:50:50:50:50:50:50:50:	155 (#/##10000000000000000000000000000000000
CARROLL	2,098	2,951	94	5,143	2,930	96.2%	2,213	141
CHAMPAIGN	60 191	118	5	183 Selectro Salaceo	103 345 544 542 222 244	83.7%	80 National Antonio Statements	0 1911 - 1911 - 1911 - 1911 - 1911 - 1911 - 1911 - 1911 - 1911 - 1911 - 1911 - 1911 - 1911 - 1911 - 1911 - 1911 -
CLARK	171	241	20	432	255	97.7%	177	33
CLERMONT	988	1,234	99 1991 - 1992 - 1993 - 1995 - 1995 - 1995 - 1995 - 1995 - 1995 - 1995 - 1995 - 1995 - 1995 - 1995 - 1995 - 1995	2,321	1,217	91.3% Sectored and the sector	1,104 Sectors and the extension	169 Second States
CLINTON	1,060	1,317	sı	2,428	1,330	97.2%	1,098	227
COLUMBIANA	217	285	7 1997 (ANDA) (ANDA) (ANDA) (ANDA)	509 509-50-50-50	303 Security and the contract of the	103.8%	206 	34 Sector Sector Sector
	547	756	50 20	1,353	832	103.2%	521	19
COSHOCTON CRAWFORD	109	246	20	375 http://www.com/status/status/status/status/status/status/status/status/status/status/status/status/status/statu	277 - (104.1%	98 איז בעריים באולאלי ביוראיי	3 2010-00-00-00-00-00-00-00-00-00-00-00-00-
CUYAHOGA	164	344	18	526	323	89.2%	203	
DARKE	10,537	20,324	1,555	32,416	21,807	99.7%	10,609	398
DEFIANCE	166 198	269	25	460	278	94.6%	182	0
DELAWARE	Nethersen en hande skene store en	250	2 25.000-20 2 0-20-00-00	450	259 Certania Augustanian	102.8%	191 Alamaan di Babaan Ar	15 American Autoria
ERIE	285	580	33	898	549	89.6%	349	10
FAIRFIELD	603	764	14 38.33.43. <u>82</u> .8.33.33	1,381	613 2009 - 200 <u>1 - 2009</u>	78.8%	768 terretationalista e estad	127
	549	722	27	1,298	757	101.1%	541	30
FAYETTE FRANKLIN	195	211	0	406	207	98.1%	199 מולד האיר האיר היו איני איני איני איני איני איני איני אי	34 Sector to a colored
FULTON	7,525 164	11,530	879	19,934	12,480	100.6%	7,454	167
GALLIA	104	273	11 	448	260	91.5% Sectors Sectors 5	188 1888 - 1876 - 188	2 Aaastiinaanaanaa
GEAUGA	434	244 694	1	364	232	94.7%	132	
GREENE	4,54 \$60	807	44 44	1,172	737	99.9%	435	2 ****:::::::::::::::::::::::::::::::::
GUERNSEY	124	097 287	41 44	1,408	822	96.9%	586	43
HAMILTON	5,676	a se de company de la carre de la	44 202	455	298	90.0%	157 	3 0.00003838 <u>8001</u> 81
HANCOCK	328	8,599	595	14,870	9,214	100.2%	5,656	270
HARDIN		465	31 ************************************	824	448 Alasta Maria anti-14	90.3% 1988: 1992: 1996: 1996: 1996: 1996: 1996: 1996: 1996: 1996: 1996: 1996: 1996: 1996: 1996: 1996: 1996: 1996: 19	376 Start of File Start Start	26 Stand Standards etc.
HARRISON		206	6	308	167	78.8%	141	7
HENRY	39 225	61 en	5 5	105 National Anna Anna Anna Anna Anna Anna Anna A	68 (1995) - 1995)	103.0%	37	0
HIGHLAND	223 327	99 278	21	345	110	91.7%	235	0
HOCKING	ader v de Roveren en Andersen Nacionale.	278 174	0 1997-1998 - 1997 - 1997 - 1997 - 1997 - 1997 - 1997 - 1997 - 1997 - 1997 - 1997 - 1997 - 1997 - 1997 - 1997 - 1	605 202	271	97.5%	334 Childhean ann an Airtean	105 (2004)25000044
HOLMES	116 96	174	2	292	189	107.4%	103	1
HURON	90 229	216 245	9	321	242	107.6%	79	0 1995 - 1995 - 1995 - 1995 - 1995 - 1995 - 1995 - 1995 - 1995 - 1995 - 1995 - 1995 - 1995 - 1995 - 1995 - 1995 -
JACKSON	158	345 233	28	602	390	104.6%	212	
JEFFERSON	an a	mene we he was a manageme	8	399	229	95.0%	170 555555555555555555555555555555555555	11 1457/44100244
KNOX	343 272	446 349	39	828	446	92.0%	382	36
LAKE	1,251	Service and a manufacture of the	() 109	621	323	92.6%	298	42
LAWRENCE		2,048	108	3,407	2,246	104.2%	1,161	20
LAWKENLE	291 459	421	38	750	445	96.9%	305 1415-1416-1416-1416-1416-1416-1416-1416-	18
LOGAN	453	1,015	74	1,542	1,005	92.3%	537	8
 Sector sector sector sector sector sector sector 	201	404	32	637	388 	89.0%	249	3 2010-000-000-000-000-000-000-000-000-000
LORAIN	1,634	2,962	106	4,702	3,020	98.4%	1,682	68

COURTS OF COMMON PLEAS - GENERAL DIVISION TOTAL CIVIL OVERALL CASELOADS (continued) 2000

<u>COUNTY</u>	CASES PENDING JANUARY I	NEW <u>EILINGS</u>	REACTIVATIONS AND <u>TRANSFERS</u>	TOTAL CASES	TOTAL TERMIN- <u>ATIONS</u>	CLEARANCE <u>RATE</u>	CASES PENDING DECEMBER 31	CASES PENDI BEYOND TIM GUIDELINES
LUCAS	3,891	5,101	480	9,472	5,553	99.5%	3,919	79
MADISON	125	241	38	404	265	95.0%	139	-1
MAHONING	2,400	3,424	386	6,210	3,629	95.2%	2,581	166
MARION	378	644	83	1,105	699	96.1%	406	26
MEDINA	856	1,182	62	2,100	1,185	95.3%	915	0
MEIGS	70	161	16	247	168	94.9%	79	0 0
MERCER	93	173	12	278	186	100.5%	92	2
ΜΙΑΜΙ	302	617	44	963	609	92.1%	354	3
MONROE	75	175	3	253	176	98.9%	77	7
MONTGOMERY	3,467	6,164	508	10,139	6,622	99.3%	3,517	136
MORGAN	44	101	25	170	103	81.7%	67	0
MORROW	388	265	15	668	285	101.8%	383	174
MUSKINGUM	312	534	2	848	499	93.1%	349	18
NOBLE	86	80	2	168	88	107.3%	80	42
OTTAWA	275	289	4	568	305	104.1%	263	18
PAULDING	78	126	2	206	114	89.1%	92	10000000000000000000000000000000000000
PERRY	59	207	8	274	212	98.6%	62	0
PICKAWAY	160	296	4	460	307	102.3%	 153	
PIKE	151	216	8	375	194	86.6%	181	19
PORTAGE	976	1,263	0	2,239	1,198	94.9%	1,041	100
PREBLE	134	272	12	418	273	96.1%	145	
UTNAM	66	128	3	197	125	95.4%	72	0 0
RCHLAND	765	1,017	111	1,893	1,144	101.4%	749	21
ROSS	329	497	23	849	475	91.3%	374	45
SANDUSKY	185	390	17	592	357	87.7%	235	9
CIOTO	493	603	12	1,108	642	104.4%	466	31
ENECA	147	303	32	482	356	106.3%	126	0
HELBY	119	280	15	414	278	94.2%	136	0 0
TARK	1,287	3,234	369	4,890	3,621	100.5%	1,269	5
UMMIT	3,440	5,760	815	10,015	6,649	101.1%	3,366	88 88
RUMBULL	1,971	2,439	139	4,549	2,523	97.9%	2,026	[39
USCARAWAS	425	695	53	1,173	789	105.5%	384	8 8
INION	85	236	12	333	257	103.6%	76	Î.
AN WERT	96	224	26	346	234	93.6%	112	4 A
INTON	64	98	19	181	113	96.6%	68	0
ARREN	673	1,036	75	1,784	1,035	93.2%	749	32
ASHINGTON	195	363	0	558	314	86.5%	244	Ĩ
AYNE	331	517	59	907	589	102.3%	318	6864886489085 5
/ILLIAMS	115	209	2	326	220	104.3%	106	Ō
/00D	369	624	38	1,031	654	98.8%	377	5 second
YANDOT	75	108	15	198	115	93.5%	83	4
TATEWIDE	66,878	106,838	7,940	181,656	113,270	98.7%	68,386	3,561

COURTS OF COMMON PLEAS - GENERAL DIVISION TOTAL CIVIL TERMINATIONS 2000

<u>COUNTY</u>	JURY <u>TRIAL</u>	COURT TRIAL	SETTLED OR DISMISSED <u>PRE TRIAL</u>	DIS- MISSAL	FOR WANT OF PROS- <u>ECUTION</u>	MAGI- <u>STRATE</u>	DIVERSION OR ARBI- <u>TRATION</u>	DE- FAULT	UNAVAIL ABILITY OF PARTY	TRANS- FERRED OUT	PRIVATE JUDGE <u>REFERRAL</u>	BANKRUPTCY STAYANTER- LOCUTORY APPEAL	OTHER TERMIN- ATIONS	TOTAL TERMIN- ATIONS
ADAMS	0	0	3	83	0	10	1	57	0	49	0	0	21	224
ALLEN	11	43	308	177	7	0	0	108	0 0	28	0 0	103	286	1,071
ASHLAND	10	8	125	65	0	- 4	0	30	0	II	i i	19	67	340
ASHTABULA	18	10	282	238	2	0	1	243	0	59	0	36	89	978
ATHENS	6	્ર	59	96	12	0	0	84	0	9	0	16	129	414
AUGLAIZE	4	0	65	42	5	0	Ð	58	Û	12	Ð	10	41	237
BELMONT	7	6	80	155	0	0	2	177	0	19	0	23	46	515
BROWN	0	4	32	98	15	0	Į	89	0	1	0	5	16	261
BUTLER	27	ાડ	733	743	44		29	788	0	79	0	84	387	2,930
CARROLL	0 2000-000-000-000-000-00	1 >>>>>>>>>>>>>>>>>>>>>>>>>>>>>>>>>>>>	54 • concentro • • • • • • • • • • • • •	1	0	0	0	35	0	1	0	9	2	103
CHAMPAIGN	2	4	134	2	0	0	34	ા	0	0	0	10	8	255
CLARK	14 2000-200	11 *********	274 Sectore - Sectore - S	239	17 Second Second	0 	0 •	470	0	14	0	42	136	1,217
CLERMONT	15	75	201	668	0	0	32	224		32	0	44	38	1,330
CLINTON COLUMBIANA	2	2	134	13	1 20.20052/200	0 Namasa gér	0 345-555255	0 Sharaa sa sa	0 Sauder Africa S	9 1935-1939-193	 	18 Verselar beted branen	123	303
COSHOCTON	<u>11</u> 3	21	152	158	ଡ	୍ତ୍ର	8	253	933- 9 33	27	0	39	94	832
CRAWFORD	3 8	9 2	32 •c	62	 	0 2010-000	0 8983888889388	51 Sections	2 Vetersázása	2 States-dau	0 Nasar (Andréases	9 2 2 2 4 4 4 4 4 4 4 4 4 4 4 4 4 4 4 4 4	106	277
CUYAHOGA	324	2 90	85 99	43 9,838	7 0	14 6,224	99999999999999999999999999999999999999	1.676	0	8	0	15	19	323
DARKE	5 5	4	74	9,000 57	4	6,224 0	745	1,635	0 2000 (2000)	1,689	0 1993-1993-1993	259	904	21,807
DEFIANCE	30000 8 00 3	42	86	∞	i×o},,≋, ⊅ ,)⊧o; 7	ः 0	0 0	89 32	0 0 0	2	2	26	15	278
DELAWARE	6	42	236	65	ó	6	Š de la companya de l	109	o o	1 28	0	7 2000 24 00	7 888- 5 48-8	259
ERIE	8 8	singer (* 1997) 5	201	112	494999999999 0	2 2 second	8998-8999 1	146	0 0	24 24	0 0	27 14	24	549
FAIRFIELD	9	8	181	183	30	, O		186	0	36	0	1' 1 67	100 56	613
FAYETTE	2	2	20		4 4	0 0	6 0	саниянан 0	0 0	ःःः ११ २२ 2	9999355 9 995 0	5 s	99 98	757 207
FRANKLIN	85	47	2,073	3,908	249	274		3,078	2	484		700	1,528	12,480
FULTON	0	4	111	49	5	0	0	70	сандар алдаган тар О		4,14,12,42,12,42,22 0	7		260
GALLIA	4	47	51	58	17	0	0	40	0	4	0	6	s	232
GEAUGA	4	16	326	81	18	14	7	119	1	17	net et el service de la se I I service de la service de	38	85	737
GREENE	4	1	76	331	0	16	30	251	0	28	0	33	52	822
GUERNSEY	2	6	42	80	1	1	0	80	0	10	1	23	52	298
HAMILTON	120	75	4,164	1,122	515	1,511	178	590	0	338	3	266	332	9,214
HANCOCK	4	10	156	94	6	0	2	55	0	30	0	21	70	448
HARDIN		16	24	56	2	0	0	21		2	0	11	31	167
HARRISON	0 2010-2010-2010	0 2000-000-000-000-000-000-000-000-000-00	11 ***************	9 Adaption and a second	8 *********	0 Sectors (1999)	0	24	l este et eltére e e	2	Û	5	8	68
HENRY	2	19	54	17	2	0	0	5	0		0		9	110
HIGHLAND	5 See 1999	9 1993-1996	73	71	0 	0 Alteration	0 2000/06/2000	60 (1985-1993)	0 Marta scaració	0 	0 	11 	42	271
HOCKING HOLMES	· · · 4	17	94	59	0	0	0	4	0	0	0	7	4	189
HURON	3	ا 4	54	46	0) Attacka	0 1949-93	101 	0 999999999999	l Cardes and a	0 	10 • : ::::::::::::::::::::::::::::::::::	12 Salada e servera e	242
JACKSON	4 3	2 3	107	85 0 <i>5</i>		्र्	0	105	0	10	0	8	68	390
JEFFERSON	د 8	3 8	25 145	85 116	0 00040000	6 6	0 1998:14	67 20	0 Naveska se	0 	0 24452-2445	17 Selector (245.55)	23	229
KNOX	ی می رد. ا	18	142 82	105	4 0	0	3	79	0	10	0	17	56	446
LAKE	28	20	351	866	duran dara eta d	16 15	0	0 	0 2000	0 20166-00	0 665572665	12	89 89	323
LAWRENCE	6	49 2	391 80	119	26 15	સ્ટ્રસ્ટ્ર 9	62 0	464 131	0 0	132	0	119	163	2,246
LICKING	i.	6	172	254	13 4	45		369	0	31 8-32-00	0 Sector	23	29	445
LOGAN	⊴aaa≉⊲aan 4	-11 	106	<:-€-75 70	***:+ * 8:550 0	30-7 5 559 3	3√4.5≈35333 0	113	aste Matale T	35 6	0 0	56 44		1,005
LORAIN	42	14	872	646	19	0	46	851	0	126	Ő	44 • • • •	30 351	388
n maan ta ka	uerst bild Alessia	an an thairth an thairt	and and states of the states	er sant de la	anan seria ana ang			<u> </u>	an se	~~(049 (6)-	alandar y (wy).	153	251	3,020

COURTS OF COMMON PLEAS - GENERAL DIVISION TOTAL CIVIL TERMINATIONS (continued)

COUNTY	JURY T <u>RIAL</u>	COURT TRIAL	SETTLED OR DISMISSED <u>PRE TRIAL</u>	DIS- <u>MISSAL</u>	FOR WANT OF PROS- <u>ECUTION</u>	MAGI- <u>STRATE</u>	DIVERSION OR ARBI- <u>TRATION</u>	DE- <u>FAULT</u>	UNAVAIL- ABILITY <u>OF PARTY</u>	TRANS- FERRED OUT	PRIVATE JUDGE <u>REFERR</u> AL	BANKRUPTC STAYANTER LOCUTORY <u>APPEAL</u>	- OTHER	- TERMIN
LUCAS	54	17	1,492	1,204	78	0	6	1,656	14	180	ener energia.	ahan waanna	an a	
MADISON	3	13	68	50	e o de la contra de O		отрана карала О	30 30	0 0		1	155	696	and and the set
MAHONING	29	9	847	856		35	36	934	hadaritan data a	al company.	0 1965-1966	28	67 2010-00-00	a sa
MARION	4	19		113		0 0 0	8988-898 0	ः 193	6	307	0	200	369	energenen werde
MEDINA	27	8	633	101	21	i i	Anteración es	e da constante de la constante	0 	22	l Secondaria	25 38843-388854545	121 	earth, recorded
MEIOS	4			48 48	9 9		<u>,</u>	216	0	41	0	60	56	1,18
MERCER	0	0	40	0 + }}	Assertation and the second	0 (2010)	0 1995-1995-1995	71 2000/2014	0 1999-1999-1999	3 1944-1444	0 	10 	3	165
MIAMI	10	101100000 10 00 7	142	91.500 STA	35	0	14	59	0	4	0	12	21	180
MONROE	Ő		142 16	114 300440	12 65655666	0 (225)	0 4444464446	165 - ///active-re	0 Desistant tasar	39	0 A stational states and	39	81	609
MONTGOMERY	52	e no orangeneg		21	2	0	0	10	0	0	0		125	176
MORGAN	and the second	0 2050-224	1,017 Adda a da ante	1,693	463 Machaetysea	135 Marchaeler	101 Alexandretaere	2,463	8 	206	1	298	185	6,622
MORROW		6) 6 7	8	25	0	0	0	29	0	\$	0	4	15	103
MUSKINGUM	2	4 ())(***)()(*	27 5 5 5 5 5 5 5 5 5 5 5 5 5 5 5 5 5 5 5	62 Millionerations	6 	0 • • • • • • • • • • • • •	0 	148	2	9	0	3	22	285
en eren er en eren bestelltere	7	4	78	178	0	0	0	185	0	9	1	24	13	499
NOBLE	0 National Anna A	17 Militaria	l Steatateata assettata	45) In Minister Adaption	0	0	5	0	0	0	2	17	88
ОТТАЖА	2	4	63	87	6	8	l I	59	0	3	0	0	72	305
PAULDING	2 2245-025	5	49	4	turna ta secutive a	0	0	50	0	0	0	3	Ü	114
PERRY	2		100		0	0	0	76	0	7	0	7	18	212
PICKAWAY	6 1999-00-00-00-00-00-00-00-00-00-00-00-00-	3	6	157	0	0	1	60	0	0	0	10	64	307
PIKE	2	3	12	64	0	0	0	63	0	4	0	12	34	194
PORTAGE	20	14	209	415	5	96	53	227	0	44	13	12	92	1,198
PREBLE	21	ંડ	18	104	0	0	0	108	0	4	0	10	. j	273
PUTNAM	0	22	\$7	6	0	0	3	17	0	1	оналасана. О			125
RICHLAND	23	5	546	33	2	4	0	239	0	13	0	59	220	1,144
ROSS	10	7	99	110	1	1	ł	145	0	18	ланаманда алана 0	27	56	475
SANDUSKY	8	۱.	99	104	0	0	3	24	0	ii a	ō		96	357
SCIOTO	13	4	70	251	14	Û	2	157	снаралетическа 0	18 18	2 2	999999966999 34		
SENECA	4	8	142	37	0	<u>.</u>	14	77	0	8	ō	8	and a state of the	642
SHELBY	7	3	49	38	45	0	, and the enderson 0		елетике торооци 0	********* 0	0 1940-920	13	55 70	356
STARK	72	10	955	414	126	55	154	1110		271	2	ende sources sources	30	278
SUMMIT	114	39	1,865	1,320	108	130	191	1,284	ана адабаласа). О	449	2002-000-000 	189	260	3,621
TRUMBLIL	56	402	1,298	104	2	8	8	150		140	an a	262	886	6,649
TUSCARAWAS	19	32	380	3		2008/AAA	(*************************************	0088402 151	0 0	36	8	154	192	2,523
UNION	7	5	50	56	2	0		67	o o	en e	5 2000-2000	29	128	789
VAN WERT	0	2	74	онунуларында ()	46	660 7 666.00 0	3 server statue. 3	SS 944884 54	www.conder.com			B	42	257
VINTON	0	15	33	9	 0	Ō	No os succes	de construir de la construir d	0 2020-00-00-00-00-00-00-00-00-00-00-00-00	H Nasaata	0 9949-959-946	17 Sector (1996)	27	234
WARREN	16	30	482	64	теор Марения 	0 0	0	37	0	0	0	0	19	113
WASHINGTON	1	15	88	st date to a se	en arte data en a		0	201	0 1949-1949	7 Waterstaaren	0 0	30	204	1,035
WAYNE	ан н яқа 9	999 5 4999 11	245	69 73	7	0	0	80	0	8		19	23	314
WILLIAMS	2	4	68 68	ACC STREET	7 Veloki (K. 194	0 2005-2000	0 1995 - 1995 - 1995 - 1995 - 1995 - 1995 - 1995 - 1995 - 1995 - 1995 - 1995 - 1995 - 1995 - 1995 - 1995 - 1995	139) 2500-2000-00	8 6.57402963.54	0 Marija je obaraja od	26	70	589
WOOD	یکی کر ی۔ 10	86456 5 76 5	279	49		0	2	70	0	.	0	8	13	220
WYANDOT	S		Sanaharin na Suleh	104	8 Valideleren	0 900020000	4 %%8/%1 8/</td <td>112</td> <td>1 2020-004-004-004</td> <td>44</td> <td> </td> <td>15</td> <td>71</td> <td>654</td>	112	1 2020-004-004-004	44	 	15	71	654
			7	44	5	8	0	12	0	3	0	3	27	115
	,482	1,547	24,787 2	29,844	2,162	8,672	1,845 2	2,749	45	5,369	55	4,309	10,404	113,270
88														

COURTS OF COMMON PLEAS-GENERAL DIVISION CRIMINAL OVERALL CASELOADS 2000

COUNTY	CASES PENDING JANUARY I	NEW FILINGS	REACTIVATIONS AND TRANSFERS	TOTAL CASES	TOTAL TERMIN- ATIONS	CLEARANCE RATE	CASES PENDING <u>DECEMBER 31</u>	CASES PENDI BEYOND TIX <u>GUIDELINE</u>
ADAMS	34	86	0	120	103	119.8%	wale oo albaa saala wa	and a second state
ALLEN	75	417	4 4	496	416	98.8%	17 80	0
ASHLAND	50	147		201	35	20.070 89.4%	een weedt betreke weeren	13
ASHTABULA	106	213	25	344	207	87.0%	66	2
ATHENS	88	192		281	207 146	the Constant and the Constant of Consta	137	22
AUGLAIZE	35	136	5	176	and the forest states of the second states of the second states of the second states of the second states of the	75:6%	135	37
BELMONT	55 66	234		antes en el trebactes	126	89.4%	50 States and Sciences	0
BROWN	112	139	19 ()	315	259	104.0%	56	14
BUTLER	299	secolo menomente de la la	en de la carrete da competencia	251	143 25-0-222222	102.9%	108 	52 SANTANAA MARTINA
CARROLL	ananan seren derakan serakan	1,145	134	1,578	1,318	103.0%	260	36
and the second	10 • • • • • • • •	123	0 888-868-888-888-8	133 Silan ayan a	122 Sekaterovesesta a.:	99.2% **********	11 ביינגריינאינאנאלאנאראינייני	0 • • • • • • • • • • • • • • • • • • •
HAMPAIGN	102	242	14	358	240	93.8%	118	9
CLARK	215	850	61	1126	851 	93.4%	275	14
LERMONT	218	595	20	833	523	85.0%	310	65
LINTON	66	167	0 	233	163	97.6%	70	18
OLUMBIANA	179	176	27	382	288	141.9%	94	24
OSHOCTON	18	94 ************	2 - San Tai minana ang akang	114	85	88.5%	29	2
RAWFORD	33	149	4	186	126	82.4%	60	1
UYAHOGA	3,571	16,062	1,093	20,726	16,883	98.4%	3,843	402
VARKE	86	146	0	232	166	113.7%	66	i i
DEFIANCE	58	252	2	312	241	94.9%	71	0
DELAWARE	88	340	32	460	344	92.5%	116	0
RIE	23	462	31	516	450	91.3%	66	2
AIRFIELD	110	300	13	423	350	111.8%	73	11
AYETTE	103	110	0	213	124	112.7%	89	1
RANKLIN	2,408	7,035	2,632	12,075	9,603	99.3%	2,472	145
ULTON	52	117	2	171	125	105.0%	46	0 0
ALLIA	49	131	0	180	[2]	92.4%	59	16
EAUGA	53	148	17	218	168	101.8%	50 state	2 - 12 - 12 - 12 - 12 - 12 - 12 - 12 -
REENE	282	738	15	1.035	776	103.1%	259	20
UERNSEY	47	121		179	127 IZ	96.2%	52	the contract of the second second
AMILTON	1,686	6,974	947	9,607	7,858	99.2%	edeleraria da bere ata an	2
ANCOCK	130	280	≥	424	259	88.1%	1,749	49
ARDIN	41	63	0	104	an an commune	nanationala no ana an	165	40 Anti-Anton
ARRISON	7	3 9	1 1	4 7	85	134.9%	19	0
ENRY	51	52	، ایر	4/	42 (1995) (1995)	105.0%	5 14.000000024000000	0 2000-00-00-00-00-00-00-00-00-00-00-00-00
IGHLAND	44	54	14 0	123	72	109.1%	51	0
OCKING	** 96	king tigeten alter at dette in	0 •••	198 223	174 ////////////////////////////////////	113.0%	24 25-15-15-2320-15-25	 1940-4444
OLMES		144	27	267	187	109.4%	80	0
tert Market all shows a second	25 75	73 141	40 8	138	122 State - 22	108.0%	16 	0 1946-00-00-00-00-00-00-00-00-00-00-00-00-00
URON	75 (7	142	8	225	180	120.0%	45	8
CKSON	67	66 659666652	0 10-10-10-10-10-10-10-10-10-10-10-10-10-1	133 Diagonalasia	52 Contractor e Malando	78.8%	81 5	48
FFERSON	46	151	8	205	164	103.1%	41	16
NOX	28	106 Wither Weisserson	0 21.540, 254 (254 (255 - 255 - 255 - 255 - 255 - 255 - 255 - 255 - 255 - 255 - 255 - 255 - 255 - 255 - 255 - 255	134 	116	109.4%	18	0
VKE	131	456	25	612	478	99.4%	134	6
WRENCE	11 	185]47	343	332	100.0%	11	3
CKING	107	532	71	710	578	95.9%	132	0
GAN	76	207	18	301	204	90.7%	97	1

COURTS OF COMMON PLEAS-GENERAL DIVISION CRIMINAL OVERALL CASELOADS (continued) 2000

COUNTY	CASES PENDING JANUARY I	NEW <u>FILINGS</u>	REACTIVATIONS AND <u>TRANSFERS</u>	TOTAL CASES	TOTAL TERMIN- <u>ATIONS</u>	CLEARANCE RATE	CASES PENDING <u>DECEMBER 31</u>	CASES PENDE BEYOND TIM GUIDELINES
LUCAS	515	2,009	190	2,714	2.249	102.3%	465	8
MADISON	27	96	2	125	82	83.7%	43	0 0
MAHONING	430	793	266	1,489	1,035	97.7%	454	152
MARION	79	327	43	449	348	94.1%	101	1 101100000000000000000000000000000000
MEDINA	155	500	39	694	512	95.0%	182	Ū.
MEIGS	21	43	3 sector 2 and 2 and 2 and 2 and 2 and 2	67	62	134.8%	5 sector and the sector se	
MERCER	38	84	2	124	102	118.6%	22	2
MIAMI	75	308	11	394	299	93.7%	95	1.
MONROE	71	28	0	99	68	242.9%	31	16
MONTGOMERY	1,005	3,334	701	5,040	4,104	101.7%	936	
MORGAN	30	69	5	104	72	97.3%	32	0
MORROW	79	120	14	213	146	109.0%	67	18 18
MUSKINGUM	86	266	0	352	270	101.5%	82	10
NOBLE	37	29	35	101	84 84	131.3%		4
DITAWA	117	124		242	[77	141.6%	65	16
AULDING	15	11	0	126	116	104.5%	10 - 10	0 0
ERRY	20	η	D	91	67	94.4%	24	0
ICKAWAY	58	201]	260	175	86.6%	85 85	1 - 11 11
IKE	60	95	3	158	78	79.6%	80	29
ORTAGE	68	395	l Sector successive sector of the sector	464	353 353	89.1%	аны сананы сананы 111	26
REBLE	31	250	4	285	218	85.8%	67	2
UTNAM	13	61	0 0	74		91.8%		
ICHILAND	221	542	162	925	752	106,8%	173	6
OSS	113	261	28	402	279	96.5%	123	27
ANDUSK Y	58	296	15	369	240	77.2%	129	
СЮТО	[14	409		525	381	92.7%	I44	-ca:ele-cliffec#ele 5
ENECA	117	295	27	439	314	97.5%	125	13
IELBY	71	264	3	338	22J	82.8%	117	0 0
TARK	212	1,266	44	1,522	, 1,354	103,4%	J68	ŏ
UMMIT	780	3,083	317	4,180	3,534	103.9%	646	·*************************************
RUMBULL	160	655	22	837	634	93.6%	203	38
USCARAWAS	122	304	32	458	333	99.1%	125	22
NION	34	78	46	158	140	112.9%	18	0
AN WERT	27	162	108	297	261	96.7%	1999 - 1999 - 1999 - 1999 - 1999 - 1999 - 1999 - 1999 - 1999 - 1999 - 1999 - 1999 - 1999 - 1999 - 1999 - 1999 - 36	Secondary I
INTON	41	82	39	162	106	87.6%	56	0
ARREN	139	472	28	639	458	91.6%	181 181	98000000000000000000000000000000000000
ASHINGTON	89	450	3	542	450	99.6%	91	and the second second second
AYNE	99	273	47	419	318	99.4%	01 101	10 2
ILLIAMS	18	168	2	188	161	99.47% 94.7%	27	2 0
000	88	318	13	419	308	93.1%	44 111	
YANDOT	27	34	24	85	508 57	98.3%	28	12 4
ATEWIDE	17,879	61,014				20,270	20) × 20	<u></u>

COURTS OF COMMON PLEAS-GENERAL DIVISION

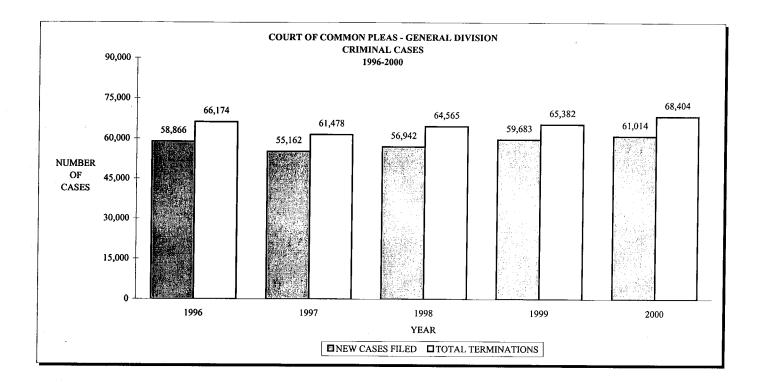
CRIMINAL TERMINATIONS

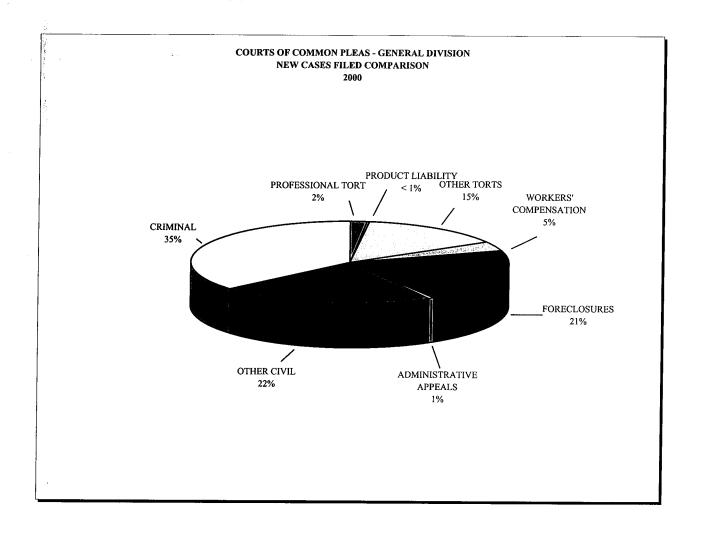
COUNTY	JURY <u>TRIAL</u>	COURT <u>TRIAL</u>	SETTLED OR DISMISSED PRE TRIAL	DIS. <u>MISSAL</u>	DISMISSAL FOR LACK OF SPEEDY TRIAL	DIVERSION OR ARBI- <u>TRATION</u>		Y OR NO (PLEA TO: REDUCED	UNAVAIL ABILITY <u>OF PARTY</u>	TRANS- FERRED <u>OUT</u>	BANKRUPTCY STAY/INTER- LOCUTORY <u>APPEAL</u>	OTHER TERMIN ATIONS
ADAMS	2	0	0	12	0	0	26	55	6	2	0	
ALLEN	5	1	0	20	1	0	189	194	2	2	0	
ASHLAND	5	l l	0	14	0	0	13	90	6	5	0	
ASHTABULA	21	0	3	11	2	4	68	62	2J	11	0	
ATHENS	3	0	0	- U	0	15	78	21	2	4	0	12
AUGLAIZE	6	1	0	6	0	4	22	74	6	6	0	
BELMONT	4	0	0	45	0	0	108	20	9	57	0	10
BROWN	13	1	.	5	I	3	83	27	7	0	1	
BUTLER	- 56	12	2	9	1	2	300	688	128	82	2	.
CARROLL	4	0	9	1	0	0	72	34	2	0	0	
HAMPAIGN	2	0	5	35	0	0	63	98	30	6	0	i a she
LARK	30	1	I	111	0	0	130	503	66	7	0	2
LERMONT	26	14	1	35	0	0	289	106	26	16	4	e e e e e e e e e e e e e e e e e e e
LINTON	10	0	10	1	0	0	91	45	6	0	0	
OLUMBIANA	4	4	0	7	3		191	37	18	5	5	13
OSHOCTON	5	0	0	9	0	0	48	20	2	0	0 0	1997-1997-1997
RAWFORD	3	0	0	14	0	9	58	34	6	2	0	0
UYAHOGA	269	108	584	794	12	433	5,895	7,562	1,027	142	 	56 States
ARKE	2	1	0	13	0		124	15	5	0	0	2
EFIANCE	3	0	0	12	0	0	195	25 25	4 veneralise	ондарала О	9 19 19	
ELAWARE	12	9	90	10	0	2	130	65	14	- H	s is s	ō
RIE	10	0	0	33	0	3	51	180	20220-040-041 17	108	анар казайскатара 2	46 attention (†
AIRFIELD	6	0	39	<u> </u>	0	12	131	76	40	8	ō	35
AYETTE	3	0	2	7	0 0	2 2	28	76	0 0	in an	0 0	. • ********** 6
RANKLIN	166	34	468	13	8	140	1,783	4,190	1,051	1,702	6	42
ULTON	2	Û	0	5 (Procession) 5	0	анараарааны ар ()	28	400-4468455846694 51	0 0	0	анаан В арияна 0	2000-97 7 39
ALLIA	1	0	2	18	0	0	46	42	ŷ	ő	Ő	1
EAUGA	3	0	5 S	16	0 0	o en a se	67	51	Sarah-Bariga 17	(449) 4	200289320000 0	694582485. 5
REENE	14	3	18	29	0	7	577	86	34	4	õ	4
UERNSEY	l	0	linger see and s	6 6	0 0	-1999-1999-1999 	65	98 200 99 99 99 99 11	a de constantes de constant 6	28	1997-1998-1999 1	848828474 7
AMILTON	152	199	22	299	25	189	3,383	1.279	771	1,173		, 365
ANCOCK	2	0	6	6 6		······ 12	167	25 25	20	ा <u>स्</u> ।4	0 0	4
ARDIN	2	0	0	4	0		16	60	- Î	0	Ő	
ARRISON	0	0 0	6		0 0	ананаларынан О		6 6	8:08-07:07:07:07:07:07:07:07:07:07:07:07:07:0	2 2 contraction 2	0 0	4-93-9344 0
ENRY	0	0	2	7	0	0	58	Š.	0	ō	0 0	ů
GHLAND	0 0	0 0	0 0	 9	0 0	0 0	63	87	2000-05 -0 0-05 3	0 0	0 0	9898899) 12
OCKING	6	1	0	25	0	ů.	54	90	8	0	e e e francis e transis a severa	3
OLMES		16	0 0	26	0 0	0 0	49	4	2000-8 8	naseMerse 1	0	
JRON	10	0	0	14		14	્યાં	97	6	7	0	12 1
CKSON		0 0	90000000000000000000000000000000000000	00000555555 4	era e de concepciones. O	аносторияна О	42	han≪asi&Anasa 4			0	
FFERSON	4	7	Ő	26	Ő	Ő	42 8		0 3	0 Antolia de Car	0 1914 (1915)	2 2010-12-12-12-12-12-12-12-12-12-12-12-12-12-
NOX	2009-000 1	3 3	0 0	ين دي دي 1	0 0	0 0	8 70	91 1		s de les second	0	24
KE.	35	isi	6	 14	0	0	and an an an and	l tsa	0 ೧೯೯೫	0 2002-2003	0	40
WRENCE		0 0	0 0	1 4 14	60.4988 9 8889889 0	ि 0	221	159	26	6	0	10
CKING		્યુ	22	33	0	0 29	151	19 19	114 2003/49/00	33 Secolario	0 (1995) (1995)	0
GAN	े	ेल्ड्र≊्ड 0	3	ःः १२ २ः २२ 23			398	5	42	0	2	17
IRAIN		13	0	23 34	0 0	45 Santo ana isolatia	56	50	6	0	1	18

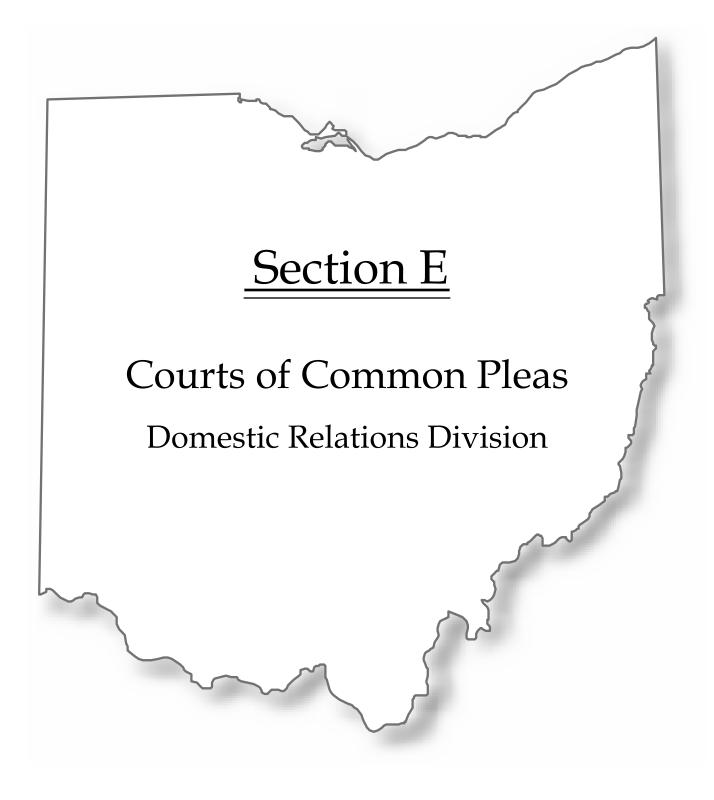
COURTS OF COMMON PLEAS-GENERAL DIVISION

CRIMINAL TERMINATIONS (continued)

COUNTY	JURY TRIAL	COURT IRIAL	SETTLED OR DISMISSED <u>PRE TRIAL</u>	DIS- MISSAL	DISMISSAL FOR LACK OF SPEEDY TRIAL	DIFERSION OR ARBI- TRATION		Y OR NO I PLEA TO: <u>REDUCED</u>	UNAVAIL- ABILITY <u>OF PARTY</u>	TRANS- FERRED QUI	BANKRUPTCY STAY/INTER- LOCUTORY <u>APPEAL</u>	OTHE TERMI ATION
LUCAS	70	29	48	179	2	12	839	855	168	1	ı	
MADISON	3	0	0	2	0	0	49	19	2	0	on one contenta. 3	n de Mandelander Mandelander
MAHONING	15	0	0	62	I I	99	519	89	111	115	9	
MARION	11	J	Ú	ł	0	7	171	116	14	11 11	3 3 second	50483A94949
MEDINA	28	10		12	0	34	26)	104	17	24	Ĩ	
MEIGS	1	0	0	3	16	0		21	000000000000 1	0 0	0 0	sentro dag
MERCER		2	0	0	8	3	27	\$7	<u></u> _		Ő	
MIAMI	7	3	1	22	0	2	211	567767767767666666 39		••••••00(45•••) 4		VI.490(49
MONROE		0		2	0	6 B	21	43	0	0	0	
MONTGOMERY	100	35	0 0	391	10	482	2,682	ыны алыладдагаа 3	329	47	23	26/2006Q2
MORGAN	2	2	0	8	0	0	36	17	7	0	0	<i>.</i>
MORROW	8	2	8 8		2	1	39		11 11	ान-ाम्स् र स्थ 5	андар <u>Манар</u> у 0	
MUSKINGUM	9	0	0	12	ō	0	238	2	i.	4	0	
NOBLE	0 0	ана население 2		2000-20 7 00]4	0 0	88880000000000000000000000000000000000		80000000 5 000 5	6 6	0000000000 0	0 0	968589 ,
JTTAWA	4		0	87	,,	16	62	0	6	ů O	0	: 2449642
PAULDING	2 2	99 978 992 999 {			сологиянан Максалана. О	0 0	53	35	0 0	0 0	0	
PERRY	ં	0	\tilde{i}	0	0	ő	55		- Î	0	en de la competencia de la com	
ЧСКАЖАҮ	saates#** 1	0 0	0 0	37 37	ананасын е ндыну 0	0 0	102	3	an a	en an	0	
IKE	4	0	ŏ	Ís	Ő	0	48	3	13 888	1 8988888	0 2005/2005/2005	
PORTAGE	******** 15		-1112:0-129 - 2-1269 2	39 39	64063863 8 66633 •	ссана. <u>9</u> 25. О	56	andre verse strate	See the product of the sec	0	0	
REBLE		Ó	ō	6		្មរំ	and the second	201 201	22 Second	10 	0 2000-05-02-00-05-05-05-05-05-05-05-05-05-05-05-05-	Martana
UTNAM	9909999999 3	0 - 20 de de de 10	1 - 1 - 1 - 1 - 1 - 1 - 1 - 1 - 1 - 1 -	39999 9 999	0 0	er en jer de rekense	136	13	8		0	
ICHLAND	 15	s in the second se	67	Second Second	ŝ	0 6000444	30	17 Sectors 225 - S	2 1945-1949-1944	0 Nastalaine e	0 2000-08-000000000000000000000000000000	Alianta (alianta)
ROSS	्र्युष्ठः 13	араў Майа 5	1948-19 9 2-1943 0		nakonstrantiska o	95	332	128	<u> </u>	- 14	0	
ANDUSKY	dan daga daga bar	a an Anna an Anna an Anna an Anna Anna	en e	18) 1990-1992-1999	19 Sereitation	136	30 Children (Martha	29	11 Striestation	2 AADAGAAADAGAAA	
CIOTO		<u> </u>	0	27	0	47	84	35	10	4		
ENECA	13 Selation	0 Selections	0 andre 500 volume	40	l An Annaich Aisteach	0 1949-1949-1949-1949-1949	157 PSN 958 (1997)	105 Additional Addition	47 adhabeaceanaic	5 	0 Analos a cho an Anton	1 1
HELBY	14		2	29	, D	- 55	151	35	21	S. 5 (1)	1	
N DA MARANA ANA ANA ANA ANA ANA ANA ANA ANA AN	2	0 Sistanto-	0 1944-1944 (1944-1944)	19	l Matematicae	1 410-405-666	93 Ala Salatana (A. S	99 	3 	0	0 Vitabil repetation rivers	ann Meiseach
TARK	123		1999 - 1997 -	20			1,029	66	86	6	0	
UMMIT	87 1993-1993	13 Anadalaa	7 55 55 55 <u>5</u> 56 55	200	ا مەلەمەر چىزچىرىچى	57 Adama Adama	1,412	1,453	274	27	0 1919 - 1919 - 1919 - 1919 - 1919 - 1919 - 1919 - 1919 - 1919 - 1919 - 1919 - 1919 - 1919 - 1919 - 1919 - 1919	
RUMBULL		2	7	11	0	0	113	426	32	13	0	I I
USCARAWAS	l delestadaria	l Analana M	16 1000 - 1000 - 1000 - 1000 - 1000 - 1000 - 1000 - 1000 - 1000 - 1000 - 1000 - 1000 - 1000 - 1000 - 1000 - 1000	13 reliantait	0 1895 - 1995 - 1995 - 1995 - 1995 - 1995 - 1995 - 1995 - 1995 - 1995 - 1995 - 1995 - 1995 - 1995 - 1995 - 1995 -	26	175 Next Science actions	77	17	3	0	
NION	4	0	0	6	0	3	88	2	3	0	0	3
AN WERT	3 Vatularinets	l Atopetetica	29	3 Anithactorian	l Antonio attainen teoria autoria	8 A tatsat saaa ay	80	27	18	1	0	9
INTON	l.	898 1 888	7	8	0	2	46	15	2	0	0	2
ARREN	12	5 	0) 2000-00-00-00-00-00-00-00-00-00-00-00-00	0 • 2010-10-10-10-10-10-10-10-10-10-10-10-10-	0]49	216	30	0	0	4
ASHINGTON	13	48	11	94	0	1	103	15	25	10	1	- 13
AYNE	12	5 Stantina sa a	3	12	1	0	185	52	22	16	4	
(ILLIAMS	2		0	- 13	0	0	62	82	0	0	0	
OOD	6	0	 	16	0	1	204	44	26	0	0	1
YANDOT		1	0	2	0	0	40	2	0	0	0	
CATEWIDE	1,589	623	1,553	3,296	108	1,939	27,347	21,260	5,222	3,849	77	1,54







COURTS OF COMMON PLEAS - DOMESTIC RELATIONS DIVISION COMPOSITE REPORT FORM FOR THE ENTIRE STATE

	TERMIN WITH	RIAGE NATIONS WITHOUT <u>CHILDREN</u>	MARH DISSOL WITH <u>CHILDREN</u>	RIAGE UTIONS WITHOUT <u>CHILDREN</u>	CHANGE OF <u>CUSTODY</u>	ENFORCE MODIFICA <u>VISITATION</u>	TION OF	DOMESTIC <u>VIOLENCE</u>	U.I. <u>F.S.A.</u>	PAREN- <u>TAGE</u>	ALL OTHER <u>CASES</u>	<u>TOTAL</u>
CASES PENDING BEGINNING OF YEAR	11,538	6,639	1,392	1,543	3,305	1,818	9,863	947	690	173	2,928	40,836
NEW CASES FILED	19,614	14,644	10,044	12,119	1,027	418	4,417	12,608	1,470	713	1,156	78,230
TRANSFERRED IN OR REACTIVATED CASES	1,271	442	174	113	7,468	3,422	33,056	687	898	35	11,974	59,540
TOTAL CASES	32,423	21,725	11,610	13,775	11,800	5,658	47,336	14,242	3,058	921	16,058	178,606
CASES TERMINATED BY:												
JUDGE:DEFAULT, UN- CONTESTED, DISSOLUTION	8,644	7,738	6,432	8,339	914	208	2,545	943	114	150	624	36,651
MAGISTRATE:DEFAULT, UN- CONTESTED, DISSOLUTION	3,145	2,249	2,616	2,814	1,551	627	7,207	1,489	1,253	284	1,212	24,447
TRIAL BY JUDGE	2,190	1,291	83	43	573	284	1,726	911	25	4	830	7,960
TRIAL BY MAGISTRATE	2,101	1,128	330	366	2,422	1,479	13,621	4,459	262	97	7,432	33,697
VOLUNTARY DISMISSAL	2,720	1,666	385	370	569	377	3,114	3,073	244	72	881	13,471
MEDIATION/CONCILIATION	501	82	7	5	373	137	25	10	4	0	30	1,174
BANKRUPTCY STAY OR INTERLOCUTORY APPEAL	162	71	7	5	3	3	27	2	0	0	46	326
TRANSFERRED OUT	403	182	56	52	47	22	72	103	77	0	36	1,050
REFERRED TO PRIVATE JUDGE	8	6	3	5	3	1	2	2	0	0	1	31
UNAVAILABILITY OF PARTY FOR TRIAL	142	76	26	29	18	14	767	270	8	5	73	1,428
ALL OTHER TERMINATIONS	1,089	607	345	333	1,837	759	8,370	2,017	519	47	1,967	17,890
TOTAL TERMINATIONS	21,105	15,096	10,290	12,361	8,310	3,911	37,476	13,279	2,506	659	13,132	138,125
CASES PENDING END OF YEAR	11,318	6,629	1,320	1,414	3,490	1,747	9,860	960	552	262	2,926	40,478
TIME GUIDELINE (MONTHS)	18	12	3	3	9	9	12	1	3	12	6	X
CASES PENDING END OF YEAR BEYOND TIME GUIDELINE	359	408	47	29	435	224	483	302	234	5	413	2,939

COURTS OF COMMON PLEAS - DOMESTIC RELATIONS DIVISION OVERALL CASELOADS

2000

		POPUL			TLINGS, TRAI D REACTIVAT	TIONS			NATIONS
COUNTY	NUMBER OF JUDGES	TOTAL	PER JUDGE	TOTAL	PER JUDGE	PER 1,000 POPULATION	TOTAL	PER JUDGE	PER 1,000 POPULATION
						FOFULATION	TOTAL	JUDGE	FOFULATION
5	0	ng counties also have G			5	16	440	4.40	16
ADAMS	1	27,330	27,330	443	443	16 22	449	449	16
HARRISON		15,856	15,856	344	344		317	317	20
HENRY	1	29,210	29,210	219	219	7	129	129	
MORGAN	1	14,897	14,897	342	342	23	310	310	21
MORROW	1	31,628	31,628	250	250	8	237	237	7
NOBLE	1	14,058	14,058	135	135	10	148	148	11
WYANDOT	1	22,908	22,908	280	280	12	265	265	12
-	-	ng counties have Domes		-	-	14	1 400	1 400	14
ALLEN	1	108,473	108,473	1,559	1,559	14	1,480	1,480	14
BUTLER	2	332,807	166,404	4,168	2,084	13	4,107	2,054	12
CLERMONT	1	177,977	177,977	4,175	4,175	23	4,184	4,184	24
CUYAHOGA	5	1,393,978	278,796	10,537	2,107	8	10,943	2,189	8
FAIRFIELD	1	122,759	122,759	2,417	2,417	20	2,352	2,352	19
GREENE	1	147,886	147,886	2,124	2,124	14	3,140	3,140	21
HAMILTON	3	845,303	281,768	12,923	4,308	15	12,892	4,297	15
LAKE	1	227,511	227,511	1,969	1,969	9	1,875	1,875	8
LICKING	1	145,491	145,491	3,157	3,157	22	3,118	3,118	21
LUCAS	2	455,054	227,527	4,925	2,463	11	4,980	2,490	11
MAHONING	1	257,555	257,555	2,884	2,884	11	2,771	2,771	11
MEDINA	1	151,095	151,095	2,503	2,503	17	2,395	2,395	16
MONTGOMERY	ř 2	559,062	279,531	5,872	2,936	11	5,846	2,923	10
PORTAGE	1	152,061	152,061	1,754	1,754	12	1,962	1,962	13
SCIOTO	1	79,195	79,195	1,461	1,461	18	1,573	1,573	20
SUMMIT	2	542,899	271,450	4,724	2,362	9	4,436	2,218	8
WARREN	1	158,383	158,383	2,262	2,262	14	2,373	2,373	15
The jud	ges of the followi	ng counties also have Ju	venile Division jurise	liction.					
AUGLAIZE*	1	46,611	46,611	535	535	11	519	519	11
CLARK	1	144,742	144,742	2,414	2,414	17	2,370	2,370	16
ERIE	1	79,551	79,551	976	976	12	958	958	12
FRANKLIN	5	1,068,978	213,796	9,242	1,848	9	9,227	1,845	9
LORAIN	3	284,664	94,888	2,745	915	10	2,780	927	10
MARION	1	66,217	66,217	1,499	1,499	23	1,758	1,758	27
RICHLAND	1	128,852	128,852	1,890	1,890	15	1,951	1,951	15
STARK	3	378,098	126,033	6,303	2,101	17	6,212	2,071	16
TRUMBULL	2	225,116	112,558	2,625	1,313	12	2,496	1,248	11
The jud	ges of the followi	ng counties also have G	eneral Division jurisd	liction.					
ASHLAND	1	52,523	52,523	421	421	8	407	407	8
ASHTABULA	3	102,728	34,243	1,225	408	12	1,293	431	13
ATHENS	2	62,223	31,112	841	421	14	783	392	13
BELMONT	2	70,226	35,113	625	313	9	548	274	8
BROWN	1	42,285	42,285	778	778	18	776	776	18
CARROLL	1	28,836	28,836	361	361	13	361	361	13
CHAMPAIGN	1	38,890	38,890	961	961	25	925	925	24
CLINTON	1	40,543	40,543	617	617	15	554	554	14
COLUMBIANA		112,075	56,038	1,761	881	16	1,744	872	16
COSHOCTON	1	36,655	36,655	674	674	18	714	714	10
CRAWFORD	1	46,966	46,966	518	518	11	489	489	10
DARKE	1	53,309	53,309	630	630	12	638	638	10
DEFIANCE	1	39,500	39,500	461	461	12	435	435	11
DEITAILE	1	57,500	37,500		-+01	12			11

COURTS OF COMMON PLEAS - DOMESTIC RELATIONS DIVISION

OVERALL CASELOADS (continued) 2000

		POPUL	ATION		ILINGS, TRA D REACTIVA		TERMINATIONS			
	NUMBER		PER		PER	PER 1,000		PER	PER 1,000	
<u>COUNTY</u>	<u>OF JUDGES</u>	TOTAL	JUDGE	<u>TOTAL</u>	<u>JUDGE</u>	<u>POPULATION</u>	<u>TOTAL</u>	<u>JUDGE</u>	<u>POPULATIO</u>	
DELAWARE	2	109,989	54,995	726	363	7	707	354		
FAYETTE	1	28,433	28,433	553	553	19	536	536	19	
FULTON	1	42,084	42,084	377	377	9	373	373	Ģ	
GALLIA	1	31,069	31,069	610	610	20	604	604	19	
GEAUGA	2	90,895	45,448	727	364	8	673	337		
GUERNSEY	1	40,792	40,792	762	762	19	801	801	20	
HANCOCK	2	71,295	35,648	849	425	12	896	448	13	
HARDIN	1	31,945	31,945	331	331	10	343	343	1	
HIGHLAND	1	40,875	40,875	599	599	15	537	537	13	
HOCKING	1	28,241	28,241	399	399	14	388	388	14	
HOLMES	1	38,943	38,943	336	336	9	352	352	Ģ	
HURON	1	59,487	59,487	1,031	1,031	17	1,020	1,020	17	
JACKSON	1	32,641	32,641	325	325	10	270	270	8	
JEFFERSON	2	73,894	36,947	601	301	8	572	286	8	
KNOX	1	54,500	54,500	669	669	12	694	694	13	
LAWRENCE	2	62,319	31,160	1,288	644	21	1,274	637	20	
LOGAN	1	46,005	46,005	822	822	18	775	775	17	
MADISON	1	40,213	40,213	463	463	12	438	438	1	
MEIGS	1	23,072	23,072	368	368	16	350	350	1:	
MERCER	1	40,924	40,924	615	615	15	588	588	14	
MIAMI	2	98,868	49,434	1,197	599	12	1,203	602	12	
MONROE	1	15,180	15,180	104	104	7	112	112		
MUSKINGUM	2	84,585	42,293	1,698	849	20	1,702	851	20	
OTTAWA	1	40,985	40,985	321	321	8	313	313	ł	
PAULDING	1	20,293	20,293	330	330	16	337	337	17	
PERRY	1	34,078	34,078	318	318	9	335	335	10	
PICKAWAY	1	52,727	52,727	665	665	13	711	711	13	
PIKE	1	27,695	27,695	412	412	15	385	385	14	
PREBLE	1	42,337	42,337	717	717	17	686	686	10	
PUTNAM	1	34,726	34,726	348	348	10	339	339	1(
ROSS	2	73,345	36,673	784	392	11	796	398	1	
SANDUSKY	2	61,792	30,896	752	376	12	726	363	12	
SENECA	2	58,683	29,342	828	414	14	824	412	14	
SHELBY	1	47,910	47,910	579	579	12	573	573	12	
TUSCARAWAS	2	90,914	45,457	1,293	647	14	1,346	673	1:	
UNION	1	40,909	40,909	423	423	10	402	402	10	
VAN WERT	1	29,659	29,659	588	588	20	564	564	19	
VINTON	1	12,806	12,806	288	288	22	295	295	23	
WASHINGTON	2	63,251	31,626	893	447	14	858	429	14	
WAYNE	2	111,564	55,782	1,515	758	14	1,472	736	1:	
WILLIAMS	1	39,188	39,188	593	593	15	587	587	1:	
WOOD	3	121,065	40,355	1,130	377	9	1,131	377	(
STATEWIDE 88	127	11,353,140	89,395	137,946	1,086	12	138,108	1,087	12	

All population figures based on estimated 2000 U.S.Census

 \ast The judge of Auglaize County also has Probate Division jurisdiction.

COURTS OF COMMON PLEAS - DOMESTIC RELATIONS DIVISION TERMINATIONS OF MARRIAGES OVERALL CASELOADS 2000

	CASES PENDING	NEW	REACTIVATIONS AND	TOTAL	TOTAL TERMIN-	CLEARANCE	CASES PENDING	CASES PENDING BEYOND TIME
<u>COUNTY</u>	<u>JANUARY I</u>	<u>FILINGS</u>	<u>TRANSFERS</u>	<u>CASES</u>	<u>ATIONS</u>	<u>RATE</u>	DECEMBER 31	GUIDELINES
ADAMS	56	157	0	213	157	100.0%	56	0
ALLEN	162	626	21	809	628	97.1%	181	0
ASHLAND	79	249	3	331	255	101.2%	_76	0
ASHTABULA	400	630	33	1,063	725	109.4%	338	28
ATHENS	97	277	0	374	244	88.1%	130	8
AUGLAIZE	58	209	H	278	218	99.1%	60	0
BELMONT	85	358	20	463	350	92.6%	113	3
BROWN	159	303	2	464	293	96.1%	171	25
BUTLER	749	1,709	33	2,491	1,787	102.6%	704	4
CARROLL	38	164	0	202	173	105.5%	- 29	0
CHAMPAIGN	72	255	18	345	249	91,2%	96	3
CLARK	291	866	2	1,159	853	98.3%	306	6
CLERMONT	333	1,037	145	1,515	1,178	99.7%	337	15
CLINTON	100	287	2	389	259	89.6%	130	5
COLUMBIANA	249	584	14	847	587	98.2%	260	8
COSHOCTON	46	189	30	265	223	101.8%	42	0
CRAWFORD	92	271	19	382	276	95.2%	106	1
CUYAHOGA	2,464	5,477	474	8,415	6,056	101.8%	2,359	241
DARKE	102	290	1	393	286	98.3%	107	1
DEFIANCE	102	244	0	346	236	96.7%	110	2
DELAWARE	112	441	0	553	421	95.5%	132	0
ERIE	236	359]4	609	378	101.3%	231	6
FAIRFIELD	230	694	13	937	681	96.3%	256	12
FAYETTE	140	218	0	358	284	130.3%	74	9
FRANKLIN	2,110	5,350	394	7,854	5,767	100.4%	2,087	121
FULTON	71	235	2	308	213	89.9%	95	1
GALLIA	56	2.32	0	288	237	102.2%	51	0
GEAUGA	152	400	11	563	378	92.0%	185	6
GREENE	283	706	N	1,000	796	111.0%	204	14
GUERNSEY	78	265	5	348	289	107.0%	59	0
HAMILTON	152	3,271	0	3,423	3,319	101.5%	104	0
HANCOCK	158	352	3	513	360	101.4%	153	15
HARDIN	66	181	84	331	273	103.0%	58	2
HARRISON	14	63	0	77	58	92.1%	19	0
HENRY	82	119	2	203	112	92.6%	91	0
HIGHLAND	125	288	0	413	283	98.3%	130	6
HOCKING	50	214	0	264	194	90,7%	70	1
HOLMES	31	84	3	118	95	109.2%	23	0
HURON	121	354	18	493	342	91.9%	151	5
JACKSON	59	209	2	270	185	87.7%	85	9
JEFFERSON	81	369	12	462	353	92.7%	109	1
KNOX	112	271	2	385	290	106.2%	95	0
LAKE	494	956	70	1,520	1,038	101.2%	482	11
LAWRENCE	201	523	16	740	549	101.9%	191	9
LICKING	343	792	61	1,196	869	101.9%	327	7
LOGAN	83	267	10	360	273	98.6%	87	2
LORAIN	555	1,318	13	1,886	1,394	104.7%	492	6

COURTS OF COMMON PLEAS - DOMESTIC RELATIONS DIVISION TERMINATIONS OF MARRIAGES OVERALL CASELOADS (continued) 2000

COUNTY	CASES PENDING JANUARY I	NEW FILINGS	REACTIVATIONS AND TRANSFERS	TOTAL <u>CASES</u>	TOTAI. TERMIN- ATIONS	CLEARANCE RATE	CASES PENDING <u>DECEMBER 31</u>	CASES PENDINO BEYOND TIME GUIDELINES
LUCAS	974	2,358	102	3,434	2,440	99.2%	<u>994</u>	50
MADISON	69	229	102 6	304	2,440	95.3%	80	4
MAHONING	469	- 935	3	1,407	937	99.9%	470	16
MARION	196	407	5	608	493	119.7%	115	4
MEDINA	323	733	16	1,072	697	93.1%	375	0
MEIGS	45	135	2	182	134	97.8%	48	0
MERCER	53	166	20	239	175	94.1%	64	2
MIAMI	170	568	2	740	581	101.9%	159	1
MONROE	15	55	0	70	60	109.1%	10	0
MONTGOMERY	1,005	2,908	26	3,939	2,938	100.1%	1,001	21
MORGAN	24	95	0	119	87	91.6%	32	0
MORROW	97	166	0	263	174	104.8%	89	12
MUSKINGUM	137	540	4	681	547	100.6%	134	1
NOBLE	27	57	0	84	64	112.3%	20	3
OTTAWA	106	208	0	314	214	102.9%	100	9
PAULDING	45	120	0	165	128	106.7%	37	0
PERRY	-52	169	4	225	187	108.1%	-38	0
PICKAWAY	83	287	3	373	295	101.7%	78	3
PIKE	52	210	1	263	205	97.2%	58	2
PORTAGE	404	812	25	1,241	939	112.2%	302	7
PREBLE	83	254	1	338	246	96.5%	92	3
PUTNAM	32	142	2	176	127	88.2%	49	0
RICHLAND	283	716	11	1,010	747	102.8%	263	8
ROSS	188	494	9	691	493	98.0%	198	27
SANDUSKY	135	332	3	470	335	100.0%	135	11
SCIOTO	235	579	7	821	595	101.5%	226	14
SENECA	104	297	0	401	313	105.4%	88	0
SHELBY	86	260	7	353	285	106.7%	68	0
STARK	759	2,014	8	2,781	2,025	100.1%	756	3
SUMMIT	1,090	2,482	28	3,600	2,575	102.6%	1,025	23
TRUMBULL	589	1,265	53	1,907	1,324	100,5%	583	0
TUSCARAWAS	183	527	11	721	552	102.6%	169	3
UNION	44	255	2	-301	240	93.4%	61	F
VAN WERT	66	152	8 	226	178	111.3%	48	0
VINTON	19	85		105	89	103.5%	16	0
WARREN	272	765	39	1,076	800	99.5%	276	5 2019/00/00/00/00/00
WASHINGTON	96	356	0	452	343	96.3%	109	l
WAYNE	224	620	3	847	629	101.0%	218	0
WILLIAMS	84	289	2	375	298	102.4%	77	3
WOOD	230	538	10	778	557	101.6%	221	11
WYANDOT	35	128	2	165	118	90.8%	47	2
STATEWIDE	21,112	56,421	2,000	79,533	58,852	100.7%	20,681	843
00								

COURTS OF COMMON PLEAS - DOMESTIC RELATIONS DIVISION TERMINATIONS OF MARRIAGES TERMINATIONS

<u>COUNTY</u>		TESTED ** MAGISTRATE	** TRIAL JUDGE N	BY ** MAGISTRATE	VOLUNTARY DISMISSAL	MEDIATION/ <u>CONCILIATION</u>	BANKRUPTCY STAY / INTER- LOCUTORY <u>APPEAL</u>	TRANS- FERRED <u>OUT</u>	PRIVATE JUDGE	UNAVAIL- ABILITY <u>OF PARTY</u>	OTHER TERMIN- <u>ATIONS</u>	TOTAL TERMIN- <u>ATIONS</u>
ADAMS	29	102	6	4	13	0	0	0	0	0	3	157
ALLEN	288	182	45	3	77	0]	0	0	0	32	628
ASHLAND	153	50	0	35	10	2	0	1	0	0	4	255
ASHTABULA	83	469	18	1	108	4	0	15	0	0	27	725
ATHENS	0	111	5	76	25	0	0	0	0	0	27	244
AUGLAIZE	139	0	39	0	23	4	3	1	0	0	9	218
BELMONT	281	0	10	0	36	0	0	6	-0	0	17	350
BROWN	1	220	0	26	44	0	0	0	0	0	2	293
BUTLER	986	310	84	54	120	0	0	23	0	0	210	1,787
CARROLL	151	0	2	0	19	0	0	0	0	0	l neverte el transmission	173
CHAMPAIGN	108	56	7	16	17_	27	2	0	0	- 6	10	249
CLARK	540	0	61	146	65	2	0	0	0	0	39	853
CLERMONT	173	513	34	210	95	90	1	1	0	0	61	1,178
CLINTON		114	0	108	30	0) 1	0	0	4	259
COLUMBIANA	241	211	12	16	35	1	1	4	0	0	66	587
COSHOCTON	69	90	5 chateleuro e Sauro reces	7 	14 	0 Natalalaran manatas in ana mantas	0	l Antoine a secondar	0 Next the last is in the last side	0 64465346444444444	37 	223
CRAWFORD	0	198	0	18	23	16	3	0	0	3	15	276
CUYAHOGA	3,869	1,034	4	5 	695	0	15	376	7 National Anna Anna Anna Anna Anna Anna Anna A	0	51	6,056
DARKE	-223	- 1	4	31	22	0		0	0	1	3	286
DEFIANCE	140	34	2 5355555555555555555555555555555555555	27	31	0	0	l Secondations	0 	0 	1 2004/00/2002	236
DELAWARE	194	157	je se l	28	39	0	0	0	0	0	2	421
ERIE	203	15	24	63	52 Maria da defensação	3 	5 National Anna Anna Anna Anna Anna Anna Anna A	0 Amintan adap di safa d	0 1915 - 1915 - 1915 - 1915 - 1915 - 1915 - 1915 - 1915 - 1915 - 1915 - 1915 - 1915 - 1915 - 1915 - 1915 - 1915 -	2 Socialisti Maleriana	11 המשלימים המשלימים	378
FAIRFIELD	589	5	2	3	54	0	4	l	0	0	23	681
FAYETTE	0	17	23	189	11	0	0	2	0	0	42	284
FRANKLIN	4,781		27	0	330	225	67	83	10	200	43	5,767
FULTON	79	76	11 Makabasa	21 1254-00-1260-1260-1260	23	0 00.2014.001.0000.0000.0000.0000	0 2019/10/2019/00/2019	1 	0	0 Astalissonsylaad	2 19.000000000000	213
GALLIA	165	0	2	34	29	0	0	0	0	0	7	237
GEAUGA	100	173	4 	18 	57	 	1	7 aniliticatesteri	0 Antio (1995)	l Handalari	16 Statesta	378
GREENE	435	0	155	0	91	0	0	0	0	0	115	796
GUERNSEY	5	0	19	215	35	3	0	l Saint Saint	0	5	6	289
HAMILTON	2,300	0	686	0	331	0	2	0	0	0	0	3,319
HANCOCK	4	285	5	31	29 20	0	0	3	0	0	3	360
HARDIN	10	75	13	95	38		0	0	0	28	13	273
HARRISON	17	28	2	7	3	0	0	1	0	0	0	58
HENRY	35	68	0	4	5	0	0	0	0	0	0	112
HIGHLAND	0	125	0	117	37	0	0	0	0	0	4 2	283
HOCKING	130	19	2	9	31	0	0 - 1 - 5 - 5 1	0	0	0	and a second second second	194
HOLMES	0	68	0	14 tae	6	0	1	0	0	0	6	95
HURON	137	1	22	128	23	4	1	1	0	0	25	342
JACKSON	70	99	0	0	13	0	1	0	0	0	2	185
JEFFERSON	185	16	71	19	27	0	0	4	0	0	31	353
KNOX	1 13	226	2	27 941	16 00	1	0	0	0	0	17	290
LAKE LAWRENCE	13 373		4	841 17	99 54	0	68	12	0	0	0	1,038 549
LICKING	373 484	11 0	14	ana shake ay see she ay s	والمحمد والموجد المراجع والمراجع	0 70	1	10 A	0 4	0 0	69 00	the constant sector and a
COMPARED AND AND AND AND AND AND AND AND AND AN	balance positivano el merendo el ser	where the second se	40 °	164	81	70	4	0	serverenes energe	a de la companya de La companya de la comp	22	869
LOGAN	21	204	8	4	24	0	0	0 14	0	0	12	273
LORAIN	l,165	0	2	0	142	0	17	14	0	2	52	1,394

COURTS OF COMMON PLEAS - DOMESTIC RELATIONS DIVISION

TERMINATIONS OF MARRIAGES TERMINATIONS (continued)

2000

	** 111/	WAITENTED AN	** 70	141 DV **	WALLANT ANY	MEDI (PROVI	BANKRUPTCY STAY / INTER-	TRANS-	0011/1712	UNAVAIL-	OTHER	TOTAL
<u>COUNTY</u>	JUDGE	ONTESTED ** <u>MAGISTRATE</u>	JUDGE	IAL BY ** <u>MAGISTRATE</u>	VOLUNTARY <u>DISMISSAL</u>	MEDIATION/ <u>CONCILIATION</u>	LOCUTORY <u>APPEAL</u>	FERRED <u>OUT</u>	PRIVATE <u>JUDGE</u>	ABILITY <u>OF PARTY</u>	TERMIN- <u>ATIONS</u>	TERMII <u>Ation</u>
LUCAS	1,989	12	-19	1	191	51	1	12	0	0	164	2,44
MADISON	133	15	1	40	13	2	ł	0	0	0	19	22
MAHONING	774	15	19	0	57	17	0	8	0	0	47	92
MARION	428	0	20	0	21	0	0	0	0	0	24	49
MEDINA	349	113	59	51	69	24	13	3	0	1	1\$	69
AEIGS	81	0	32	1	17	0	0	1	0	0	2	13
MERCER	0	69	0	72	14	1	0	0	0	8	11	17
ИІАМІ	150	361	0	9	41	0	0	1	0	0	19	58
IONROE	30	0	28	0	2	0	0	0	0	0	0	6
MONTGOMERY	1,828	0	745	1	204	4	13	6	0	2	135	2,93
MORGAN	61	0	17	0	8	0	0	1	0	0	0	8
MORROW	53	4	0	104	13	0	0	0	0	0	0	17
MUSKINGUM	0	461	- 0-	18	50	1	0	0	0	3	14	54
NOBLE	20	0	33	0	9	0	0	0	0	0	2	6
DTTAWA	0	110	0	84	17	2	0	1	0	0	0	21
PAULDING	92	0	22	0	12	0	0	0	0	0	2	12
PERRY	93	7	0	17	16	4	4	5	0	0	41	18
PICKAWAY	201	2	50	4	31	0	1	1	0	0	5	29
ике	169	0	5	0	23	0	0	0	0	0	8	20
ORTAGE	645	21	91	16	115	0	0	0	0	0	51	93
PREBLE	98	1	84	27	31	0	0	2	0	0	3	24
UTNAM	48	0	62	0	14	0	0	analan katalah katala I	0	0	2	12
UCHLAND	304	180	24	143	76	1	0	0	0	S S I	18	74
ROSS	349	11	36	34	333 333 334 335 335 335 335 335 335 335	en de la companya en estadormente I	0		0 0	onalisette et en	20	49
SANDUSKY	147	0	142	0	19	1	0	5	0	0	21	33
SCIOTO	453	1	26	0	71	6	1		0	0	36	59.
SENECA	16	217	0	53	19	0	3	0	0	0	5	31
HELBY	0	165	ooneapa,eess 1	88	26	0	0 0	ansiyaanse 174000 1	0 0	0 0	4 4	28:
STARK	384	1,228	110	35	97	0		12	0	0	158	2,02
UMMIT	1,457	682	82	22	202	0	0	2	0	1	127	2,57:
RUMBULL	844	150	15	0	154	0	0	20	0	4	137	1,32
USCARAWAS	3	501	0	0	29	0	0	4	0	0	15	55.
INION	105	1	94	0	29 29	0	2	Na syer	0	0	8	24
AN WERT		143		0	18	area a an 11	2	5	с. 9 О	0 0	8	۲۹ 171
/INTON	0	145 0	79	0	9	- 0	0	5 0	0	0	о 1	8
VARREN	456	3	195	0 37	38	20	J	5	0	0	45	o 804
ASHINGTON	269	0	34	0	38 34	1	0	, 0	0	0	4) 	34:
VAYNE	203 0	v 391	4	130		1	0 1	0 4	0 0	0 5	44	-14. 62!
VILLIAMS	71	196		150	49 29	0	0	4 0	0	0	44	02 29
/OOD	71 77	321	0 1	1 86	29 49	0	0 0	U []	U 1	0	11	Ser ner al angere
YANDOT	an a	78	ı 0	20	49 10	en konstanten harden om		11 1	1 0	www.cence.com/com/com/com/com/com/com/com/com/com/		551
	4					3	0	l de la		0	2	118
TATEWIDE	31,153	10,824	3,607	3,925	5,141	595	245	693	22	273	2,374	58,852

COURTS OF COMMON PLEAS - DOMESTIC RELATIONS DIVISION DOMESTIC VIOLENCE OVERALL CASELOADS

<u>COUNTY</u>	CASES PENDING JANUARY I	NEW <u>FILINGS</u>	REACTIVATIONS AND <u>TRANSFERS</u>	ТОТАL <u>ÇASES</u>	TOTAL TERMIN- ATIONS	CLEARANCE <u>RATE</u>	CASES PENDING <u>DECEMBER 31</u>	CASES PENDING BEYOND TIME <u>GUIDELINES</u>
ADAMS	7	89	0	96	94	105.6%	2	1
ALLEN	4	54	3	61	55	96.5%	6	4
ASHLAND	2	22	0	24	21	95.5%	3	2
ASHTABULA	5	36	0	41	38	105.6%	3]
ATHENS	3	71	0	74	59	83.1%	15	12
AUGLAIZE	2	7	0	9	9	128.6%	0	0
BELMONT	2	30		33	26	83.9%	7	1
BROWN	1	91	0	92	85	93.4%	7	0
BUTLER	128	1,131	142	1,401	1,377	108.2%	24	0
CARROLL	0	19	0	19	18	94.7%	1	0
CHAMPAIGN	2	48	2	52	52	104.0%	0	0
CLARK	2	237	0 	239	233	98.3%	6	0
CLERMONT	21	636	91	748	748	102.9%	0	0
CLINTON	14	114 www.com	0	128	104	91.2%	24	13
COLUMBIANA	6	.64	1		67	103.1%	4	~ -1
COSHOCTON	0	8	l Michiel Contraction (Michiel Contraction)	9 81.538/88/88/88/88	8 1997 - 1997 - 1997 - 1997 - 1997 - 1997 - 1997 - 1997 - 1997 - 1997 - 1997 - 1997 - 1997 - 1997 - 1997 - 1997	88.9%	1 Manager (1999)	0
CRAWFORD	2	64	1	67	61	93,8%	6	3
CUYAHOGA	34	311	100	445 101	401	97.6%	44	32
DARKE DEFIANCE	2	107	12	121	119	100.0%	2	0
DELAWARE	0 5	13 52	0	13 50	10	76.9%	3	0
ERIE	3 18	53 255	0 6	58 279	48 249	90.6% 95.4%	10 30	8
FAIRFIELD	13	253 60	3	76	249 66	95.4% 104.8%		20 4
FAYETTE	2	67	4	73	62	87.3%	11	ана (т. 1995) О
FRANKLIN	41	735	101	877	828	99.0%	49	0
FULTON	1	8	0	9	7	87.5%	2	0
GALLIA	3	59	4	66	63	100.0%	3	1
GEAUGA	1	32	0	33	26	81.3%	7	3
GREENE	0	210	0	210	210	100.0%	0	0
GUERNSEY	l	61	5	67	66	100.0%	1	0
HAMILTON	0	910	0	910	910	100.0%	0	0
HANCOCK	17	81	2	100	89	107.2%	11	6
HARDIN	6	42	0	48	43	102,4%	5	4
HARRISON	0	15	2	17	13	76.5%	4	1
HENRY	0	13	0	13	11	84.6%	2	0
HIGHLAND	1 1	110	0	121	96	87.3%	25	22
HOCKING	5	37	0	42	41	110.8%	1	0
HOLMES	1	24	3 webentiverniste en ninseen h	28	26	96.3%	2	0
HURON	4	58	4	66	60	96.8%	6	2
JACKSON	0	8	0	8 Malasidasing selection	4	- 	4 Navistana akazar	4
JEFFERSON	2	32	0	34	30	93.8%	4	4
KNOX	0	0	0	0	0	-	0	0
LAKE	15	28	0	29 84	27	96.4%	2	0
LAWRENCE	15	68 /10	1	84 138	79 412	114.5%	5	4
LICKING LOGAN	9	419	0	428	413	98.6% 01.7%	15	0
LOGAN	1 9	131 175	2	144 179	122	91.7%	22	6 1
FOUND	3	1/2	0	178	173	98,9%	5	

COURTS OF COMMON PLEAS - DOMESTIC RELATIONS DIVISION DOMESTIC VIOLENCE OVERALL CASELOADS (continued)

COUNTY	CASES PENDING JANUARY I	NEW FILINGS	REACTIVATIONS AND TRANSFERS	TOTAL CASES	TOTAL TERMIN- ATIONS	CLEARANCE RATE	CASES PENDING DECEMBER 31	CASES PEND BEYOND TIN GUIDELINE
LUCAS	34	557	<u>1</u>	<u>592</u>	<u>554</u>	<u>99,3%</u>	-38	<u>oci, 19</u>
MADISON	3	351 11	0	14		127.3%	0	0
MAHONING	37	772	10	819	751	96.0%	68	43
MARION	10	86	1		92	105.7%	5	1
MEDINA	12	264	0	276	263	99.6%	13	0
MEIGS	0	20	0	20	18	90.0%	2	1
MERCER	1		17	43	43	102.4%	0	0
MIAMI	9	123	0	132	118	95.9%	14	4
MONROE	1	3	1	5	4	100.0%	i i i i i i i i i i i i i i i i i i i	0
MONTGOMERY	149	1.045	2	1,196	1,070	102.2%	126	0
MORGAN	0	2	l.	3	3	100.0%	0	0
MORROW	4	16	0	20	6	37.5%	14	0
MUSKINGUM	5	107	2	114	112	102.8%	2	0
NOBLE	0	1	0	1	1	100.0%	0	0
DTTAWA	16	46	0	62	48	104.3%	14	0
PAULDING	1	12	0	13	13	108.3%	0	0
ERRY	0	21	0	21	21	100.0%	0	0
ICKAWAY	3	24	0	27	26	108.3%		
IKE	10	29	4	43	37	112.1%	6	5
ORTAGE	9	72	2	83	76	102.7%	7	
REBLE	0	151	0	151	151	100.0%	0	0
UTNAM	7	8	16	31	30	125,0%	1	0
UCHLAND	7	71	2	80	67	91,8%	13	0
OSS	11	37	0	48	39	105,4%	9	6
ANDUSKY	17	86	1	104	91	104.6%	13	7
CIOTO	14	142	6	162	149	100.7%	13	11
ENECA	3	280	13	296	289	98.6%	7	0
HELBY	4	35	0	39	34	97.1%	5	2
TARK	27	211	0	238	207	98.1%	31	9
UMMIT	27	441	0	468	438	99.3%	30	9
RUMBULL	37	275	2	314	243	87.7%	71	0
USCARAWAS	4	74	1	79	79	105.3%	0	0
NION	1	9	0	10	9	100.0%	1	0
AN WERT	3	65	25	93	87	96.7%	6	0
INTON	3	50	2	55	51	98.1%	4	0
ARREN	42	216	73	331	313	108.3%	18	8
ASHINGTON	3	100	0	103	88	88.0%	15	7
/AYNE	4	47	I.	52	48	100.0%	4	0
/ILLIAMS	3	19	0	22	22	115.8%	0	0
/OOD	18	168	3	189	173	101.2%	16	8
YANDOT	1	44	10	55	54	100.0%	1	1
TATEWIDE	947	12,608	687	14,242	13,279	99.9%	963	302

COURTS OF COMMON PLEAS - DOMESTIC RELATIONS DIVISION DOMESTIC VIOLENCE TERMINATIONS

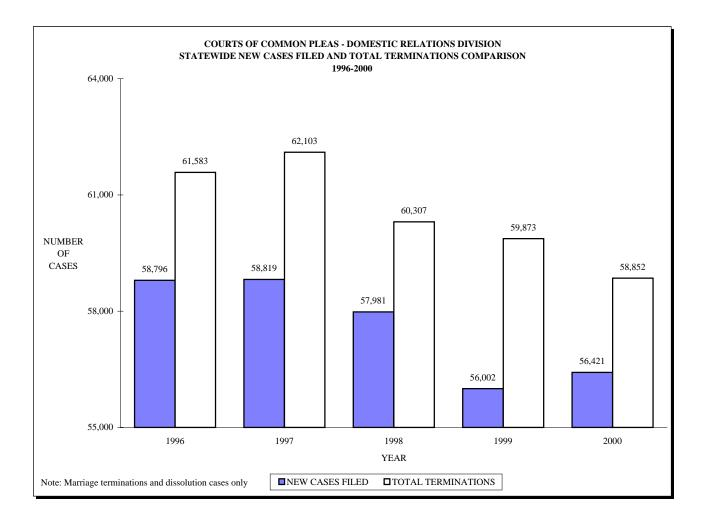
<u>COUNTY</u>	** UNCONTEST JUDGE MAG	TED ** <u>ISTRATE</u>	** TRL <u>JUDGE</u>	41. BY ** <u>MAGISTRATE</u>	VOLUN- TARY DIS- <u>MISSAL</u>	MEDIATION/ <u>CONCILIATION</u>	BANKRUPTCY STAY/INTER- LOCUTORY <u>APPEAL</u>	, TRANS- FERRED <u>OUT</u>	PRIVATE JUDGE	UNAVAIL- ABILITY OF <u>PARTY</u>	OTHER TERMIN- <u>ATIONS</u>	TOTAL TERMIN- <u>ATIONS</u>
ADAMS	0	5	2	54	19	0	0	0	0	0	14	94
ALLEN	0	13	1	10	10	0	l	0	0	0	20	55
ASHILAND	1	6	0	12	2	0	0	0	0	0	0	21
ASHTABULA	18	4	1	0	5	0	0	0	0	0	10	38
ATHENS	0	0	-13	23	16	0	0	2	0	0	5	59
AUGLAIZE	5	0	2	0 1971 - 1975 - 1976 - 1977 - 1977 - 1977 - 1977 - 1977 - 1977 - 1977 - 1977 - 1977 - 1977 - 1977 - 1977 - 1977 -	2	0	0	0	0	0	0	9
BELMONT	0	0	0	0	3	0	0	2	0	0	21	26
BROWN	1	11	0 1970: Santa Sant	21 2015/00/00/00/00/00/00/00/00/00/00/00/00/00	52	0	0	0	0	0 600-00-00-00-00-00-00-00-00-00-00-00-00-	0	85
BUTLER	0	0	8	367	673	0	0	0	0	0	329	1,377
CARROLL	6	0	11	0	0	0	0	0	0	0	1	18
CHAMPAIGN	0	6	1	-18	21	0	0	0	0	4	2	52
CLARK	0	0	81 16	12	66	0	0	0	0	0 ••	74	233
CLERMONT	0	0		466	153	0	0	0	0	38	76	748
CLINTON COLUMBIANA	0 2	5 33	25 3	20 9	43 11	0 0	0	0 1	0 0	0 0	11 Q	104 67
COSHOCTON	2 0	ు 0	ر 4	9 0	11 0	0	0 0	1 0	0 0	0 0	8 4	67 8
CRAWFORD	0	12	- 0	38	6	v 1	0	0	0	0	4	61
CUYAHOGA	129	75	2	0	132	0 0	0 0	9 59		0	3	401
DARKE	58	2	4	10	41	0	0	0	Ó	3	i i i	119
DEFIANCE	6	0	0	8000-99 (******** 1	3	0	0	0	0	0	0	10
DELAWARE	0	26	Ē		20	0	0	0	0	Û	0	48
ERIE	1	44	46	31	110	0	0	1 1	0	0	16	249
FAIRFIELD	0	20	1	17	14	0	0	0	0	0	14	66
FAYETTE	0	0	9	42		0	0	0	0	0	0	62
FRANKLIN	258	27	134	0	126	1	0	19	0	175	88	828
FULTON	2	1	0	0	3	0	0	0	0	0	1	7
GALLIA	0	0	19	4	16	0	0	0	0	0	24	63
GEAUGA	0	4	0	10	8	0	1	0	0	1	2	26
GREENE	0	114	0	96	0	0	0	0	0	0	0	210
GUERNSEY	3]	10	37	11	0	0	0	0	2	2	66
HAMILTON	0	0	13	543	354	0	0	0	0	0	0	910
HANCOCK	0	28	7	H 	28	0	0	3	0	0	12	89
HARDIN	3	0	0	17	12	0	0	0	0	9	2	43
HARRISON	0	11	0 644555555	0 ####################################	l Nielest Villesensen	 	0 1999/1999/1999	0	0 Series (Series (0 2019-11-12-12-12-12-12-12-12-12-12-12-12-12-	0	13 2004/00/00
HENRY	9	0	0	0	2	0	0	0	0	0	0	11
HIGHLAND	0	0	5 Sectoria	63	28	0	0 2010-00	0	0	0	0	96
HOCKING	1	0	14	10	15	0	0	0	0	0	0	41
HOLMES HURON	0	6	1	12	3	0	0	1	0	1	2	26
JACKSON	0	0	9	41	s 1	0	0	0	0	0	5	60
JEFFERSON	2 2	0 0	0	0	2 7	0 0	0 0	0	0 1	0 0	0 17	4 30
KNOX	2 0	0 0	2 0	1 0	/ 0	0 0	0 0	U 0	1 0	U 0	17 0	050 See
LAKE	2	0	20	1	4	0	0	0	0	0	0	27
LAWRENCE	42	0	20 0	-1 0	4 4	0	0 0	0 3	0 0	0 0	30	27 79
LICKING	42 0	0	16	219	136	0	0	2	0	8	30	413
LOGAN	21	23	10 0	8496 6 426999 1	1 5 0 74	0	0 0	4 0	0	b 1	92 2	122
LORAIN	82	5	0	0	13	0	0	0	0 0	0	73	173
			an sa sa San San San San San San San San San Sa	en an geologie Station br>Station Station	ana sana ta kata kata kata kata kata kata kata k		aansen Mariako	na na stri Madri	energi (BAAMBAA	en e	n spinite (Station)	en en el composito de la compos La composito de la composito de

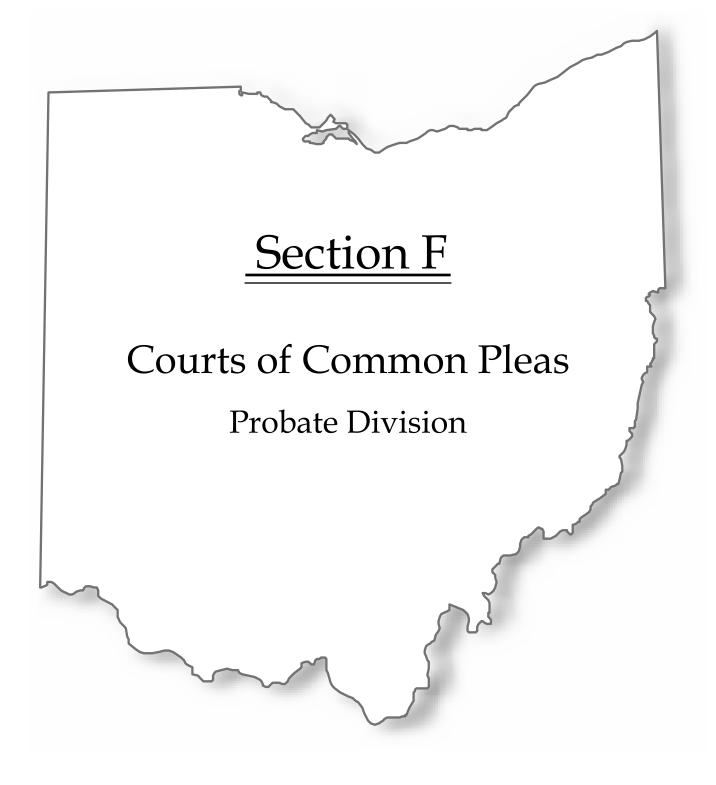
COURTS OF COMMON PLEAS - DOMESTIC RELATIONS DIVISION

DOMESTIC VIOLENCE TERMINATIONS (continued)

2000

					VOLUN-		BANKRUPTCY STAY/INTER-	, TRANS-		UNAVAIL-	OTHER	TOTAL
COUNTY		NTESTED ** MAGISTRATE	** TRL JUDGE	AL BY ** MAGISTRATE	TARY DIS- MISS <u>AL</u>	MEDIATION/ CONCILIATION	LOCUTORY APPEAL	FERRED OUT	PRIVATE JUDGE	ABILITY OF PARTY	TERMIN- ATIONS	TERMIN- <u>ATIONS</u>
	<u>JUDGE</u>	under der der der der der der der der der	alation and a second		and and a state of the second		and a second		Series Series	an a statistic and the		harman an a
LUCAS	0	30	1	323	100	0	0		0	0	99	554
MADISON	1	0	6	l A	5	0	0	0	0	0	1	14 761
MAHONING	3	510	0	0	1	0	0	0	0	2	235	751
MARION	39	0	38	0	7	0	0	0	0	0	8	92
MEDINA	4	42	10	139	65	0	0	0	0	3	0	263
MEIGS	0	0	5	0	13	0	0	0	0	0	0	18
MERCER	13]	13	2	14	0	0	0	0	0	0 61	43
MIAMI	0	0	0	54	13	0	0	0	0	0	51	118
MONROE	0	0	4	0	0	0	0	0	0	0	0	4
MONTGOMERY	0	0	0	755	113	0	0	0	0	0	202	1,070
MORGAN	1	0	1	0	0	0	0	1	0	0	0 0	
MORROW	0	0	0	5	 26	0	0	0	0	0	0 7) 110
	0 0	35 0	0 0	40 0	26 I	0 0	0	0	0	4 0	0	112
NOBLE	talan alka jarah sa		onienie (esonenienie	a de servicio de la composición de la c	สารที่สาราชสาราชสาราชสาราช	ala nana kanangalan di	0	0	0	Secole Bard Secole S	a alamadas arteolog	 •
	1		0	27	9	0	0	0	0	0	0	48
PAULDING	6	0	4	0	3	0	0	0	0	0	0	13
ERRY	0	1	0	11	2	0	0	0	0	0	7	21
ICKAWAY	3	0	1	0	6	0	0	0	0	0	16	2(
IKE	7	0	6	0	14	0	0	0	0	0	10	37
ORTAGE	1	0	2	50 Sectors	18	0	0	0	0	3	2	7 (
REBLE	0	0	148	0		0	0	0	0	0	2	151
UTNAM	0	0	28	0	2	0	0	0	0 (15,000)	0	0	30
UCHLAND	0	0	0	45	22	0	0	0	0	0	0	67
ROSS	3	0	11	2	11	0	0	1	0	0	11	39
SANDUSKY	0	0	5	Ó	12	2	0	0	0	-2-9- 1 2-9	71	91
CIOTO	30	46	4	6	27	0	0	0	0	1	35	149
ENECA	106	27	18	74	48	0	0	3	0	2	S S S 11	289
HELBY	1	3	1 2010	16	9	0	0	0	0	4	0	34
TARK	0	0	0	143	13	0	0	0	0	0	51	207
UMMIT	1	1	0	319	35	0	0	0	0	0	82	438
RUMBULL	1	123	0	0	96	0	0	0	0	0	23	243
USCARAWAS	2	61	0	1	13	0	0	0	0	0	2	79
INION	0	0 60	4	0	1	0	0	0	0	0	4	9
AN WERT	0	59 0	0	0	19 9	2	0	0	0	1 	6 - 2	87
INTON VARDEN	5		28	6	and a second state of the second second	0	0	0	0	an estado estado estado estado esta	and a state of the second s	51
VARREN	0	0	6	153	18	1 1	0	0	0	0	135	313
ASHINGTON	22	0	46	0	9	1	0	0	0	1	9	88
AYNE	1	3	16	4	12	0	0	0	0	4	8	48
ALLIAMS	16	1	0	0	5	0	0	0	0	0	0	22
/OOD	22	46 5	20	41	18	0	0	3	0	1	22	173
/YANDOT	0	<u> - 7</u>	5	23	17	1	0	- 1	0	0	0	54
TATEWIDE	943	1,489	911	4,459	3,073	10	2	103	2	270	2,017	13,279





COURTS OF COMMON PLEAS - PROBATE DIVISION COMPOSITE REPORT FORM FOR THE ENTIRE STATE 2000

CASES PENDING CASES CASES CASES PENDING JANUARY 1 <u>FILED</u> CLOSED DECEMBER 31 DECEDENT'S ESTATES 63,875 67,036 65,874 65,037 **GUARDIANSHIPS OF MINORS** 23,511 4,318 4,212 23,617 GUARDIANSHIPS OF INCOMPETENTS 30,702 5,789 5,104 31,387 EMERGENCY, LIMITED AND INTERIM GUARDIANSHIPS Х Х Х 622 CONSERVATORSHIPS 321 83 97 307 TESTAMENTARY TRUSTS 11,847 738 976 11,609 CIVIL ACTIONS 2,704 2,614 2,582 2,492 ADOPTIONS 2,188 5,800 5,693 2,295 MENTAL ILLNESS AND MENTAL RETARDATION 1,971 5,111 5,191 1,891 MINORS' SETTLEMENTS 1,416 1,281 1,881 1,746 WRONGFUL DEATH 397 244 280 361 DELAYED REGISTRATION AND CORRECTION OF BIRTH Х 995 972 Х CHANGE OF NAME Х 4,507 4,382 Х TOTALS 138,585 99,206 97,763 140,502 MARRIAGE APPLICATIONS GRANTED DURING YEAR 90,939

COURTS OF COMMON PLEAS - PROBATE DIVISION

OVERALL CASELOADS

2000	
------	--

	NUMBER	POPUL	ATION PER		TILINGS, TRA D REACTIVAT PER	,		TERMI PER	NATIONS PER 1,000
<u>COUNTY</u>	OF JUDGES	<u>TOTAL</u>	JUDGE	<u>TOTAL</u>	<u>JUDGE</u>	POPULATION	<u>TOTAL</u>	<u>JUDGE</u>	POPULATION
The juc	lges of the following	g counties also have C	General, Domestic Rel	ations, and Juver	nile Division j	urisdiction.			
ADAMS	1	27,330	27,330	223	223	8	216	216	8
HARRISON	1	15,856	15,856	130	130	8	129	129	8
HENRY	1	29,210	29,210	250	250	9	241	241	8
MORGAN	1	14,897	14,897	139	139	9	135	135	9
MORROW	1	31,628	31,628	230	230	7	118	118	4
NOBLE	1	14,058	14,058	89	89	6	104	104	7
WYANDOT	1	22,908	22,908	237	237	10	204	204	9
The juc	lges of the following	g counties have Proba	te Division jurisdictio	n exclusively.					
BUTLER	1	332,807	332,807	2,194	2,194	7	2,547	2,547	8
CLARK	1	144,742	144,742	1,561	1,561	11	1,620	1,620	11
CUYAHOGA	2	1,393,978	696,989	14,586	7,293	10	14,065	7,033	10
ERIE	1	79,551	79,551	739	739	9	772	772	10
FRANKLIN	1	1,068,978	1,068,978	8,397	8,397	8	7,859	7,859	7
GREENE	1	147,886	147,886	1,120	1,120	8	1,005	1,005	7
HAMILTON	1	845,303	845,303	6,987	6,987	8	7,009	7,009	8
LAKE	1	227,511	227,511	1,814	1,814	8	1,965	1,965	9
LORAIN	1	284,664	284,664	2,083	2,083	7	1,996	1,996	7
LUCAS	1	455,054	455,054	4,150	4,150	9	4,157	4,157	9
MAHONING	1	257,555	257,555	2,582	2,582	10	3,185	3,185	12
MONTGOMER	Y 1	559,062	559,062	5,096	5,096	9	4,598	4,598	8
RICHLAND	1	128,852	128,852	1,081	1,081	8	1,046	1,046	8
STARK	1	378,098	378,098	3,660	3,660	10	3,668	3,668	10
SUMMIT	1	542,899	542,899	4,961	4,961	9	4,751	4,751	9
TRUMBULL	1	225,116	225,116	2,206	2,206	10	2,068	2,068	9
-	lges of the following	g counties also have J	uvenile Division juris	diction.					
ALLEN	1	108,473	108,473	1,131	1,131	10	1,214	1,214	11
ASHLAND	1	52,523	52,523	430	430	8	504	504	10
ASHTABULA	1	102,728	102,728	997	997	10	950	950	9
ATHENS	1	62,223	62,223	542	542	9	478	478	8
AUGLAIZE *	1	46,611	46,611	376	376	8	409	409	9
BELMONT	1	70,226	70,226	717	717	10	673	673	10
BROWN	1	42,285	42,285	360	360	9	317	317	7
CARROLL	1	28,836	28,836	236	236	8	190	190	7
CHAMPAIGN	1	38,890	38,890	321	321	8	332	332	9
CLERMONT	1	177,977	177,977	1,150	1,150	6	1,169	1,169	7
CLINTON	1	40,543	40,543	368	368	9	366	366	9
COLUMBIANA		112,075	112,075	890	890	8	905	905	8
COSHOCTON	1	36,655	36,655	352	352	10	362	362	10
CRAWFORD	1	46,966	46,966	434	434	9	478	478	10
DARKE	1	53,309	53,309	564	564	11	546	546	10
DEFIANCE	1	39,500	39,500	365	365	9	344	344	9
DELAWARE	1	109,989	109,989	586	586	5	590	590	5
FAIRFIELD	1	122,759	122,759	963	963	8	933	933	8
FAYETTE	1	28,433	28,433	290	290	10	222	222	8
FULTON	1	42,084	42,084	444	444	11	442	442	11
GALLIA	1	31,069	31,069	329	329	11	305	305	10
GEAUGA	1	90,895	90,895	584	584	6	634	634	7
GUERNSEY	1	40,792	40,792	484	484	12	444	444	11

COURTS OF COMMON PLEAS - PROBATE DIVISION OVERALL CASELOADS (continued) 2000

		POPUL	ATION		TLINGS, TRA D REACTIVAT			TERMINATIONS		
	NUMBER		PER		PER			PER	PER 1,000	
<u>COUNTY</u>	OF JUDGES	TOTAL	<u>JUDGE</u>	TOTAL	JUDGE	POPULATION	<u>TOTAL</u>	JUDGE	<u>POPULATION</u>	
HANCOCK	1	71,295	71,295	695	695	10	680	680	10	
HARDIN	1	31,945	31,945	297	297	9	290	290	9	
HIGHLAND	1	40,875	40,875	605	605	15	531	531	13	
HOCKING	1	28,241	28,241	249	249	9	269	269	10	
HOLMES	1	38,943	38,943	224	224	6	244	244	6	
HURON	1	59,487	59,487	494	494	8	466	466	8	
JACKSON	1	32,641	32,641	283	283	9	212	212	6	
JEFFERSON	1	73,894	73,894	713	713	10	656	656	9	
KNOX	1	54,500	54,500	505	505	9	499	499	9	
LAWRENCE	1	62,319	62,319	612	612	10	668	668	11	
LICKING	1	145,491	145,491	1,133	1,133	8	1,147	1,147	8	
LOGAN	1	46,005	46,005	424	424	9	404	404	9	
MADISON	1	40,213	40,213	308	308	8	345	345	9	
MARION	2	66,217	33,109	530	265	8	608	304	9	
MEDINA	1	151,095	151,095	924	924	6	921	921	6	
MEIGS	1	23,072	23,072	171	171	7	154	154	7	
MERCER	1	40,924	40,924	337	337	8	332	332	8	
MIAMI	1	98,868	98,868	927	927	9	876	876	9	
MONROE	1	15,180	15,180	162	162	11	162	162	11	
MUSKINGUM	1	84,585	84,585	776	776	9	843	843	10	
OTTAWA	1	40,985	40,985	404	404	10	399	399	10	
PAULDING	1	20,293	20,293	177	177	9	193	193	10	
PERRY	1	34,078	34,078	258	258	8	238	238	7	
PICKAWAY	1	52,727	52,727	369	369	7	349	349	7	
PIKE	1	27,695	27,695	206	206	7	214	214	8	
PORTAGE	1	152,061	152,061	985	985	6	967	967	6	
PREBLE	1	42,337	42,337	370	370	9	402	402	9	
PUTNAM	1	34,726	34,726	323	323	9	326	326	9	
ROSS	1	73,345	73,345	665	665	9	636	636	9	
SANDUSKY	1	61,792	61,792	573	573	9	596	596	10	
SCIOTO	1	79,195	79,195	824	824	10	786	786	10	
SENECA	1	58,683	58,683	625	625	11	643	643	11	
SHELBY	1	47,910	47,910	449	449	9	441	441	9	
TUSCARAWAS	1	90,914	90,914	825	825	9	810	810	9	
UNION	1	40,909	40,909	256	256	6	241	241	6	
VAN WERT	1	29,659	29,659	334	334	11	264	264	9	
VINTON	1	12,806	12,806	103	103	8	96	96	7	
WARREN	1	158,383	158,383	1,001	1,001	6	938	938	6	
WASHINGTON	1	63,251	63,251	600	600	9	576	576	9	
WAYNE	1	111,564	111,564	844	844	8	910	910	8	
WILLIAMS	1	39,188	39,188	413	413	11	391	391	10	
WOOD	1	121,065	121,065	805	805	7	775	775	6	
STATEWIDE 88	90	11,353,140	126,146	99,206	1,102	9	97,763	1,086	9	

All population figures based on estimated 2000 U.S.Census

* The judges of Auglaize and Marion Counties also have Domestic Relations Division jurisdiction.

COURTS OF COMMON PLEAS - PROBATE DIVISION DECEDENTS' ESTATES AND WRONGFUL DEATH 2000

		DECEDENT	S' ESTATES			WRONGF		
COUNTY	CASES PENDING JANUARY 1	CASES <u>FILED</u>	CASES <u>CLOSED</u>	CASES PENDING DECEMBER 31	CASES PENDING JANUARY <u>I</u>	CASES FILED	CASES <u>CLOSED</u>	CASES PENDING DECEMBER 3
ADAMS	123	166	157	132	0	0	0	0
ALLEN	706	719	756	669	0	0	0	0
ASHLAND	362	319	355	326	õ	0	0	0
ASHTABULA	371	768	728	411	67	0	2	65
ATHENS	210	271	214	267	0	0	õ	0
AUGLAIZE	274	293	303	264	1	2	3 3	0
BELMONT	534	530	480	584	0	0	0	Ő
BROWN	239	252	237	254	X	0 0	1 1	0
BUTLER	1,444	1,520	1,656	1,308	10	0	10	0
CARROLL	142	1,526	1,050	1,500	0	0	0	0
CHAMPAIGN	142	226	229	147	0	v 1	, I	0
CLARK	999	962	1,078	883	4	13	10	
CLERMONT	470	813	813	470	- 0	0	0	0
CLINTON	212	246	249	209	0	0	0	0 0
COLUMBIANA	711	715	721	705	, Î	0		0
COSHOCTON	225	259	263	221	0	3	3	0
COSHOCION	374	329	203 358	345	0	0	3 0	angewich, kanner
CUYAHOGA		525 8,995	8,398	12,788	0	0 0	0	0 0
Charles and the second s	12,191	akikin dabaken dabak mina	sa malahiri kabilahata kata k	and Manhalan bank sala Cathaine	an een zuwert niet weerstelen weerstelen de	NELLAN NAMES CONSTRUCTION	sineerte ander aan tekenders	antikkon kunstanon
DARKE	371	447	429	389	0	0	0	0
DEFIANCE	171	265	248	188	0	0	0	0
DELAWARE	338	426	429	335	0	0	0	0
ERIE	745	529	513	761	0	0	0	0
AIRFIELD	431	696	650	477		13	6	8
AYETTE	204	213	148	269	0 Minister (Minister)	0 A Markada (Marka)	0 1911-1911-1911	0
RANKLIN	3,988	4,801	4,739	4,050	0	0	0	0
JULTON	259	289	284	264	0 Na 122 Albaha Shiri a Albaha Shiri a Shiri	0 1014-1014-1014-1014	0 0.55555555555555555555555555555555555	0
GALLIA	215	190	165	240	0	0	0	0
GEAUGA	422	401	449	374	2	0	1 2445-0440-0440-04	1
GREENE	702	817	745	774	0	4	4	0
JUERNSEY	196	251	217	230	2 24 Methodae 2010 Constant Alberta	4	6 • • • • • • • • • • • • • • • • • • •	0
IAMILTON	3,561	4,825	4,744	3,642	41	0	41	0
IANCOCK	474	498	486	486	0	7	7	0
IARDIN	206	222	217	211	-0	0	0	0
IARRISON	92	111	95	108	0	0	0	0
IENRY	281	197	190	288	0	0	0	0
IIGHLAND	343	484	387	440	1	0	1	0
IOCKING	120	167	182	105	9	3	7	5
IOLMES	109	157	167	99	1	1	1	1
URON	366	382	353	395	33	3	9	27
ACKSON	312	219	175	356	0	0	0	0
EFFERSON	700	569	508	761	0	0	0	0
NOX	280	386	400	266	0	0	0	0
AKE	1,129	1,299	1,468	960	7	0	1	6
AWRENCE	554	364	459	459	56	14	9	61
JCKING	525	803	827	501	25	14	5	34
.OGAN	335	316	306	345	0 0	0 0	антараа катараа 0	0 0
ORAIN	1,146	1,479	1,459	1,166	Ō	0	0	0

COURTS OF COMMON PLEAS - PROBATE DIVISION DECEDENTS' ESTATES AND WRONGFUL DEATH (continued)

		DECEDEN	TS' ESTATES			WRONGF		
	CASES PENDING	CASES	CASES	CASES PENDING	CASES PENDING	CASES	CASES	CASES PENDING
<u>COUNTY</u>	JANUARY I	FILED	<u>CLOSED</u>	DECEMBER 31	JANUARY I	<u>FILED</u>	CLOSED	DECEMBER
LUCAS	2,296	2,862	2,924	2,234	0	0	0	0
MADISON	363	229	246	346	5	4 view of the second	7	2
MAHONING	3,016	1,748	2,262	2,502	0	0	0	0
MARION	397	372	436	333	1	4	3	2
MEDINA	617	624	671	570	0	0	0	0
MEIGS	457	116	90	483	0	0	0	0
MERCER	244	274	266	252	0	0	0	0
MIAMI	491	646	635	502	19	17	10	26
MONROE	119	115 -	-109	125	0	0	Ø	0
MONTGOMERY	2,575	3,620	3,274	2,921	0	0	0	0
MORGAN	168	114	107	175	0.	0	0	0
MORROW	261	172	86	347	2	0	0	2
MUSKINGUM	508	540	579	469	0	0	0	0
NOBLE	75	68	73	70	0	0	0	0
OTTAWA	291	326	329	288	0	0	0	0
PAULDING	110	133	146	97	0	0	0	0
PERRY	288	175	140	323	9	4	2	11
PICKAWAY	194	247	240	201	3	7	6	4
PIKE	176	154	152	178	32	2	3	31
PORTAGE	619	658	643	634	42	19	18	43
PREBLE	197	281	280	198	4	8	6	6
PUTNAM	133	238	240	131	0	2	2	0
RICHLAND	505	769	722	552	0	2	2	0
ROSS	299	447	439	307	0	0	0	0
SANDUSKY	515	434	473	476	3	~ 1	4	0
SCIOTO	503	534	498	539	0	0	0	0
SENECA	329	432	411	350	0			0
SHELBY	264	344	340	268	0	0	0	0
STARK	1,916	2,311	2,247	1,980	0	0	0	0
SUMMIT	3,068	3,168	3,059	3,177	0	0	0	0
RUMBULL	1,224	1,511	1,324	1,411	8	75	69	14
FUSCARAWAS	568	650	642	576	0	15	15	0
JNION	149	178	163	164	0	0	0	0
AN WERT	195	246	196	245	0	0	0	0
/INTON	79	62	56	85	0	1	1	0
VARREN	447	678	629	496	0	0	0	0
VASHINGTON	315	443	435	323	0	0	0	0
VAYNE	584	632	694	522	0	0	0	0
VILLIAMS	222	305	296	231	0	0	0	0
VOOD	592	640	584	648	0	0	0	0
VYANDOT	194	178	153	219	7	-0	2	5
TATEWIDE	63,875	67,036	65,874	65,037	397	244	280	361

COURTS OF COMMON PLEAS - PROBATE DIVISION GUARDIANSHIPS 2000

		MINOR	s			INCOMPET	ENTS		
COUNTY	CASES PENDING JANUARY 1	CASES <u>FILED</u>	CASES <u>CLOSED</u>	CASES PENDING <u>DECEMBER 31</u>	CASES PENDING JANUARY I	CASES <u>FILED</u>	CASES CLOSED	CASES PENDING DECEMBER 31	EMERGENCY, LIMITE AND INTERIM APPOINTMENTS
ADAMS	52	2	9	45	86	11	13	84	5
ALLEN	665	99	104	660	356	79	72	363	40
ASHLAND	147	18	44	121	151	13	16	148	3
ASHTABULA	119	17	22	114	392	44	50	386	0
ATHENS	72	5	15	62	142	28	21	149	14
AUGLAIZE	67	14		62	65		15	64	4
BELMONT	68	4	14	58	212	40	35	217	7
BROWN	63	5	4 A	64	109	32	11	130	0
BUTLER	413	67	163	317	647	175	166	-656	44
CARROLL	26	8	2	32	96	12	8	100	0
HAMPAIGN	56	9	11	54	95	9	12	92	0
CLARK	854	218	156	916	508	85	80	513	19
LERMONT	160	22	25	157	484	76	90	470	3
CLINTON	88	36	33 second	91	73	4.094.09499999 14	11	76	
OLUMBIANA	a an	31	16	108	291	47	50	288	0
COSHOCTON	67	14	14	67	107	12	18	101	4
RAWFORD	71	15	7	79	95	16	6	105	24
CUYAHOGA	6,635	878	1,083	6,430	5,378	1,212	1,046	5,544	0
DARKE	84	28	21	-,91	169	23	18	174	5
DEFIANCE	103		15	103	111	19	16	114	0
DELAWARE	96	21	18	99	119	14	18	115	6
ERIE	136		33	119	303	67	61	309	29
AIRFIELD	108	12	19	101	284	76	85	275	14
AYETTE	58	4	10	52	108	10	7	111	11
RANKLIN	2,543	711	432	2,822	2,522	485	404	2,603	29
ULTON	61	20	00000000000000000000000000000000000000	70	66	аныка:Мереса 11	20	2,00 5 57	0
ALLIA	46	0	7	39	241	25	11	255	0
EAUGA	117	25	20	122	176	2 9 39	36	179	18
REENE	316	45	48	313	330	61	39	352	0
UERNSEY	29	8	8	29	154	33	25	162	6
IAMILTON	1,817	231	265	1,783	1,381	258	224	1,415	4
IANCOCK	48	19	15	52	224	230 24	 14	234	16
IARDIN	39	6	8	32	95	2. 26	12	109	13
IARRISON	22	0	7 (1), (1), (1), (1), (1), (1), (1), (1),	15	50	≪nerse 7 ¥×400 1	11	40	0
ENRY	 54	3	7	50	53	12	5	60	1
IGHLAND	118	28	23	123	101	13	16	98	33
OCKING	20	6	3	23	67	31	20	78	12
OLMES	20 22	3	8	17	102	24	23	103	9
URON	64	5	6	63	102	24 27	2.3 21	147	www.comerce.com/comerce.com
ACKSON	40	6	3	43	191 90	20	41 []	147 99	6 3
FFERSON		estate de la companya de la company	Noderalder Stader	43 57	259	20 43	34	elentra el sur serie ales	an chair sala an christan
NOX	65	6 6	10 7	3 7 64	239 207	43 20	34 10	268 217	6
AKE	380	58	7 81	04 357	207 662	133	10	674	3
	380 494	an a	n yana kana kana dan da	397 545		il per sed to surger al rel	121 25	a standard standard standard standard	0
AWRENCE	an a	67	16 19	a a manana ani na manana ani ana sa	260 215	45 55	ann sanaranna an	280	5
ICKING	122	20	17	125	315	55	42	328	9
OGAN	58	16	10	64	74	9	21	62	4

COURTS OF COMMON PLEAS - PROBATE DIVISION GUARDIANSHIPS (continued) 2000

	CASES	MINOR		CASES	CASES	INCOMPET	15/11/1	CASES	EMERGENCY, LIMIT
<u>COUNTY</u>	PENDING JANUARY I	CASES <u>FILED</u>	CASES <u>CLOSED</u>	PENDING DECEMBER 31	CASES PENDING JANUARY I	CASES FILED	CASES <u>CLOSED</u>	PENDING DECEMBER 31	EMERGENCT, LIMIT AND INTERIM <u>APPOINTMENTS</u>
LUCAS	378	174	167	385	1,329	235	214	1,350	0
MADISON	112	20	21	111	69	12	2	79	3
MAHONING	338	162	88	412	1,458	131	258	1,331	4
MARION	73	15	11	77	169	31	38	162	19
MEDINA	326	75	55	346	304	45	20	-329	9
MEIGS	139	6	3	142	92	7	7	92	8 25 1431 - 12 44 544 55 55 55 55 55 55 55
MERCER	50	11	4	57	57	7	6	58	0
ΜΊΑΜΙ	178	62	25	215	167	54	38	183	13
MONROE	38	9	12	35	24	9	4	29	2
MONTGOMER	Y 604	129	115	618	1,079	327	234	1,172	4
MORGAN	63	2	3	62	78	5	4	79	3
MORROW	34	2 	0	36	96	22	8	110	
AUSKINGUM	76	15	14		297	57	52	302	17
NOBLE	19	0	2	17	23	3	7	19	0
DTTAWA	69	8	14	63	134	22	9	147	3
PAULDING	39	8	8	39	41	4	3	42	2
PERRY	64	6	18	52	134	13	23	124	0
ICKAWAY	115	19 *******	17 	117 2015 - 119 - 119 - 119 - 119 - 119 - 119 - 119 - 119 - 119 - 119 - 119 - 119 - 119 - 119 - 119 - 119 - 119 - 11	97	21	17	101	0
PIKE	66	11	17	60	91	्रा	9	93	2
ORTAGE	161	24	28	157 	252	49	35	266	4
PREBLE	100	18	26	92	144	18	19	143	12
UTNAM	97	10	13	94	86	13	15	84	0
ICHLAND	138	17	43	112	365	56	33	-388	13
OSS	159	34	27	166	127	26	21	132	9
ANDUSKY	90	16	12	94	132	23	17	138	0
CIOTO	80	13 Antonio (13	12	81 	185	51 51-51-51-51-51-51-51-51-51-51-51-51-51-5	46	190	21
ENECA	109	11	20	100	261	44	34	271	18
HELBY	80	20	13 States and the states	87	97	22 	15	104	2
TARK	200	47	48	199	1,170	171	179	1,162	5
UMMIT	822	209	207	824	1,623	321	305	1,639	3
RUMBULL	-333	56	76	313	602	131	118	615	1
USCARAWAS	104	17	21	100	144 Second Antiber	33 (28):26:26:26:26:26:26:26:26:26:26:26:26:26:	12 «Service/Service	165	1
INION	44		9	42	73	7	10	70	0
AN WERT	45	12	6 1999-1997 - 1997	51	73 Contractor (1997)	20 20-20	9 Sana dan ten basa d	84	11 איז איז איז איז איז איז איז איז איז איז
INTON	21	4	0	25	44	6	8	42	0
ARREN	212	38	41	209	376	70	48	398	0
ASHINGTON	-41	7	10	38	123	23	16	130	2
/AYNE	152	16	22	146	292	43	31 	304	3
/ILLIAMS	65	4	8	61	68	18	5	81	0
/00D	112	10	14 6.0.000	108	188	22	26	184	3
/YANDOT	26	7	6	27	60	11	6	65	8

COURTS OF COMMON PLEAS - PROBATE DIVISION CONSERVATORSHIPS, TESTAMENTARY TRUSTS, AND CIVIL ACTIONS 2000

	<u></u>	CONSERV	ATORSHIP:	j	<i>11</i>	ESTAMENTA	RY TRUSTS			CIVIL A	CTIONS	
	CASES PENDING	o tere	CIPEC	CASES	CASES PENDING	0.4859	CHEPE	CASES	CASES	01000	Z1 49 C10	CASES PENDING
<u>COUNTY</u>	PENDING <u>JANUARY I</u>	CASES <u>FILED</u>	CASES <u>CLOSED</u>	PENDING <u>DECEMBER 31</u>	PENDING JANUARY I	CASES <u>FILED</u>	CASES <u>CLOSED</u>	PENDING <u>DECEMBER 31</u>	PENDING <u>January i</u>	CASES <u>FILED</u>	CASES <u>CLOSED</u>	DECEMBER 31
ADAMS	0	0	0	0	6	0	<u> Secol</u>	5	9	13	4	18
ALLEN	2	leneration and the second s I	0	3	121		13	115	31	21	27	25
ASHLAND	1	0	0	Ĩ	103	6	9	100	10	13	15	8
ASHTABULA	4	1	2	3	51	2	2	51	2	4	4	2
ATHENS	1	0	0	1	14	2	0	16	10	14	5	19
AUGLAIZE	0	0	0	0	69	3	7	65	7	2	9	0
BELMONT	1	4	0	5	78	3	10	71	1	8	5	4
BROWN	0	0	0	0	56	1	1	56	11	13	11	13
BUTLER	11 -	1	7	5	210	15	27	198	69	37	66	40
CARROLL	0	1	0	1	20	1	2	19	5	3	6	2
CHAMPAIGN	2	1	0	3	27	0	4	23	2	5	6	
CLARK	6	2	1	7	168	11	13	166	34	35	39	30
CLERMONT	0	0	0	0	58	4	6	56	15	22	19	18
CLINTON	0	4	2	2	79	3	5	77	15	9	10	14
COLUMBIAN/	A 0	0	0	0	118	5	10	113		0	0	1
COSHOCTON	1	l	0	2	43	4	9	38	4	12	12	4
CRAWFORD	3	0	.0	3	86	10	12	84	14	12	16	10
CUYAHOGA	52	22	15	59	1,602	86	116	1,572	394	473	427	440
DARKE	5	0	1	4	83	9	9	83	9	11	12	8
DEFIANCE	4	 מראה מאוייה או	0	5	27	3 Statuturur	2 	28	8	6	8	6
DELAWARE	0	1	1	0	97	4	10	91	3	5	4	4
ERIE	6] 1945-1945-1945	l Special sectors and	6 Nasada Selas - salitara a seri tan	113 איניאראינאינאינאינאינא	7 1935-1937-1937-1937	18	102	32 cance notification as en	21	9 10-10-10-10-10-10-10-10-10-10-10-10-10-1	44
FAIRFIELD	$\sim 1 \sim 1$	0	1	0	74	3	4	73	21	40	32	29
FAYETTE	1	0 2015 - 2015 - 2015	0 A (2010) (2010)	 	46	3 2019/2010/001	3 Professionales an	46	4 1444-04-04-04-04-04-04-04-04-04-04-04-04-	9 Administrativ	7 ಹಾಗ್ರಾಹಿಕ್ರ್ಯಾಹಿಕ್ರಿ	6
FRANKLIN	17	6	6	- 17	685	33	58	660	340	303	305	338
FULTON	0	0	0	0	49	9 Selection (1995)	4	54	7	9 Second	8	8
GALLIA	0	0	0	0	23	0	2	21	3	10	5	8
GEAUGA	0	0	0	0	63	7 2010-14-20	3	67	17	14	14	17
GREENE GUERNSEY	8	1	0	9	141	17	15	143	44	35	33	46
HAMILTON	3 5	0 2	2 2	Angene an	28 1,539	0 53	2 102	26	8	21	13	16
HANGOCK	4	2 0	4 0	5 4	1,559 59	2 2	102 4	1,490 57	121 12	158 17	165 17	114 12
HARDIN	0	0	0 0	- 0	an ana an	3	7 (1997)	a sector con sector a subject a	۲۲ م	9	، ب مورد الم	12
HARRISON	0 2	0	0 0	2	58 3	0 0	0	58 3	, 1	2 0	о О	1
HENRY	2	0	ì	- 	49	2	2	49	5	3	2	6
HIGHLAND	3	0	0	3	56	4	2 0	60	15	11	4	20
HOCKING	2	0	1	Ĩ	21	4	2	23	8	8	7	9
HOLMES	0	0	0	0	19	2 setter	,	20	0	4 4		3
HURON	1	0	0	i i	44	- Î	6	39	20	u	16	15
JACKSON	1 	0 0	0			0 0	3 second	11	26	19 19	2 2	43
JEFFERSON	i i	0	1	0	95	2	4	93	9	5	2	12
KNOX	0	0 0	0	0	48	13	8	53	ani eduardi de taliera 3	7	5	5
LAKE	6	3	2	7	165	12	28	149	69	.93	68	94
LAWRENCE	3	0	0	3	36	4	1	39	30	27	37	20
LICKING	2	0	1	1	210	17	12	215	14	22	23	13
LOGAN	0	0	0	0	70	15	5	80	6	7	8	5
LORAIN	8	0	4	4	196	16	9	203	36	39	41	34

COURTS OF COMMON PLEAS - PROBATE DIVISION CONSERVATORSHIPS, TESTAMENTARY TRUSTS, AND CIVIL ACTIONS (continued)

2000

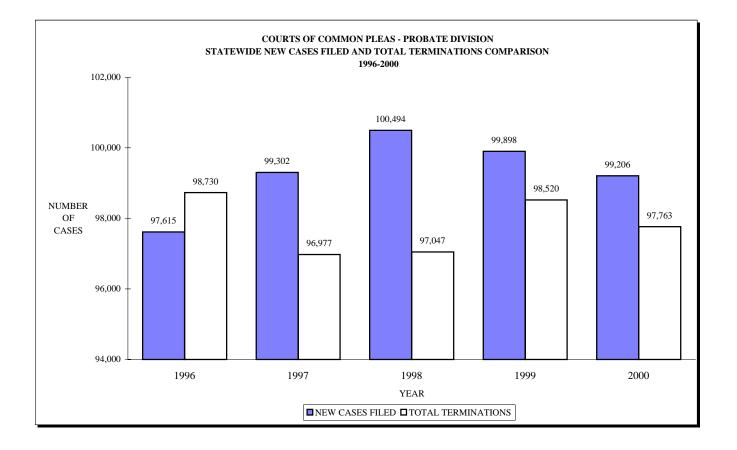
	CASES			CASES	7 CASES			CASES	CASES	0111211	CTIONS	CASES
<u>COUNTY</u>	PENDING <u>IANUARY I</u>	CASES <u>FILED</u>	CASES <u>CLOSED</u>	PENDING DECEMBER 31	PENDING JANUARY I	CASES <u>FILED</u>	CASES <u>CLOSED</u>	PENDING DECEMBER 31	PENDING JANUARY I	CASES <u>FILED</u>	CASES <u>CLOSED</u>	PENDING DECEMBER
LUCAS	18	4	4	18	315	19	28	306	78	93	66	105
MADISON	2	0	1	1	73	4	15	62	19	4	10	13
MAHONING	12	6	5	13	551	29	57	523	162	65	75	152
AARION	0	0	0	0	110	9	6	113	13	20	15	18
MEDINA	11	1	2	10	59	15	2	72	10	15	12	13
MEIGS	2	0	0	2	27	ł	0	28	1	0	1	0
AERCER	0	0	0	0	36	1	7	30	0	0	0	0
MIAMI	1	0	1	0	232	13	16	229	17	13	13	17
MONROE	0	0	0	0	4	2	ંા	5	3	2	4	1
MONTGOME	₹Y 9	3	6	6	554	38	44	548	92	129	118	103
IORGAN	0	0	0	0	27	0	1	26	15	2	4	13
MORROW	0	0	0	0	18	0	0	18	11	0	0	11
MUSKINGUM	- 4	0	1	3	162	8	16	154	26	16	31	11
NOBLE	0	0	0	0	9	0	1	8	5	3	6	2
DTTAWA	2	0	0	2	30	1	0	31	2	20	22	0
AULDING	1	0	0	1	43	1	4	40	6	0	6	0
ERRY	0	0	0	0	10	0	e e e les	9	12	7	10	9
ICKAWAY	2	0	0	2	51	5	3	53	48	14	15	47
IKE	- 1	0	0	1	19	0	1	18	1	6	4	3
ORTAGE	5	1	1	5	105	14	4	115	23	29	39	13
REBLE	2	0	0	2	55	4	2	57	9	F I	12	8
UTNAM	1	0	0	1	50	2	5	47	4	3	4	3
ICHLAND	0	0	0	0	213	- 13	16	210	26	30	16	40
loss	1 A mark & 650 okom 46 a 140	0]	0	76	2	3	75	10	17	16	11
ANDUSKY	2	J		2	56	8	6	58	14	14	14	14
CIOTO	0	0	0	0	58	9	2	65	16	0	0	16
ENECA	5	0	4	1	78	8	10	76	32	58	60	30
HELBY	0	0	0	0	81	1	6	76	6	6	7	5
TARK	6	3	2	1	329	19	19	329	108	125	145	88
UMMIT	34 Mathematic Control - C	6 	8	32	447	35	44	438	82	197	165	114
RUMBULL	18	526 S I 55	7	12	306	21	31	296	59	63	82	40
USCARAWAS	S 0	0	0	0	46	5	2	49	20	14	24	10
NION	1	0	0	1	48	0	3	45	6	3	5	4
AN WERT	0	0	0	0	56	4	4	56	5	8	6	7
INTON	1	0	0	1	0	0	0	0	1	3	-0	4
ARREN	0	1 Matakana	 	0	118	9 	11	116	16	21	16	21
ASHINGTON	en e	0	0	l i	66	11	9	68	4	14	7	11
AYNE	4	2	0	6	141	8 	16	133	6	21	22	5
TLLIAMS	1	0	1	0	73	7	7	73	1	7	7	1
'OOD	4	1 	0	5	72	l A subscriptions	5	68	13	19	19	13
YANDOT	1	0	0	<u> </u>	23	3	1	25	2	12	2	12
FATEWIDE	321	83	97	307	11,847	738	976	11,609	2,492	2,704	2,614	2,582

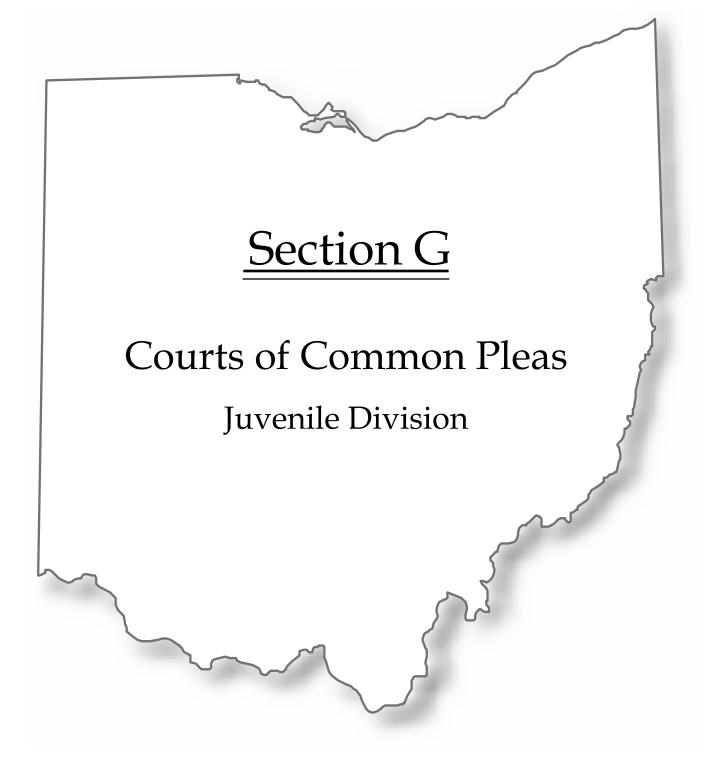
COURTS OF COMMON PLEAS - PROBATE DIVISION MISCELLANEOUS ACTIVITIES 2000

COLINEY	CASES	PTIONS CASES	- AND R CASES	TAL ILLNESS ETARDATION - CASES	- SET. CASES	IINORS' TLEMENTS - CASES		I RECORD RECTION CASES		NAME HANGES CASES	MARRIAGE APPLICATION
<u>COUNTY</u>	<u>FILED</u>	<u>TERMINATED</u>	<u>FILED</u>	<u>TERMINATED</u>	<u>FILED</u>	<u>TERMINATED</u>	<u>FILED</u>	<u>TERMINATED</u>	<u>FILED</u>	<u>TERMINATED</u>	<u>GRANTED</u>
ADAMS	0	2	3	3	10	8	9	8	9	6	241
ALLEN	53	47	81	83	26	28	8	8	37	36	809
ASHLAND	27	30	3	3	10	7	6	6	15	16	420
ASHTABULA	49	52	24	18	32	21	6	6	50	43	891
ATHENS	13	8	165	162	6	4	16	12	22	23	421
AUGLAIZE	18	12	7	8	11	14	5	5	7	10	323
BELMONT	48	52	39	33	15	14	5	4	21	19	475
BROWN	25	23	5	5	7	4	8	8	12	12	303
BUTLER	143	152	87	119	44	44	13	12	92	81	2,207
CARROLL	13	6	1	0	6	3	3	3	12	9	178
CHAMPAIGN	32	32	10	10	5	5	9	9	14	13	302
CLARK	103	108	43	31	23	20	18	18	48	47	909
CLERMONT	88	87	37	44	16	14	20	20	52	48	1,370
CLINTON	20	23	7	14	9	5	-	6 6	13	70 8	an na sun a san an a
COLUMBIANA	41	43	5	6	18	23	, 0	0	28		324
COSHOCTON	11	16	12	0	10 8	25 8	بر ۱	• 1	and the second second	35	809
CRAWFORD	30	26	4	6	7	18	ו ה	en sex a la servició de la consecuencia de la consecuencia de la consecuencia de la consecuencia de la consecu	15	14	283
CUYAHOGA	690	68 1	1,085	1,145	145		0	0	11	5	359
DARKE	29	34	1,085	2	aniasin annaras	148	118	119	882	887	9,944
DEFIANCE	24	23	san	na sa na na sa	7	7	3	3	5	5	431
DELAWARE	24 64	a a a a a a a a a a a a a a a a a a a	16	16	3	3	 	1	12	12	368
ERIE		57	3	4	8	5	3	3	37	35	675
AIRFIELD	35	29	20	28	7 504005555555	9 Januari 19 anno 19 anno 19 anno 19 anno 19	8 - 11-11-11-11-11-11-11-11-11-11-11-11-11	7 A an that the star strain are a	28	35	611
ana canango na sa na sa	62	64	17	17	10	8	5	5	29	28	911
AYETTE	26	18	12	12	5 1040-005-000-00	4	4	0	4	2	249
RANKLIN	722	713	510	495	170	- 58	64	64	592	556	9,342
ULTON	31	35	53	53	7	9	1	1	14	17	349
IALLIA	10	13	55	63	11	11	18	18	- 10	10	226
EAUGA	22	16	11	10	17	15	11	11	37	41	562
REENE	34	33	24	20	13	2	13	- 13 -	56	53	1,043
UERNSEY	16	12	123	126	5	3	9	10	14	14	346
AMILTON	328	334	514	531	123	136	114	108	381	353	5,740
IANCOCK	55	43	17	17	11	16	20	21	25	24	619
IARDIN	16	19	0	0	5	4	3	4	7	\tilde{i}_{1}	210
ARRISON	11	10	2	2	na destruction I		. 200-00 (200-00) 2		**************************************		124
ENRY	11	12	4	4	5	6	2	2	-11	9	124
IGHLAND	25	24	7	7 - 7	10	9	10	10	13	15	283
OCKING	7	12	9	10	5	5	1	2	8	6	283
OLMES	21	19	2	3	1 1	1	7	2 7	o 2	en se de la deservación de la deservac	and a set of the set o
URON	30	27	õ	0	12	eenselaanse van die eeste van die seelen	e deservationes a construction de	et al formitet de la contrata de esca	extense tan est const	4	314
CKSON	10	11	4	1	12 3	5 2	5	1	18	16	512
FFERSON	25	24		29	alatical sectors of the	en el en la compañía de la compañía	0	0	2]	261
NOX	25 30	24 32	23 3	a na ser na stranta a ser a ser a s	11	13	13	13	14	12	551
NCA NKE		52 69	o osa Diri sa o si sa	5	11	8	7 Astro-Questa	7	22	14	420
WRENCE	74 33	a para taun taun dalam dalam dalam dari dari dari	26	26	25	35	0	0	91	66	1,607
CKING	ana	17 70	14	14	14	33	10	10	20	42	275
and a state of the s	70 24	78	28	28	26	26	15	15	63	64	1,100
DGAN	26	16	0	0	14	14	11	9	10	11	400
)RAIN	141	129	21	- 19	28	25	17	17	130	126	2,062

COURTS OF COMMON PLEAS - PROBATE DIVISION MISCELLANEOUS ACTIVITIES (continued) 2000

	AD0	OPTIONS		TAL ILLNESS ETARDATION -		INORS' LEMENTS -		I RECORD RECTION		IAME IANGES	MARRIAGE
COUNTY	CASES	CASES	CASES	CASES	CASES	CASES	CASES	CASES	CASES		APPLICATIONS
<u>COUNTY</u>	<u>FILED</u>	<u>TERMINATED</u>	<u>FILED</u>	<u>TERMINATED</u>	<u>FILED</u>	<u>TERMINATED</u>	<u>FILED</u>	<u>TERMINATED</u>	<u>FILED</u>	<u>TERMINATED</u>	
LUCAS	319	322	236	236	127	115	10	9	71	72	8,510
MADISON	16	19	1	1	4	8	3	3	11	9	255
MAHONING	86	94	169	172	103	88	12	11	71	71	3,032
MARION	37	36	3	2	15	16	8	8	16	18	592
MEDINA	72	78	3	3	32	27	5	5	37	37	1,036
MEIGS	10	18	7	5	4	5	2	2	18	15	183
MERCER	19	22	0	0	9	11	8	8	8	8	280
MIAMI	56	68	20	14	7	3	8	9	31	31	748
MONROE	6	9	12	11	1	4	2	2	4	4	146
MONTGOMERY		262	308	285	46	40	19	19	190	197	4,081
MORGAN	6	3	0	0	0	1	7	7	3	2	79
MORROW	17	19	1	0	4	0	1	1	11	3	288
MUSKINGUM	54	49	28	28	18	14	15	15	25	27	713
NOBLE	5	6	2	2	1	0	4	4	3	3	83
OTTAWA	7	4	0	0	2	1	1	1	17	16	324
PAULDING	25	20	2	2	2	1	0	0	2	1	146
PERRY	29	23	0	0	9	9	5	6	10	6	264
PICKAWAY	18	16	0	0	20	18	8	8	10	9	387
PIKE	8	7	0	0	0	5	7	7	7	7	243
PORTAGE	74	91	6	6	22	20	9	7	80	71	1,012
PREBLE	12	19	4	2	5	13	3	4	6	7	284
PUTNAM	13	10	7	6	16	16	9	9	10	6	252
RICHLAND	90	90	46	46	15	20	17	18	26	27	1,088
ROSS	48	32	48	48	8	9	1	1	34	30	686
SANDUSKY	44	35	2	2	6	8	4	4	20	20	481
SCIOTO	52	53	72	71	35	29	37	35	21	19	657
SENECA	27	37	2	4	22	25	5	4	15	15	388
SHELBY	32	32	1	1	8	7	3	3	12	15	419
STARK	236	244	469	506	92	92	34	34	153	147	2,902
SUMMIT	256	221	303	285	91	70	57	57	318	327	4,140
TRUMBULL	82	76	105	105	75	106	9	9	77	64	1,492
TUSCARAWAS	52	54	4	4	14	14	7	7	14	14	690
UNION	38	16	3	4	5	11	3	4	12	16	288
VAN WERT	19	15	8	8	10	3	0	0	7	6	266
VINTON	9	10	0	0	0	0	8	8	10	13	109
WARREN	77	82	28	33	28	23	8	8	43	46	1,081
WASHINGTON	32	30	28	29	19	14	4	4	19	20	518
WAYNE	48	51	12	13	9	10	11	11	42	37	842
WILLIAMS	31	32	23	19	8	7	5	4	5	5	373
WOOD	46	56	5	3	21	19	3	3	37	43	810
WYANDOT	13	9	3	3	21	3	4	4	4		204
STATEWIDE	5,800	5,693	5,111	5,191	1,881	1,746	995	972	4,507	4,382	90,939





COURTS OF COMMON PLEAS - JUVENILE DIVISION COMPOSITE REPORT FORM FOR THE ENTIRE STATE

2000

	DELIN- <u>QUENCY</u>	<u>TRAFFIC</u>	DEPENDENCY, NEGLECT, <u>OR ABUSE</u>	UN- <u>RULY</u>	ADULT <u>CASES</u>	PERMANENT CUSTODY <u>MOTION</u>	CHANGE CUSTODY/ <u>VISITATION</u>	ENFORCE/ MODIFY <u>SUPPORT</u>	PAR- <u>ENTAGE</u>	U.I. <u>F.S.A</u>	ALL OTHER <u>CASES</u>	<u>TOTAL</u>
CASES PENDING BEGINNING OF YEAR	20,686	12,874	6,457	4,365	1,501	742	5,986	11,181	8,650	480	713	73,635
NEW CASES FILED	92,993	86,259	16,601	21,066	5,297	620	9,007	14,234	13,212	876	1,490	261,655
TRANSFERRED IN OR REACTIVATED CASES	20,766	9,058	10,962	4,699	857	981	7,480	26,836	8,941	113	1,817	92,510
TOTAL CASES	134,445	108,191	34,020	30,130	7,655	2,343	22,473	52,251	30,803	1,469	4,020	427,800
CASES TERMINATED BY:												
TRIAL BY JUDGE	4,891	669	1,790	446	765	436	1,079	1,401	636	10	368	12,491
TRIAL BY MAGISTRATE	11,517	2,558	5,508	1,437	130	274	3,526	5,950	3,396	123	346	34,765
DISMISSAL BY PARTY, JUDGE, OR PROSECUTOR	14,561	6,370	3,671	4,830	1,966	119	2,536	7,789	4,182	208	504	46,736
ADMISSION TO JUDGE	18,119	17,619	2,493	3,857	1,213	217	2,208	2,923	1,680	84	540	50,953
ADMISSION TO MAGISTRATE	45,523	51,155	5,756	10,854	580	205	4,536	13,945	4,634	348	510	138,046
CERTIFICATION OR WAIVER GRANTED	374	x	x	x	x	x	x	x	x	x	x	374
UNAVAILABILITY OF PARTY FOR TRIAL	7,580	1,554	65	2,749	893	7	81	2,823	2,119	46	142	18,059
TRANSFERRED OUT	8,186	10,547	2,516	1,056	69	5	480	768	1,853	139	36	25,655
REFERRED TO PRIVATE JUDGE	x	х	х	х	х	х	I	0	0	0	0	1
INTERLOCUTORY APPEAL OR ORDER	4	0	3	0	0	3	3	1	2	0	0	16
ALL OTHER TERMINATIONS	3,893	7,439	1,580	1,336	396	500	2,080	6,573	5,794	232	763	30,586
TOTAL TERMINATIONS	114,648	97,911	23,382	26,565	6,012	1,766	16,530	42,173	24,296	1,190	3,209	357,682
CASES PENDING END OF YEAR	19,797	10,280	10,638	3,565	1,643	577	5,943	10,078	6,507	279	811	70,118
	19,797 6	10,280 3	10,638 3	3,565 3	1,643 6	577 9	5,943 9	10,078 12	6,507 12	279 3	811 6	70,118 X
YEAR TIME GUIDELINE												

NUMBER OF INFORMAL CASES (ALL CASE TYPES)

<u>COMMON PLEAS-JUVENILE DIVISION</u> IG

COURTS OF COMMON PLEAS - JUVENILE DIVISION OVERALL CASELOADS

RALL CASEL 2000

non	LATION		ILINGS, TRAI D REACTIVAT		TERMINATIONS			
roro	PER	AN	PER	PER 1,000		PER	PER 1,000	
TOTAL	JUDGE	<u>TOTAL</u>	JUDGE	POPULATION	<u>TOTAL</u>	JUDGE	<u>POPULATION</u>	
unties also have	General, Domestic Rel	ations and Prob	ate Division i	reisdiction.				
27,330	24,328	821	821	30	898	898	33	
15,856	15,856	515	515	32	495	495	31	
29,210	29,210	816	816	28	984	984	34	
14,897	14,897	570	570	38	549	549	37	
31,628	31.628	783	783	25	684	684	22	
14,058	14,058	269	269	19	257	257	18	
22,908	22,908	946	946	41	934	934	41	
ere estre all cale of the second s	an a	and the standard state (state) date	and the second second	Harris and States and S				
	Domestic Relations Di 46,611	vision jurisoletic	m. 1,120	24	1.099	1,099	24	
46,611	40,011 144,742	6,510	6,510	45 45	6,561	6,561	45	
144,742	ميري ويعترجي ومعتمل والمروان والمراجع	aan ahaa daga daga daga daga daga daga daga	5,194	+.) 65	5,033	5,033	63	
79,551	79,551	5,194	New Jacobsen and a second	21	en de la competencia br>La competencia de la c	4,603	22	
1,068,978	213,796	22,400	4,480	antenne skelet Addrie and	23,017	Na kalenda a kalenda (h.	31	
284,664	94,888	8,895	2,965	31	8,907	2,969	el nativi segure para e se asserta	
66,217	66,217	4,193 5 124	4,193	63	4,074	4,074	62 40	
128,852	128,852	5,124	5,124	40	5,184	5,184	al hand a shirt hand the second second	
378,098	126,033	9,150	3,050	24	9,305	3,102	25	
225,116	112,558	8,030	4,015	36	8,035	4,018	36	
enersie en andere en antere esta	nile Division jurisdiction	are to horizon here e al	n en son son son son son son son son son so		Na ana amin'ny			
332,807	332,807	8,491	8,491	26	10,446	10,446	31	
1,393,978	232,330	45,624	7,604	33	44,310	7,385	32	
147,886	147,886	4,884	4,884	33	4,928	4,928	33	
845,303	422,652	38,981	19,491	46	39,891	19,946	47	
227,511	227,511	5,337	5,337	23	5,365	5,365	24	
455,054	227,527	17,505	8,753	38	17,840	8,920	39	
257,555	257,555	6,695	6,695	26	6,706	6,706	26	
559,062	279,531	16,336	8,168	29	17,258	8,629	31	
542,899	542,899	12,258	12,258	23	12,560	12,560	23	
unties also have l	Probate Division jurisd	iction.					an a	
108,473	108,473	4,467	4,467	41	4,493	4,493	41	
52,523	52,523	1,468	1,468	28	1,502	1,502	29	
102,728	102,728	3,697	3,697	36	3,353	3,353	33	
62,223	62,223	1,822	1,822	29	1,692	1,692	27	
70,226	70,226	1,858	1,858	26	1,954	1,954	28	
42,285	42,285	1,261	1,261	30	1,242	1,242	29	
28,836	28,836	702	702	24	725	725	25	
38,890	38,890	1,550	1,550	40	1,506	1,506	39	
177,977	177,977	5,969	5,969	34	5,924	5,924	33	
40,543	40,543	1,628	1,628	40	1,505	1,505	37	
112,075	112,075	2,587	2,587	23	2,596	2,596	23	
36,655	36,655	893	893	24	799	799	22	
46,966	46,966	1,383	1,383	29	1,468	1,468	31	
53,309	53,309	1,308	1,308	25	1,322	1,322	25	
the state of the s		and services and services	a na mana kata kata kata kata kata kata kata k	er en	an an that a state of the	2000/00/00/00/00/00/00/00/00/00/00/00/00	39	
	and the second product of the second s	a terrar a service a service a service	and the second second	a sector a sector s		and the second second	21	
and the state of the second second second	second and the test of the second structure of	versenerer versener.	and the second second			where the second state of the	19	
and the first state of the	or a second and the second second				the state of the second second			
en destante este statue de la	the theory as the second second	112203-03-03-03-04-04-04	defensione exercise de la tra-	and out conversion means	ante di travelo	NUMBER OF A DISTRICT	29	
	39,509 39,500 109,989 122,759 28,433 42,084	39,500 39,500 109,989 109,989 122,759 122,759 28,433 28,433	39,50039,5001,500109,989109,9892,490122,759122,7592,46528,43328,4331,390	39,50039,5001,5001,500109,989109,9892,4902,490122,759122,7592,4652,46528,43328,4331,3901,390	39,50039,5001,5001,50038109,989109,9892,4902,49023122,759122,7592,4652,4652028,43328,4331,3901,39049	39,50039,5001,5001,500381,533109,989109,9892,4902,490232,341122,759122,7592,4652,465202,38628,43328,4331,3901,390491,471	39,50039,5001,5001,500381,5331,533109,989109,9892,4902,490232,3412,341122,759122,7592,4652,465202,3862,38628,43328,4331,3901,390491,4711,471	

COURTS OF COMMON PLEAS - JUVENILE DIVISION OVERALL CASELOADS (continued)

		POPULATION			ILINGS, TRA) REACTIVAT		TERMINATIONS		
	NUMBER		PER		PER	PER 1,000		PER	PER 1,000
<u>COUNTY</u>	OF JUDGES	<u>TOTAL</u>	<u>JUDGE</u>	<u>TOTAL</u>	<u>JUDGE</u>	<u>POPULATION</u>	<u>TOTAL</u>	<u>JUDGE</u>	<u>POPULATIO</u>
GALLIA	1	31,069	31,069	1,262	1,262	41	1,212	1,212	3: הילהוניה האינה האינה אולה (1995)
GEAUGA	1	90,895	90,895	1,205	1,205	13	1,219	1,219	1,
GUERNSEY	1	40,792	40,792	1,894	1,894	46	1,826	1,826	4 .
HANCOCK	1	71,295	71,295	2,958	2,958	41	3,025	3,025	4
HARDIN	1	31,945	31,945	932	932	29	958	958	3
HIGHLAND	1	40,875	40,875	1,308	1,308	32	1,267	1,267	3
HOCKING	1	28,241	28,241	1,476	1,476	52	1,478	1,478	5 24-11-12-12-12-12-12-12-12-12-12-12-12-12-
HOLMES	1	38,943	38,943	608	608	16	590	590	1
HURON	l Nama ang ang ang ang ang ang ang ang ang an	59,487	59,487	1,831	1,831	31	1,835	1,835	3
IACKSON	1	32,641	32,641	1,395	1,395	43	1,424	1,424	4
IEFFERSON	1	73,894	73,894	2,064	2,064	28	1,951	1,951	2
KNOX	e e e	54,500	54,500	1,757	1,757	32	1,676	1,676	3
LAWRENCE	t and the second se	62,319	62,319	1,291	1,291	21	1,229	1,229	2 2000-000-000-000-000-000-000-000-000-0
LICKING	1	145,491	145,491	3,600	3,600	25	3,606	3,606	2
LOGAN	1	46,005	46,005	2,155	2,155	47	2,212	2,212	4:
MADISON	l I	40,213	40,213	831	831	21	807	807	20
MEDINA	1	151,095	151,095	3,221	3,221	21	3,289	3,289	2:
MEIGS	1	23,072	23,072	627	627	27	629	629	2
MERCER	1	40,924	40,924	1,708	1,708	42	1,733	1,733	4)
MIAMI		98,868	98,868	5,335	5,335	54	5,101	5,101	5.
MONROE	1	15,180	15,180	259	259		263	263	ן היארי היאראלי היא ההיירויירי
MUSKINGUM	l l	84,585	84,585	2,906	2,906	34	3,046	3,046	31
OTTAWA	1	40,985	40,985	1,442	1,442	35	1,466	1,466	30
PAULDING	1	20,293	20,293	610	610	-30	594	594	2
PERRY	1	34,078	34,078	911	911	27	866	866	2: 29:20:20:20:20:20:20:20:20:20:20:20:20:20:
PICKAWAY	-3 -3 -3 -1 -3 -3 -3	52,727	52,727	1,714	1,714	33	1,751	1,751	3.
PIKE]	27,695	27,695	538	538	19	538	538	11 Deservation experiment
PORTAGE	1	152,061	152,061	3,404	3,404	22	3,468	3,468	2
PREBLE	1	42,337	42,337	1,970	1,970	47	2,073	2,073	4
PUTNAM	1	34,726	34,726	931	931	27	882	882	2
ROSS	1	73,345	73,345	2,644	2,644	36	2,852	2,852	3 9 Sectors and a constant
SANDUSKY	1	61,792	61,792	2,155	2,155	35	2,194	2,194	30
SCIOTO	1	79,195	79,195	1,659	1,659	21	1,782	1,782	2; 2:00000000000000000000000000000000000
SENECA	-2 -2 -2 -1	58,683	58,683	2,399	2,399	41	2,366	2,366	4(
SHELBY	1	47,910	47,910	2,081	2,081	43	2,060	2,060	4:
IUSCARAWA	. S 1	90,914	90,914	2,191	2,191	24	2,107	2,107	2.
JNION	1	40,909	40,909	1,182	1,182	29	1,180	1,180	29
AN WERT	1	29,659	29,659	1,107	1,107	37	1,130	1,130	38
/INTON]	12,806	12,806	615	615	48	618	618	41
WARREN	1	158,383	158,383	4,716	4,716	30	4,837	4,837	3
VASHINGTO	N I	63,251	63,251	1,262	1,262	20	1,335	1,335	2. Stanbellandie Higt
WAYNE		111,564	111,564	3,237	3,237	29	3,198	3,198	-29
VILLIAMS	1	39,188	39,188	1,501	1,501	38	1,567	1,567	4(
NOOD	ale are de la provier de	121,065	121,065	4,154	4,154	34	4,072	4,072	34
STATEWIDE	105	11,353,140	108,125	354,165	3,373	31	357,712	3,407	32

88

All population figures based on estimated 2000 U.S.Census

* The judge of Auglaize County also has Probate Division jurisdiction.

COURTS OF COMMON PLEAS - JUVENILE DIVISION DELINQUENCY OVERALL CASELOADS

	CASES PENDING	NEW	REACTIVATIONS AND	TOTAL	TOTAL TERMIN-	CLEARANCE	CASES PENDING	CASES PENDING BEYOND TIME
<u>COUNTY</u>	JANUARY I	<u>FILING\$</u>	<u>TRANSFERS</u>	<u>CASES</u>	<u>ATIONS</u>	<u>RATE</u>	DECEMBER 31	<u>GUIDELINES</u>
ADAMS	28	92	5	125	110	113.4%	15	0
ALLEN	142	704	326	1,172	1,024	99.4%	148	3
ASHLAND	118	331	17	466	378	108.6%	88	0
ASHTABULA	1,206	937	12	2,155	958	100.9%	1,197	0
ATHENS	75	357	8	440	322	88.2%	118	7
AUGLAIZE	29	241	44	314	276	96.8%	38	0
BELMONT	299	676	8	983	763	111.5%	220	0
BROWN	79	266	10	355	277	100.4%	78	8
BUTLER	801	3,005	0	3,806	3,428	114.1%	378	0
CARROLL	38	180	8	226	200	106.4%	26	0
CHAMPAIGN	40	597	121	758	706	98.3%	52	0
CLARK	528	1,594	481	2,603	2,253	108.6%	350	18
CLERMONT	220	1,240	368	1,828	1,521	94.6%	307	0
CLINTON	93	474	0	567	440	92.8%	127	0
COLUMBIANA	56	167	372	595	529	98,1%	66	1
COSHOCTON	40	205	14	259	188	85.8%	71	6
CRAWFORD	75	378	16	469	418	106,1%	51	1
CUYAHOGA	3,110	3,814	3	6,927	4,795	125.6%	2,132	0
DARKE	59	509	0	568	519	102.0%	49	0
DEFIANCE	46	474	52	572	545	103.6%	27	1
DELAWARE	718	513	2	1,233	429	83.3%	804	0
ERIE	293	1,624	210	2,127	1,904	103.8%	223	4
FAIRFIELD	98	578	67	743	619	96.0%	124	0
FAYETTE	103	532	12	647	574	105.5%	73	1
FRANKLIN	1,354	5,293	1,929	8,576	7,749	107.3%	827	- 86
FULTON	41	355	27	423	395	103.4%	28	0
GALLIA	47	315	13	375	298	90.9%	77	13
GEAUGA	46	361	0 *	407	383	106.1%	24	0
GREENE	220	1,497	0	1,717	1,495	99.9%	222	20
GUERNSEY	60	328	172	560	486	97.2%	74	2
HAMILTON	1,285	10,011	2,341	13,637	12,237	99.1%	1,400	41
HANCOCK	211	786	165	1,162	1,025	107.8%	137	10
HARDIN	52	255	35	342	311	107.2%	31	0
HARRISON	12	103	13	128	121	104.3%	7	0
HENRY	181	219	85	485	343	112.8%	142	0
HIGHLAND	37	280	50	367	311	94.2%	56	0
HOCKING	94	580	59	733	581	90.9%	152	Ŏ
HOLMES	5	85	15	105	86	86.0%	19	0
HURON	97	444	72	613	527	102.1%	86	0
JACKSON	109	502	34	645	514	95.9%	131	35
JEFFERSON	97	264	18	379	345	122.3%	34	5
KNOX	146	361	111 Distanti <u>sec</u> ial de la constanti	618	483	102.3%	135	0
LAKE	359	1,724	210	2,293	1,959	101.3%	334	5
LAWRENCE	68	326	5 2019/07/07/07/07/07/07/07/07/07/07/07/07/07/	399	331	100.0%	68	10
LICKING	106	828	378	1,312	1,218	101.0%	94	0
LOGAN	153	395	79	627	561	118.4%	66	11
LORAIN	562	2,389	208	3,159	2,593	99.8%	566	5

COURTS OF COMMON PLEAS - JUVENILE DIVISION DELINQUENCY OVERALL CASELOADS (continued) 2000

COUNTY	CASES PENDING JANUARY J	NEW FILINGS	REACTIVATIONS AND TRANSFERS	TOTAL CASES	TOTAL TERMIN- ATIONS	CLEARANCEE RATE	CASES PENDING DECEMBER 31	CASES PENDIN BEYOND TIME GUIDELINES
LUCAS	<u>1,007</u>	<u>7.11.108</u> 3,466	<u>580</u>	5,053	4,166	103.0%	887	0
MADISON	1,007	146	31	5,055 184	174	98.3%	10	0
MAHONING	387	1,355	265	2,007	1,522	94.0%	485	214
MARION	121	1,933 1,924	40	2,007	1,964	100.0%	121	9
MEDINA	205	- 921	58	1,184	991	101.2%	193	2
MEIGS	409 4	318	0	322	322	101.3%	0	0
MERCER	56	240	168	464	433	106.1%	31	i server i
MIAMI	316	1,503	38	1,857	1,443	93.6%	414	0
MONROE	510	.,505	3	90	88	103.5%	2	0
MONTGOMERY		4,113	262	5,447	4,569	104.4%	878	88
MORGAN	20	68	6	94	-,,505	118.9%	6	0
MORROW	يني يون 0	160	74	234	151	64.5%	83	0
MUSKINGUM	179	912	78	1,169	942	95.2%	227	16
NOBLE	27	36	7 6 9	72	57	126.7%	15	4
OTTAWA	57	509	136	702	671	104.0%	31	1
PAULDING	24	190	22	236	208	98.1%	28	0
PERRY	24 84	150	103	337	275	108.7%	62	2
PICKAWAY	04 70	150 345	67	482	427	100.7%	55	5
PIKE	26	88	9	123	-93	95.9%	30	0
PORTAGE	118	854	96	1,068	983	103.5%	85	0
PREBLE	202	836	29	1,008	955	110.4%	112	ı 1
PUTNAM	30	331	48	409	353 374	98.7%	35	0
an este an received and received and	30 229	1,870	40 727	2,826	2,624	101.0%	202	0
RICHLAND ROSS	229 172	1,870 729	141	2,820 907	2,024 752	101:0%	155	25
al succession and a state of the second state of t	er Anton er antorena anton er	729 749	U A	889	732	102.5%	105	4
SANDUSKY	1 39 329	416	72	817	557	114.1%	260	85
SCIOTO	ana ay salawata si ta	e a deserver a construction de la construcción de	65	1,234	1,043	100.5%	191	29
SENECA	196 88	973 672	63 99	1,254 859	773	100.3%	191 86	2
SHELBY		an a shinishan a shalara	en en el el sector de la construction en el construit.	na an a	2,194	100.3%	anan a baran da da karan er stêre	0
STARK	377	2,041	103	2,521		98.5%	327 580	0
SUMMIT	525	3,684	88	4,297	3,717	98.3% 99.6%	223	en survey a combination of some
TRUMBULL	215	1,603	313	2,131	1,908	99.0% 87.2%	121	2 0
TUSCARAWAS	27	708	27	762	641	87.2%	ounder-Antonia Antonio (192	and the state of the
UNION	45	240	48	333	251	see the second	82	0
VAN WERT	22	275	13	310	295	102.4%	15	0 0
VINTON	30	109	24	163	153	115.0%	10	and the second second state of a second
WARREN	131	1,031	459	1,621 401	1,491	100.1%	130	7
WASHINGTON	78	411	2	491	444	107.5%	47	0
WAYNE	159	743	25	927	770	100.3%	157	5
WILLIAMS	102	621	54	777	717	106.2%	60	2
WOOD	139	1,547	55	1,741	1,600	99.9%	[4]	0
WYANDOT	29	181	52	262	231	99.1%	31	0
STATEWIDE	20,685	84,339	12,530	117,554	99,369	102.6%	18,185	797

COURTS OF COMMON PLEAS - JUVENILE DIVISION DELINQUENCY TERMINATIONS 2000

<u>COUNIY</u>	***TRIA JUD <u>GE I</u>	L BY*** M <u>AGISTRATE</u>	DISMISSAL BY PARTY, JUDGE, OR PROSE- <u>CUTOR</u>	**ADMISS. JUDGE N	ION TO** MAGISTRATE	CERTIFICATION OR WAIVER <u>GRANTED</u>	UNAVAIL- ABILITY <u>OF PARTY</u>	TRANS- FERRED <u>OUT</u>	INTERLOCU- TORY APPEAL <u>OR ORDER</u>	OTHER TERMIN- <u>ATIONS</u>	TOTAL TERMIN- <u>ATIONS</u>
ADAMS	-41	3	41	2	14	0	0	12	0	0	110
ALLEN	121	12	125	97	454	2	47	55	0	111	1,024
ASHLAND	12	0	27	282	0	1	4	44	0	8	378
ASHTABULA	46	13	127	0	756	0	1	5	0	10	958
ATHENS	2	0	34	16	179	1	6	52	0	32	322
AUGLAIZE	4	0	21	194	0	0	2	55	0	0	276
BELMONT	10	1	206	503	0	0	0	43	0	0	763
BROWN	213	3	27	1	0	0	10	23	0	0	277
BUTLER	110	433	242	13	2,511	-5	0	90	0	24	3,428
CARROLL	8	0	26	125	0	0	0	30	0	11	200
CHAMPAIGN	0	0	154	414	18	0	3	103	0	14	706
CLARK	1	8	395	336	946	13	340	209	1	4	2,253
CLERMONT	17	- 34	128	507	700	0	3	58	0	74	1,521
CLINTON	50	18	41	138	126	7	0	59	0	1	440
COLUMBIANA	1	13	25	6	405	0	2	13	0	64	529
COSHOCTON	28	0	14	133	0	0	0	10	0	3	188
CRAWFORD	0	0	40	192	135	0	0	46	0	5	418
CUYAHOGA	425	341	53	777	2,327	34	692	143	0	3	4,795
DARKE	6	0	39	451	1	0	0	22	0	0	519
DEFIANCE	0	0	31	414	2	3	0	55	0	40	545
DELAWARE	5	36	150	26	182	0	4	23	0	3	429
ERIE	0	15	104	13	931	0	115	190	0	536	1,904
FAIRFIELD	0	0	82	64	383	0	9	52	0	29	619
FAYETTE	161	0	43	240	0	3	0	75	0	52	574
FRANKLIN	4	56	2,256	33	3,382	40	1,060	388	0	530	7,749
FULTON	10	0	62	237	0	0	12	55	0	19	395
GALLIA	6	0	85	185	0	0	0	10	0	12	298
GEAUGA	6	0	26	315	28	0	0	8	0	0	383
GREENE	56	119	93	117	398	8	0	283	0	421	1,495
GUERNSEY	9] 	47	153	126	0	2	35	0	113	486
HAMILTON	431	4,238	511	160	4,512	70	2,237	55	2	21	12,237
HANCOCK	16	0	121	679	119	0	3 Staan State State State State	87	0	0	1,025
HARDIN	4	0	36	239	0	0	0	29	0	3	311
HARRISON	39	0	11	57	0 איז האגנואנאני לי האור	0	0	[4	0	0 (1) (1) (1) (1) (1) (1) (1) (1) (1) (1)	121
HENRY	0	1	41	75	177	1	0	31	0	17	343
HIGHLAND	96	0	45	133	0	0	3 Selectro (225000)	25	0	9	311
HOCKING	23	4	90	266	131	0	9	37	0	21	581
HOLMES	4	0	12	55	0	0	0	8	0	7	86
HURON	5	4	149	-99	219	1	5	38	0	7	527
JACKSON	0	0	169	297	 24.555555555555555555555555555555555555	0	0 49 - 92 - 93 - 94 - 94 - 94 - 94 - 94 - 94 - 94	44	0	3 South Back	514
JEFFERSON	65	0	n	175	1	4	300	3	0	17	345
KNOX	0	1 San Second Second Second	94	148	170	0	0 2000-00-00-00-00-00-00-00-00-00-00-00-00	24	0	46	483
LAKE	19	18	201	141	1,342	1	186	25	0	26	1,959
LAWRENCE	7	0	96	199	17	0	0	8	0	4	331
LICKING	0	33	99	25	877	0	0	66	0	118	1,218
LOGAN	9	0	64	266	93	0 	 1000-00-00-00-00-00-00-00-00-00-00-00-00	98	0 1945-1945-1946	30	561
LORAIN	113	58	179	274	1,730	34	115	55	0	35	2,593

COURTS OF COMMON PLEAS - JUVENILE DIVISION

DELINQUENCY TERMINATIONS (continued)

	71	RIAL BY	DISMISSAL, BY PARTY, JUDGE, OR PROSE-	**ADMI	SSION TO**	CERTIFICATION OR WAIVER	UNAVAIL- ABILITY	TRANS- FERRED	INTERLOCU- TORY APPEAL	OTHER TERMIN-	TOTAL TERMIN
<u>COUNTY</u>	<u>JUDGE</u>	<u>MAGISTRATE</u>	<u>CUTOR</u>	<u>JUDGE</u>	<u>MAGISTRATE</u>	<u>GRANTED</u>	<u>OF PARTY</u>	<u>OUT</u>	OR ORDER	ATIONS	ATIONS
LUCAS	15	786	326	58	1,935	14	796	12	0	224	4,16
MADISON	32	0	13	36	65	0]	25	0	2	17
MAHONING	33	546	339	229	315	7	0	21	0	32	1,52
MARION	0	33	85	72	1,716	0	1	45	0	12	1,96
MEDINA	8	182	92	4	665	0	2	34	0	4	99
MEIGS	0	0	0	322	0	0	0	0	0	0	32
MERCER	7	0	52	270	0	0	6	57	and the second	40	- 43
MIAMI	18	7	110	446	571	0	4	200	0	87	1,44
MONROE	5	0	12	68	0	1	0	2	0	0	8
MONTGOMERY	62	52	1,240	178	2,359	27	257	323	0	71	4,56
MORGAN	26	0	3	41	0	0	0	16	0	2	8
MORROW	39	8	26	41	21	0	0	13	0	3	15
MUSKINGUM	10	207	93	12	509	5	39	67 -	0	<u>0</u>	94
NOBLE	13	0	15	22	0	0	0	4	0	3	5
OTTAWA	19	0	118	417	22	0	1	93	0	1	67
PAULDING	13	0	13	158	0	0	1	23	0	0	20
PERRY	7	0	30	187	0	0	0	44	0	7	27
PICKAWAY	11	0	66	288	0	0	7	48	0	7	42
ыке	0	0	26	51	0	0	0	16	0	0	9
PORTAGE	62	24	226	34	421	3	18	145	0	50	98
PREBLE	21	3	155	426	229	0	15	19	0	87	95:
PUTNAM	4	0	29	281	0	0	1	25	0	34	374
RICHLAND	7	99	87	428	1,975	0	6	14	0	8	2,62
ROSS	0	10	241	119	294	0	1	59	0	28	753
SANDUSKY	2	1	54	261	409	0	3	45	Ō	9	784
SCIOTO	0	0	133	136	216	0	11	12	0	49	55
SENECA	1	1	142	386	461	2	3	46	0	1	1,04.
SHELBY	4	2	143	360	153	7	4	94	0	6	773
TARK	0	10	226	75	1,787	11	27	26	0	32	2,194
UMMIT	1	86	500	3	2,791	19	83	198	0	36	3,717
RUMBULL	0	2	185	447	953	0	291	26	0	4	1,908
USCARAWAS	0	0	51	501	62	0	0	27	0	0	641
JNION	0	2	38	- 9	154	0	0	46	0	2	251
AN WERT	6	0	28	203	θ	0	0	57	0	1	295
INTON	102	0	26	0	0	0	2	15	0	8	153
VARREN	10	41	66	125	808	1	0	322	0	118	1,491
ASHINGTON	0	0	113	111	201	0	5	14	0	0	444
VAYNE	7	59	54	33	546	1	4	65	0	1	770
/ILLIAMS	4	0	53	487	107	0	0	57	0	9	717
/00D	3	1	264	486	761	0	0	83	0	2	1,600
/YANDOT	15	0	14	170	0	0	1	23	0	8	231
FATEWIDE	2,750	7,625	12,226	17,253	43,896	326	6,464	5,354	4	3,471	99,369

COURTS OF COMMON PLEAS - JUVENILE DIVISION UNRULY OVERALL CASELOADS 2000

	CASES PENDING	NEW	REACTIVATIONS AND	TOTAL	TOTAL TERMIN-	CLEARANCE	CASES PENDING	CASES PENDING BEYOND TIME
<u>COUNTY</u>	JANUARY I	<u>FILINGS</u>	TRANSFERS	<u>CASES</u>	<u>ATIONS</u>	<u>RATE</u>	<u>DECEMBER 31</u>	<u>GUIDELINES</u>
ADAMS		24	I.	37	34	136.0%	3	0
ALLEN	25	301	21	347	313	97.2%	34	2
ASHLAND	27	45	2	74	68	144.7%	6	0
ASHTABULA	657	623	4	1,284	550	87.7%	734	0
ATHENS	14	137	1	152	131	94.9%	21	0
AUGLAIZE	6	61	3	70	65	101.6%	5	0
BELMONT	36	102	0	138	117	114.7%	21	0
BROWN	7 2014-19-19-19-19-19-19-19-19-19-19-19-19-19-	96	line and the second sec	104	74	76,3%	30	2
BUTLER	151	644	0	795	738	114,6%	57	0
CARROLL	7	42	0	49	46	109.5%	3	0
CHAMPAIGN	8	141	19	168	151	94.4%	17	0
CLARK	60	200	64	324	287	108.7%	37	2
CLERMONT	62	272	16	350	332	115.3%	18	0
CLINTON	6	106	0	112	98	92.5%	14	0
COLUMBIANA	10	90	59	159	144	96.6%	15	
COSHOCTON	5	18	2	25 10-	16	80.0%	9	0
CRAWFORD	30	159	6 ^	195	188	113.9%	7	0
CUYAHOGA	384	598	0	982	689	115.2%	293	0
DARKE	4	45	0	49	46	102.2%	3	0 0
DEFIANCE	7	149	l Alexandra de la companya de la compa	157	150	100.0%	7	0
DELAWARE	262	158	0	420	155 759	98.1%	265	28
ERIE	132 14	596 67	156 9	884 90	759 76	100.9% 100.0%	125 14	0
FAIRFIELD FAYETTE	14 22	07 145	23	90 190	70 181	107.7%	14 9	v 1
FRANKLIN	260	14.3	25 399	1,706	1,636	1-13,1%	70	30
FULTON	200	1,047 94	525 4	1,700 102	1,050 93	94,9%	9	0
GALLIA		139	5	102	150	104.2%	22	6
GEAUGA	7	.57 72	0	.112 79	77	106.9%	2	0
GREENE	13	209	ů 0	222	216	103.3%	- 6	0
GUERNSEY	10	60	58	128	121	102.5%	7	0
HAMILTON	210	2,353	1,163	3,726	3,593	102.2%	133	12
HANCOCK	21	286	9	316	277	93.9%	39	3
HARDIN	 5	72	10	87	82	100.0%	5	0
HARRISON	2	46	3	51	45	91.8%	6	0
HENRY	11	13	2	26	23	153.3%	3	1
HIGHLAND	7	88	11	106	101	102.0%	5	0
HOCKING	38	184	21	243	204	99.5%	39	2
HOLMES	6	39	9	54	44	91.7%	10	0
HURON	24	158	9	-191	151	90.4%	40	3
JACKSON	56	187	11	254	226	114.1%	28	6
JEFFERSON	49	138	3	190	163	115.6%	27	4
KNOX	78	225	61	364	307	107.3%	57	0
LAKE	71	556	90	717	623	96.4%	94	6
LAWRENCE	34	228	0	262	210	92.1%	52	12
LICKING	9	91	34	134	124	99,2%	10	0
LOGAN	43	213	11	267	243	108.5%	24	0
LORAIN	10	176	9	195	176	95.1%	19	0

COURTS OF COMMON PLEAS - JUVENILE DIVISION UNRULY OVERALL CASELOADS (continued)

2000

<u>COUNTY</u>	CASES PENDING J <u>ANUARY</u> I	NEW FILINGS	REACTIVATIONS AND <u>TRANSFERS</u>	TOTAL <u>CASES</u>	TOTAL TERMIN- ATIONS	CLEARANCE RATE	CASES PENDING DECEMBER 31	CASES PEND BEYOND TH GUIDELIM
LUCAS	87	382	149	<u></u> 618	<u>552</u>	104.0%	<u>-66</u>	0
MADISON	3	79	0	82	78	98.7%	4	0
MAHONING	21	237	ů.	259	205	86.1%	54	20
MARION	5	118	5	128	120	97.6%	8	20
MEDINA	41	112	15	120	142	111.8%	26	2
MEIGS	0	96	• •	.00 96	96	100.0%	20 0	4 0
MERCER	6	140	17	163	157	100.0%	6	0
MIAMI	88	384	., 7	479	414	105.9%	65	0
MONROE	, i i	30	0_	31	29	96.7%	2	0
MONTGOMERY	136	612	99	847	731	102.8%	116	23
MORGAN	9	49	0	58	54	110.2%	4	0
MORROW	2	77	8	87	65	76.5%	4 22	0
MUSKINGUM	31	231	12	274	217	89.3%	22 57	8
NOBLE	15	13	0	π . 28	21	161.5%	, 7	2
TTAWA	3	80	15	20 98	95	100.0%	3	0
AULDING	0	19	0	19	19	100.0%	0	0 0
PERRY	13	82	26	121	103	95.4%	18	1
ICKAWAY	34	144	6	124 184	169	112.7%	10	7
ЧКЕ	8	65	3	76	67	98.5%	9	0
ORTAGE	7	141	12	160	148	96.7%	12	0
PREBLE	31	118	5-	154	137	111,4%	12	0
'UTNAM	0	45	2	47	46	97.9%	1	0
ICHLAND	56	364	91	511	486	106.8%	25	0
OSS	103	485	1 1	589	565	116.3%	24	13
ANDUSKY	43	178	13	234	211	110.5%	23	1
СЮТО	184	107	4	295	210	189.2%	85	53
ENECA	41	247	5	293	279	110.7%	14	3
HELBY	13	96	8	117	106	101.9%	11	0
TARK	42	401	12	455	422	102.2%	33	0
UMMIT	143	1,335	6	1,484	1,217	90.8%	267	9 0
RUMBULL	$\overline{\eta}_1$	609	127	807	782	106.3%	25	e e e
USCARAWAS	17	161	4	182	168	101.8%	14	0
NION	17	87	4	108	81	89.0%	27	0
AN WERT	line service and the service service of the service	79	e das destructions de la construction de la construction de la construction de la construction de la constructio I	81	78	97.5%	3	0
INTON	7	28	7	42	36	102.9%	6	Ő
ARREN	47	259	50	356	346	112.0%	10	3
ASHINGTON	27	93	0	120	116	124.7%	4	0
AYNE	38	150	7	195	178	113.4%	17	8-9-9-9-9-9-9-9-9-9-9-9-9-9-9-9-9-9-9-9
VILLIAMS	6	35	2	43	38	102.7%		0
'00D	20	206	4	230	214	101.9%	16	0 0
YANDOT	4	139	7	150	146	100.0%	4	0
TATEWIDE	4,365	19,806	3,045	27,216	23,637	4.9V3M 74		

88

COURTS OF COMMON PLEAS - JUVENILE DIVISION UNRULY TERMINATIONS 2000

OOL INTE		NAL BY***	DISMISSAL BY PARTY, JUDGE, OR		SSION TO**	UNAVAIL- ABILITY	TRANS- FERRED	BANKRUPTCY INTERLOCU- TORY APPEAL	OTHER TERMIN-	TOTAL TERMIN-
<u>COUNTY</u>	<u>JUDGE</u>	<u>MAGISTRATE</u>	<u>PROSECUTOR</u>	<u>JUDGE</u>	<u>MAGISTRATE</u>	<u>OF PARTY</u>	<u>OUT</u>	<u>OR ORDER</u>	<u>ATIONS</u>	<u>ATIONS</u>
ADAMS	3	8	16	3	3	0	1	0	0	34
ALLEN	3	3	44	6	223	19	10	0	5	313
ASHLAND	2	0	14	39	7		2	0	3	68
ASHTABULA	8	4	92 	0 7	425 95	0 0	2 (1995-1995-1995-1995-1995-1995-1995-1995	0	19	55(
ATHENS AUGLAIZE	0	1	ana tanàna mandritra dia mandritra dia kaominina dia kaominina dia kaominina dia kaominina dia kaominina dia ka	en the construction of the	bele su a constructura descânderador dan su e	en de la deserver de la deservere	5	0	7	13
	0	0	11	48 94	0 0	0	6	0 0	0	65
BELMONT BROWN		0 0	20	en e	0	0	2	a na serie da serie de la s	0	- 11
BUTLER	54	43	16 48	0	which was to see the second second second	1	3 	0	0	74 44
CARROLL	1 0	Constraints (Constraints (Constraints)	48 4	1 34	644 0	0	1	0	SMEELLAN ARDER SAMAGE	738 46
CHAMPAIGN	0	0 0		54 73	a conservation and a large as	en de la parte de la terra de la carda.	6	0	2 3	Margare and a serie
CLARK		le l'ale superiore personale proversiones	60 49	an a	3	0	12	0		151
e and and the first statements and a state of the statements	0	1	an a	46	146	35	9	0	1 • • • • • • • • • • • • • • •	28
CLERMONT		3	60	29	204	0	1	0	34	332
COLUMBIANA	8 0	0 0	14 18	38 0	32 98	0 2	6	0 0	0 25	98 14
COSHOCTON	neen en een een een een een een een een	0		server en soe were beer	98	na sina adalah juga sa kasar kasar	0			144
COSHOCION	1	seath seath the south the second	3 17	12 65	0 89	0	nonedinatan coorritator	0	0	16
CUYAHOGA	0	0	ne sa sana ang ang ang ang ang ang ang ang ang	eren og som berefener.	a general de la président de la président a président de la président de la président de la président de la pré	0	15	0	2	188
JOYAHOGA DARKE	8 0	6	10 2	25 44	411	221	8	0	0	689
DEFIANCE		0		en e	0	0	0	0	0	-40
na a tana ana ing ang ang ang ang ang ang ang ang ang a	0	0	18	109	1 ce	0	3 	0	19	150
DELAWARE ERIE	8	6	66	3	55	0	15	0	2	155
an a	0	0	41 9	0	422 53	77	34	0	185	759
AIRFIELD	0			8		se se le s	2	0	3	76
AYETTE	26	0	33	101	0	0	8	0	13	181
RANKLIN	0	1	654	1	560	251	76	0	93	1,636
ULTON	3	0	19	62 26	0	2	2	0	5	93
GALLIA	2	0	67	76	0	0	2	0	3	150
GEAUGA	0	0	8	60 4	6	0	2	0	1	77
REENE	0	6	11	4	28	0	0	0	167	216
JUERNSEY	3	0	8	30	52	2	1	0	25	121
IAMILTON	3	244	641	2	1,604	1,083	11	0	ંડ	3,593
IANCOCK	2	0	49	104	95	2 2010/10/06/2010/20	25	0	0	277
IARDIN	2	0	8	60	0	0	n	0	1	82
IARRISON	10	0	5	30	0	0	0	0 	0	45
IENRY	0	0	2	3	9	0	0	0	9	23
IIGHLAND	17	0	15	61	0	l Konstalization 🖌 Consta	 	0	6	101
IOCKING	6	1	23	119	39	2	2	0	12	204
IOLMES	2	0	5	25	0	0	0	0	12	44 161
IURON	3	0	26	17	97	1	1	0	0	151
ACKSON	0	0	112	105	0	0	7	0	2	226
EFFERSON	0	0	53	90	0	- I	0	0	19	163
NOX	0	0	56	82	127	1 	1 	0	40	307
AKE	0	2	88	40	399	81	5	0	8	623
AWRENCE	1	0	92	111 ani-ani-gianasiria	6	0 Selectronic receiption	0	0	0 In man televisiona	210
ICKING OGAN	ા	3	6	18	75	0	2	0	19	124
4343 A B I	0	0	13	116	55	0	16	0	43	243

COURTS OF COMMON PLEAS - JUVENILE DIVISION UNRULY TERMINATIONS (continued)

BANKRUPTCY DISMISSAL BY UNAVAIL-TRANS-INTERLOCU-OTHER TOTAL ***TRIAL BY*** PARTY, JUDGE, OR **ADMISSION TO** ABILITY FERRED TORY APPEAL TERMIN-TERMIN-COUNTY JUDGE MAGISTRATE PROSECUTOR JUDGE MAGISTRATE OF PARTY OUTOR ORDER ATIONS ATIONS LUCAS MADISON MAHONING MARION MEDINA MEIGS $\mathbf{0}$ MERCER Ì MIAMI MONROE MONTGOMERY MORGAN MORROW MUSKINGUM NOBLE OTTAWA ł PAULDING l PERRY PICKAWAY ł PIKE PORTAGE PREBLE PUTNAM RICHLAND L ROSS SANDUSKY ÷. SCIOTO SENECA SHELBY STARK SUMMIT 1,217 TRUMBULL TUSCARAWAS UNION Ō VAN WERT VINTON WARREN WASHINGTON WAYNE l WILLIAMS WOOD WYANDOT STATEWIDE 4,407 3,787 10,623 2,380 1,047 23,637

COURTS OF COMMON PLEAS - JUVENILE DIVISION DEPENDENCY, NEGLECT or ABUSE OVERALL CASELOADS 2000

	CASES PENDING	NEW	REACTIVATIONS AND	TOTAL	TOTAL TERMIN-	CLEARANCE	CASES PENDING	CASES PENDING BEYOND TIME
<u>COUNTY</u>	JANUARY I	<u>FILINGS</u>	TRANSFERS	<u>CASES</u>	ATIONS	<u>RATE</u>	<u>DECEMBER 31</u>	<u>GUIDELINES</u>
ADAMS	13	69	3	85	71	98.6%	14	0
ALLEN	103	147	273	523	430	102.4%	93	10
ASHLAND	13	49	2	64	48	94,1%	16	0
ASHTABULA	173	71	3	247	41	55.4%	206	0
ATHENS	17	67	3	87	83	118.6%	4	1
AUGLAIZE	6	14	0	20	17	121.4%	3	0
BELMONT	5	44	0	49	42	95.5%	1	0
BROWN	26	51	0	77	67	131.4%	10	0
BUTLER	609	502	0	1,111	865	172.3%	246	0
CARROLL	4	38	8	50	48	104.3%	2	0
CHAMPAIGN	8	32	I	41	29	87,9%	12	-4
CLARK	101	91	292	484	412	107.6%	72	26
CLERMONT	36	83	8	127	102	112.1%	25	0
CLINTON	23	29	0	52 Shibel (Shire) (Shire)	44 2011-10-10-10-10-10-10-10-10-10-10-10-10-	151.7%	8 National States and States and States	0 5464-0000000-00000
COLUMBIANA	20	41	58	119	101	102,0%	18	0
COSHOCTON	12	20	0 Additional and a state of the stat	32	29	145.0%	3	0
CRAWFORD]4 1 780	96	5	115	97	96.0%	18	0
CUYAHOGA DARKE	1,789	2,047	0	3,836	2,464	120.4%	1,372	0
DEFIANCE	18 7	79 23	0 0	97 30	76	96.2%	21	0
DELAWARE	129	115	4	248	27 80	117.4% 67.2%	3 168	0 0
ERIE	66	115	.18	248	00 163	112.4%	48	12
FAIRFIELD	42	160	176	378	330	98.2%	48	0
FAYETTE	16	100	2	30	26	185.7%	4	2
FRANKLIN	489	2,590	534	3,613	3,001	96.1%	612	36
FULTON	1	21	10	32	21	67.7%	11	0
GALLIA	26	46	2	74	49	102.1%	25	8
GEAUGA	3	41	0	44	38	92.7%	6	0
GREENE	34	156	0	190	133	85,3%	57	17
GUERNSEY	25	51	62	138	109	96.5%	29	0
HAMILTON	138	282	239	659	572	109.8%	87	0
HANCOCK	0	39	4	43	40	93.0%	3	0
HARDIN	14	18	3	35	24	114,3%	П	0
HARRISON	1	22	7 Nérosité de la companya	30	28	96.6%	2	1 er else anvesar tanto se taños
HENRY	10	26	18	54	32	72,7%	22	13
HIGHLAND	6	63	7 Balantin (1999)	76	62	88.6%	14 Marcal Alexandre and	0
HOCKING	33	84	6	123	103	114.4%	20	2
HOLMES	1	5	1	7	5 1011-1012-1012-1012-1012-1012-1012-1012	83.3%	2	0
HURON		104	· 5	126	120	110.1%	6	0
JACKSON	9	15 60	1	25	17	106.3%	8	4
JEFFERSON KNOX	55 57	59 45	102 10	216	185	114.9%	31	12
LAKE	54	43 227	29	112 310	54 202	98.2%	58 17	0
LAWRENCE	3	221 51	29 0	510	293 41	114.5% 80.4%	17 13	0 9
LICKING	52	136	363	551	510	102.2%	41	0
LOGAN	39	1 30 77	108	224	180	97.3%	44	6
LORAIN	104	337	406	847	752	101.2%	95	0

COURTS OF COMMON PLEAS - JUVENILE DIVISION DEPENDENCY, NEGLECT or ABUSE OVERALL CASELOADS (continued) 2000

COUNTY	CASES PENDING JANUARY I	NEW FILINGS	REACTIVATIONS AND TRANSFERS	TOTAL <u>CASES</u>	TOTAL TERMIN- ATLONS	CLEARANCE	CASES PENDING	CASES PENDA BEYOND TIM
na kaominina dia kaominina Ny INSEE dia kaominina dia k	nenera Erika berader dari	an a	a teachard a data tha an airte Anna Anna Anna Anna Anna Anna Anna	an in the alternation	<u>ATIONS</u>	<u>RATE</u>	<u>DECEMBER 31</u>	<u>GUIDELINE</u>
LUCAS MADISON	60	245	-33	338	261	93.9%	77	0
MAHONING	0	13	7	20	15	75.0%	5	0
MARION	112	312	42	466	385	108.8%	81	27
n sa kana kana kana kana kana kana kana	64	245	3	312	246	99.2%	66	15
MEDINA	20	54	3	77	60	105.3%	17	7
MEIGS	0	0	0	0	0	-	0	0
MERCER	12	18	69 (1	99	77	88.5%	22	7
MIAMI	122	169	61	352	227	98.7%	125	0
MONROE	I	9	0	10	10	111.1%	0	0
MONTGOMERY	855	1,137	14	2,006	1,648	143.2%	358	109
MORGAN	0	18	0	18	13	72.2%	5	0
AORROW	2	24	14	40	30	78.9%	10	0
AUSKINGUM	37	118	11	166	136	105.4%	30	9
IOBLE	0	2 Managata (2000)	3	5	3 Version (1995) (1995)	60.0%	2	2
DTTAWA	1	13	2	16	13	86.7%	3	0
AULDING	7	14 http://www.arginalian	0	21	14	100.0%	7	0 Alexandra de constantes en estas en est
ERRY	10	63	9	82	71	98.6%	11	
ICKAWAY	22	21	21	64	54	128.6%	10	2
IKE	4	11	0	15	12	109.1%	3	0
ORTAGE	18	176	2 ////////////////////////////////////	196	172	96.6%	24	0
REBLE	10	39	0	49	25	64.1%	24	7
UTNAM	0	9 9	2	11	7	63.6%	4	0
ICHLAND	38	207	0	245	203	98.1%	42	0
OSS	64	84	0	148	110	131.0%	38	20
ANDUSKY	31	172	0	203	140	81.4%	63	0
CIOTO	77 	96	13 Contraction that to construct on the second second	186	85	78.0%	101	23
ENECA	56	98	0	154	112	114.3%	42	11
HELBY	9	40	l Have a statement of the second statement of the second statement of the second statement of the second statement	50	47	114.6%	3	2
FARK	136	281	495	912	803	103.5%	109	0
UMMIT	130	609	22	761	530	84.0%	231	0
RUMBULL	30	343	124	497	467	100.0%	30	5
USCARAWAS	2	38	0	40	38	100.0%	2	0
NION	24	51	14	89	66	101.5%	- 23	0
AN WERT	1	10	9	20	14	73.7%	6	0
INTON	4	35	0	39	38	108.6%	1	0
ARREN	12	85	4	101	89	100.0%	12	0
ASHINGTON	8	27	0	35	21	77.8%	14	7
AYNE	4	105	1	110	87	82.1%	23	0
ILLIAMS	8	85	0	- 93	88	103,5%	-5	0
OOD	37	81	186	304	237	88.8%	67	
YANDOT	8	8	1	17	13	144.4%	4	1
ATEWIDE	6,457	13,667	3,939	24,063	18,728	106.4%	5,335	419

88

COURTS OF COMMON PLEAS - JUVENILE DIVISION DEPENDENCY, NEGLECT or ABUSE TERMINATIONS 2000

COUNTY	***TI JUDGE	RIAL BY*** MAGISTRATE	DISMISSAI. BY PARTY, JUDGE, OR PROSECUTOR	**ADMA JUDGE	ISSION TO** <u>MAGISTRATE</u>	UNAVAIL- ABILITY OF PARTY	TRANS- FERRED OUT	INTERLOCU- TORY APPEAL OR ORDER	OTHER TERMIN- ATIONS	TOTAL TERMIN- ATIONS
ADAMS	1	40	20	0	<u></u>	0	0	<u>0. 0. 0. 0</u>	<u>AII0M3</u> 3	<u>71</u>
ALLEN	5 S	355	32	3	1	0	е се	0	33	430
ASHLAND	11	0	12	21	0	0		0	3	-48
ASHTABULA	2	4	4	0	26	3 3	0	0	2	41
ATHENS	49	6	7	15	0	0	s sis	0	5	83
AUGLAIZE	0	0	2002/00/2002/00/2002/2002/2002/2002/20	16	0	0	0	0	0	17
BELMONT	0	25	7	0	9	0		ů 0	0	42
BROWN	58	0	4	0	0	0 0		0	0	• - 67
BUTLER	67	240	75	39	437	0	3	0	4	865
CARROLL	16	0	0	32	0	0	0 0	0	0 0	48
CHAMPAIGN	0	0	5	0	0	0		0	23	29
CLARK	28	0	78	297	0	0	9	0	0	412
CLERMONT	1	21	16	4	58	0	1	0	i i	102
CLINTON	14	9	2	3	0	0	1	0	15	44
COLUMBIANA	4	12	7	0	51	11	5	0	11	101
COSHOCTON	20	0	6	3	0	0	0	0	0	29
CRAWFORD	9	0	10	78	0	0	0	0	0	97
CUYAHOGA	330	324	61	374	1,353	0	22	0	0	2,464
DARKE	1	0	6	68	1.5	0	0	0	0	76
DEFIANCE	0	0	2 2001 - 01000 - 01000 - 01000 - 01000 - 01000 - 01000 - 01000 - 01000 - 01000 - 01000 - 01000 - 01000 - 01000	25	0	0	0	0	0	27
DELAWARE	16	20	21	21	0	0	0	0	2	80
ERIE	0	1	51	0	100	1	0	0	10	163
FAIRFIELD	255	0	38	0	0	0	-5	0	32	330
FAYETTE	10	0	6	0	0	0	1	0	9	26
FRANKLIN	2	-25	1,084	38	1,621	8	193	0	30	3,001
FULTON	I	0	5	5 (19)10-00-00-00-00-00-00-00-00-00-00-00-00-0	0	2 Alambik alamat	2 	0	6	21
GALLIA GEAUGA	33	0	8	0	0	0	0	0	8	49
GREENE	1 30	0	1	34	0	0	0	0	2 (5) 50 55 55 55	38
GUERNSEY	57	30 6	10 7	0	0	0	0	0	63	133
HAMILTON	9	6 8	115	0	0 906	0	0	0	39	109
HANCOCK	3	0	3	2 34	438 0	0	0	0	0	572
HARDIN	0	0	4	11	0	0	0 0	0	0 9	40
HARRISON	25	0	0	1	0 0		U t	0	Sacator (SA)	24
HENRY	0	0 0	, I	i I	17	0	0	0 0	1 13	28 32
HIGHLAND	49	0	5	1 1	0 0	0	0 1	1 1	15 5	62
HOCKING	22	12	1	30	16	0	, 0	, 0	22	103
HOLMES	3	0	0		0	0	0	0		5
HURON	10	2	44	31	21	0	7	Ő	• 5	120
JACKSON]	0	5		0	0	0	0	8	17
JEFFERSON	2	3	12	8	159	0	0	0	Í	185
KNOX	0	0	13	10	7	0	0	0	24	54
LAKE	5	3	71	73	87	12	12	0	30	293
LAWRENCE	2	0	6	33	0	0	0	0 0	0	41
LICKING	2	1	14	27	132	0	0	0	334	510
LOGAN	0	0	7	82	0	0	3	0	88	180
LORAIN	2	12	-23	174	464	18	22	0	37	752

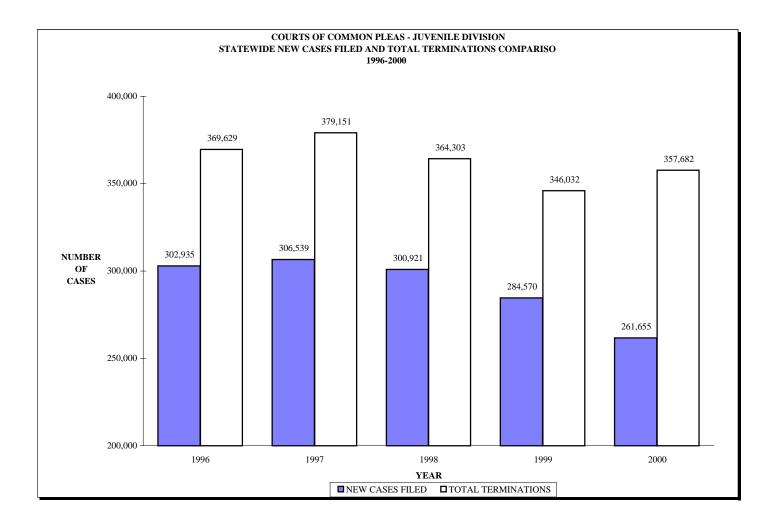
COURTS OF COMMON PLEAS - JUVENILE DIVISION

DEPENDENCY, NEGLECT or ABUSE TERMINATIONS (continued)

2000

<u>COUNTY</u>	***T) <u>JUDGE</u>	RIAL BY*** <u>MAGISTRATE</u>	DISMISSAL BY PARTY, JUDGE, OR <u>PROSECUTOR</u>	**ADMi <u>JUDGE</u>	ISSION TO** <u>MAGISTRATE</u>	UNAVAIL- ABILITY <u>OF PARTY</u>	TRANS- FERRED <u>QUT</u>	INTERLOCU- TORY APPEAL OR ORDER	OTHER TERMIN- ATIONS	TOTAL TERMIN- <u>ATIO</u> NS
LUCAS	6	190	46	3	0	3	0	0	13	261
MADISON	10	0	0	4	0	0	0	0		15
MAHONING	6	320	49	2	7	0	0	0	1	385
MARION	1	1	97	43	102	0	aa da aa a	0	2 2	246
MEDINA	0	0	13	21	20	0	4	0	2	60
MEIGS	0	0	0	0	0	0	0	0	0	
MERCER	0	0	18	29	-0	0	0	0	30	77
MIAMI	2	59	8	0	34	0	0	0	124	227
MONROE	0	0	3	7	0	0	0	0	0	10
MONTGOMERY	20	596	509	7	300	0	18	0	198	1,648
MORGAN	6	0	0	7	0	-0	0	0	0	13
MORROW	17	2	5	4	0	0	0	0	2 2	30
MUSKINGUM	100	3	20	2	0	0		0	10	136
NOBLE	1	0	2	0	0	0	0	0	0	3
OTTAWA	0	0	3	10	0	0	0	0	0	13
PAULDING	2	0	1	11	0	0		0	0	14
PERRY	0	0	6	60	0	0	2	0	3	71
PICKAWAY	1	0	15	16	0	2	0	0	20	54
PIKE	0	0	2	10	0	0	0	0	0	12
PORTAGE	3	7	22	0	131	0	5	0		172
PREBLE	5	0	4	6	0	0	0	0	10	25
PUTNAM	1	0	0	6	0	0	0	0	0	7
RICHLAND	0	0	12	184	7	0	0	0	0	203
ROSS	0	12	51	0	42	0	nennen-1000n 	0	4 ver-energia	110
SANDUSKY	0	0	10	46	80	- 0	ંડા	0	3	140
SCIOTO	0	0	18	52	1	0	0	0	14	85
SENECA	20	0	33	49	5	0	0	0	5	112
SHELBY	0	0	2	39	3	0	**************************************	0	2	47
STARK	17	98	46	20	606	1	3	2		803
SUMMIT	23	408	55	1	2	0		0 0	40	530
RUMBULL	0	0		229	235	0	0	0	2	467
TUSCARAWAS	0	0	4	0	34	0	0	0	0	38
JNION	0	0	21	19	21	0	0	0	5	66
AN WERT	7	0	0	5	0	0	2	0	0	14
/INTON	26	0	10	0	0	0	\overline{i}	0	ì	38
WARREN	46	24	13		0	0	0	0 0	4 6	90 89
WASHINGTON	1	0	10	10	0	0	0	0	0	21
WAYNE	1	0	8	47	21	0	9 1	0	9	87
WILLIAMS	0	0	18	70	0	Ő	0	0	, 0	88
WOOD	3	4	8	116	103	0	3	0	0	00 237
WYANDOT	0	0	0	13	0	0	0	0	0	13
STATEWIDE	1,481	2,883	3,053	2,746		and the second state of the second second second			and here and have a second	
88	1,101	£,00J	5,000	2,740	6,759	61	342	3	1,400	18,728

88





MUNICIPAL COURTS COMPOSITE ADMINISTRATIVE JUDGE REPORT FOR THE ENTIRE STATE 2000

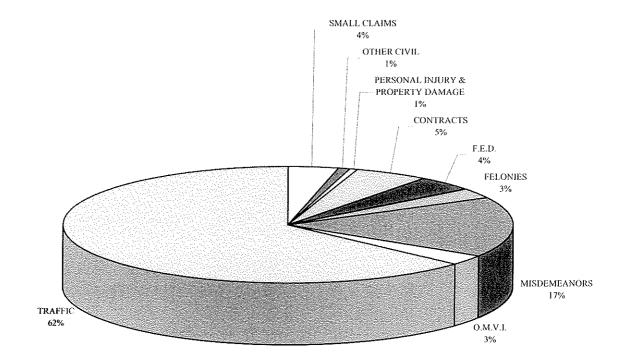
	<u>FELONIES</u>	MISDE- <u>MEANORS</u>	<u>O.M.V.I.</u>	OTHER <u>TRAFFIC</u>	PERSONAL INJU AND PROPERT <u>DAMAGE</u>		<u>F. E. D.</u>	OTHER <u>CIVIL</u>	SMALL <u>CLAIMS</u>	<u>TOTAĻ</u>
CASES PENDING BEGINNING OF YEAR	5,284	52,035	4,536	101,828	5,378	35,722	52,269	6,377	23,337	286,766
NEW CASES FILED	61,199	390,053	65,620	1,474,361	13,319	125,292	98,416	19,789	81,900	2,329,949
TRANSFERRED IN OR REACTIVATED	7,243	61,344	3,715	102,851	647	3,943	2,200	2,073	990	185,006
TOTAL CASES	73,726	503,432	73,871	1,679,040	19,344	164,957	152,885	28,239	106,227	2,801,721
CASES TERMINATED BY:										
HEARING BY JUDGE	8,837	115,356	14,313	143,479	6,752	75,978	19,169	7,138	16,533	407,555
HEARING BY MAGISTRATE	х	13,820	1,560	136,117	1,333	12,073	23,855	1,461	40,240	230,459
TRANSFER (INCLUDES INDIVIDUAL JUDGE ASSIGNMENT)	17,270	177,264	48,550	162,713	3,155	14,562	9,514	2,324	1,131	436,483
DISMISSAL:LACK OF SPEEDY TRIAL (CRIM.) OR WANT OF PROSECUTION (CIVIL)	25	370	120	271	574	6,716	30,845	475	4,247	43,643
OTHER DISMISSALS	32,019	31,282	926	34,539	1,560	13,582	17,575	4,234	16,626	152,343
VIOLATIONS BUREAU	x	35,446	x	938,174	x	х	x	x	x	973,620
UNAVAILABILITY OF ACCUSED	7,059	72,032	3,413	167,720	5	43	34	22	382	250,710
BANKRUPTCY STAY OR INTERLOCUTORY APPEAL	3	6	3	I	99	1,310	119	103	364	2,008
ALL OTHER TERMINATIONS	3,183	4,403	551	17,721	656	4,468	4,245	6,695	5,195	47,117
TOTAL TERMINATIONS	68,396	449,979	69,436	1,600,735	14,134	128,732	105,356	22,452	84,718	2,543,938
CASES PENDING END OF YEAR	5,330	53,453	4,435	78,305	5,210	36,225	47,529	5,787	21,509	257,783
TIME GUIDELINE (MONTHS)	1	6	6	6	24	12	12	12	6	х
CASES PENDING END OF YEAR BEYOND TIME GUIDELINE	1,562	12,725	100	3,473	27	883	5926	340	1,369	26,405

MUNICIPAL COURTS COMPOSITE INDIVIDUAL JUDGE REPORT FORM FOR THE ENTIRE STATE

2000

	MISDE-		F OTHER	ERSONAL INJUN AND PROPERTY			OTHER	
	<u>MEANORS</u>	<u>O.M.V.I.</u>	<u>TRAFFIC</u>	<u>DAMAGE</u>	<u>CONTRACTS</u>	<u>F. E. D.</u>	<u>CIVIL</u>	<u>TOTAL</u>
CASES PENDING BEGINNING OF YEAR	32,803	11,696	24,747	1,757	6,225	2,149	1,004	80,381
NEW CASES ASSIGNED	178,440	47,106	162,272	3,471	15,995	7,895	2,588	417,767
TRANSFERRED IN OR REACTIVATED	30,311	5,378	27,751	316	959	375	183	65,273
TOTAL CASES	241,554	64,180	214,770	5,544	23,179	10,419	3,775	563,421
CASES TERMINATED BY:								
JURY TRIAL	785	375	180	28	59	17	14	1,458
COURT TRIAL	8,174	1,047	11,581	354	1,563	2,420	497	25,636
DEFAULT	х	x	х	524	3,320	833	71	4,748
GUILTY OR NO CONTEST PLEA TO ORIGINAL CHARGE	70,951	33,042	76,291	x	х	х	х	180,284
GUILTY OR NO CONTEST PLEA TO REDUCED CHARGE	29,037	8,428	27,717	х	х	x	х	65,182
DISMISSAL:LACK OF SPEEDY TRIAL (CRIM.) OR WANT OF PROSECUTION (CIVIL)	307	45	251	57	330	842	71	1,903
OTHER DISMISSALS	57,359	2,368	35,690	1,571	6,967	2,502	1,042	107,499
TRANSFERRED OUT	2,353	687	2,165	118	358	142	68	5,891
REFERRED TO A PRIVATE JUDGE	х	x	x	4	18	2	1	25
UNAVAILABILITY OF ACCUSED	31,566	4,152	29,662	2	13	2	9	65,406
BANKRUPTCY STAY OR INTERLOCUTORY APPEAL	56	29	49	37	444	32	32	679
ALL OTHER TERMINATIONS	9,048	2,033	4,634	1,051	4,234	1,006	842	22,848
TOTAL TERMINATIONS	209,636	52,206	188,220	3,746	17,306	7,798	2,647	481,559
CASES PENDING END OF YEAR	31,918	11,974	26,550	1,798	5,873	2,621	1,128	81,862
TIME GUIDELINE (MONTHS)	6	6	6	24	12	12	12	x
CASES PENDING END OF YEAR BEYOND TIME GUIDELINE	975	522	693	6	154	113	79	2,542

MUNICIPAL COURTS NEW CASES FILED COMPARISON 2000



MUNICIPAL COURTS OVERALL CASELOADS 2000

	MI (140 CD	POP	ULATION PER	NEW FILINGS, 1		REACTIVATIONS	Th	ERMINATIO	
<u>COURT</u>	NUMBER OF JUDGES	<u>TQTAL</u>	PER JUDGE	<u>TOTAL</u>	PER JUDGE	PER 1,000 POPULATION	TOTAL	PER JUDGE	PER 1,000 POPULATIO
AKRON	6	263,247	43,875	79,723	13,287	303	76,117	12,686	289
ALLIANCE	1	43,026	43,026	7,085	7,085	165	7,138	7,138	166
ASHLAND	1	47,507	47,507	16,796	16,796	354	16,707	16,707	352
ASHTABULA	1 1	57,806	57,806	10,501	10,501	182	10,111	10,111	175
ATHENS COUNTY	- I	59,549	59,549	13,683	13,683	230	13,788	13,788	232
AUGLAIZE COUNTY	1	44,585	44,585	10,712	10,712	240	10,695	10,695	240
AVON LAKE	$\sim 1 \sim 1$	24,346	24,346	1,631	1,631	67	1,576	1,576	65
BARBERTON	2	105,000	52,500	17,197	8,599	164	17,161	8,581	163
BEDFORD	2	75,000	37,500	18,738	9,369	250	18,183	9,092	242
BELLEFONTAINE BELLEVUE	1	42,310 11,985	42,310 11,985	15,436 3,348	15,436 3,348	365 279	15,539 3,331	15,539 3,331	367 278
BEREA	1	91,985	91,926	3,548 10,567	10,567	115	9,143	9,143	276 99
BOWLING GREEN	i i	58,064	58,064	14,920	14,920	257	15,246	15,246	263
BRYAN	1	36,956	36,956	13,025	13,025	352	13,208	13,240	357
CAMBRIDGE	este i se	39,024	39,024	15,526	15,526	398	15,621	15,621	400
CAMPBELL	1 1	15,000	15,000	2,811	2,811	187	2,958	2,958	197
CANTON	4	192,569	48,142	33,407	8,352	173 -	37,274	9,319	194
CELINA	1	39,443	39,443	8,520	8,520	216	8,582	8,582	218
2HAMPAIGN COUNTY	1	36,000	36,000	6,747	6,747	187	6,590	6,590	183
CHARDON	1	81,129	81,129	16,399	16,399	202	16,371	16,371	202
CHILLICOTHE	2	69,370	34,685	17,986	8,993	259	19,340	9,670	279
CIRCLEVILLE	1 	48,255	48,255	14,354	14,354	297	14,219	14,219	295
CLARK COUNTY	3	147,548	49,183	29,100	9,700	197	30,110	10,037	204
CLERMONT COUNTY	2 2	150,187	75,094	42,594	21,297	284	42,157	21,079	281
CLEVELAND	12	560,000	46,667	219,994	18,333	393 16 (249,141	20,762	445
CLEVELAND HEIGHTS	1	54,052 560,000	54,052 560,000	24,649 17,269	24,649 17,269	456 31	24,416 18,379	24,416 18,379	452
CLINTON COUNTY	аналасан К аласан 1	35,415	35,415	17,209	17,118	483	17,176	18,579	485
CONNEAUT	1	13,241	13,241	4,461	4,461	337	4,420	4,420	334
COSHOCTON	1 	35,427	35,427	4,636	4,636	131	4,680	4,680	132
RAWFORD COUNTY		47,870	47,870	13,380	13,380	280	13,440	13,440	281
CUYAHOGA FALLS	2	160,124	80,062	27,613	13,807	172	27,543	13,772	172
DAYTON	5	170,000	34,000	58,653	11,731	345	58,890	-11,778	346
DEFIANCE	1	39,228	39,228	12,620	12,620	322	12,585	12,585	321
DELAWARE	I.	66,929	66,929	24,519	24,519	366	24,658	24,658	368
EAST CLEVELAND	1	33,096	33,096	12,137	12,137	367	12,621	12,621	381
EAST LIVERPOOL	1	26,105	26,105	4,032	4,032	154	4,018	4,018	154
EATON	l A the first function of the first	40,000	40,000	13,348	13,348	334	12,973	12,973	324
ELYRIA NUCLUD	2	94,873	47,437	23,762	11,881	250	23,785	11,893	251
EUCLID		54,875	54,875	11,832	11,832	216	11,780	11,780	215
AIRBORN AIRFIELD		73,813 39,729	73,813 39,729	23,055 9,519	23,055 9,519	312 240	22,934	22,934 10,387	311 261
INDLAY	2	64,498	39,729	21,195	9,319	329	10,387 21,285	10,587	330
OSTORIA	8-1-1-1-1-1-1-1-1-1-1-1-1-1-1-1-1-1-1-1	22,768	22,768	3,233	3,233	142	3,222	3,222	142
RANKLIN	i	25,000	25,000	9,676	9,676	387	9,226	9,226	369
RANKLIN COUNTY	15	961,437	64,096	236,154	15,744	246	245,898	16,393	256
RANKLIN CO. ENVIRO.	l	961,437	961,437	9,028	9,028	9	9,384	9,384	10
REMONT	1	28,138	28,138	7,689	7,689	273	7,615	7,615	271
FALLIPOLIS	1	30,954	30,954	11,468	11,468	370	12,086	12,086	390
GARFIELD HEIGHTS	2	100,000	50,000	14,077	7,039	141	14,236	7,118	142
iirard	e anna chanta a	70,000	70,000	10,851	10,851	155	11,026	11,026	158
AMILTON	1	85,000	85,000	27,431	27,431	323	27,259	27,259	321
AMILTON COUNTY	14	850,000	60,714	257,301	18,379	303	253,936	18,138	299
IARDIN COUNTY	1	31,111	31,111	4,715	4,715	152	4,614	4,614	148
ILLSBORO		28,741	28,741	8,183	8,183	285	8,167	8,167	284
OCKING COUNTY	l NG NGCONFRINCISCO	25,000	25,000	6,925	6,925	277 195	6,268	6,268	251
IURON	A STATE AND A S A STATE AND A ST A STATE AND A ST	9,297	9,297	3,950	3,950	425	4,006	4,006	431
RONTON	l Arialistic alignetics	26,017	26,017	6,890	6,890	265 452	6,843	6,843	263 127
ACKSON COUNTY ETTERING	1 2	30,230 125,000	30,230 62,500	13,649 21,284	13,649	452 170	13,225	13,225	437 170
AKEWOOD	ل ے۔ میں میں میں میں میں میں میں میں میں میں	59,000	62,500 59,000	21,284 11,692	10,642 11,692	170	21,307 12,187	10,654 12,187	207

MUNICIPAL COURTS OVERALL CASELOADS (continued) 2000

		POPU	LATION	NEW FILINGS,	TRANSFERS, &	REACTIVATIONS	Ti	ERMINATIO	VS
COURT	NUMBER	1925-19-47	PER	T O T 11	PER	PER 1,000	(T)) T (T)	PER	PER 1,00
	<u>OF JUDGES</u>	<u>TOTAL</u>	<u>JUDGE</u>	<u>TOTAL</u>	JUDGE	POPULATION	<u>TOTAL</u>	JUDGE	<u>POPULAT</u>
LANCASTER (Fairfield County LAWRENCE COUNTY	y) 2 1	103,000	51,500 40,00 0	20,236	10,118	196	20,367	10,184	19: 20
LAWRENCE COUNTY	1	40,000	40,000 21,000	8,126 7,820	8,126 7,820	203 372	8,198 7,634	8,198 7,634	20 36-
LICKING COUNTY	2	128,300	64,150	22,854	11,427	178	23,021	7,034	
LIMA	2	109,755	54,878	25,107	12,554	229	25,776	12,888	23:
LORAIN	$\overline{2}$	84,821	42,411	12,076	6,038	142	11,621	5,811	13
LYNDHURST	1	57,659	57,659	19,345	19,345	336	19,043	19,043	33
MADISON COUNTY	1	37,068	37,068	13,961	13,961	377	13,957	13,957	37
MANSFIELD	2	150,000	75,000	29,091	14,546	194	27,893	13,947	180
MARIETTA	1	62,254	62,254	16,497	16,497	265	17,275	17,275	27
MARION	1	64,274	64,274	17,792	17,792	277	18,447	18,447	28
MARYSVILLE	1	31,969	31,969	13,634	13,634	426	13,954	13,954	430
MASON	 	26,491	26,491	8,970	8,970	339	8,865	8,865	335
MASSILLON	2	123,975	61,988	20,222	10,111	163	20,332	10,166	164
MAUMEE	1 	35,578	35,578	16,973	16,973	477	17,255	17,255	485
WEDINA	s s i s	84,000	84,000	21,925	21,925	261	21,874	21,874	26(
MENTOR	 	55,629	55,629	10,251	10,251	184	10,218	10,218	184
	2	90,381	45,191	28,596	14,298	316	28,210	14,105	312
MIAMISBURG MIDDEETOWN	1	62,815 69,040	62,815	14,180	14,180	226	14,408	14,408	229
MOUNT VERNON	1 1	69,040 47,473	69,040 47,473	17,178 9,015	17,178	249	17,194	17,194	249
NAPOLEON	ı İ	29,108	29,108	7,726	9,015 7,726	190 265	9,142 7,551	9,142 7,551	193 259
NEW PHILADELPHIA	1	80,000	80,000	14,069	14,069	205 176	14,377	14,377	239 18(
NEWTON FALLS	י 1	27,810	27,810	7,667	7,667	276	7,821	7,821	281
VILES	1	34,084	34,084	5,200	5,200	153	5,086	5,086	149
ORWALK	gesene <mark>f</mark> aller	54,802	54.802	19,846	19,846	362	19,864	19,864	362
DAKWOOD	1	8,957	8,957	3,056	3,056	341	2,880	2,880	322
DBERLIN	1	41,925	41,925	8,730	8,730	208	8,872	8,872	212
DREGON	in south of a factor of a second	21,709	21,709	7,441	7,441	343	7,496	7,496	345
OTTAWA COUNTY	1	40,029	40,029	8,424	8,424	210	8,327	8,327	208
AINESVILLE	1	71,939	71,939	15,569	15,569	216	15,592	15,592	217
ARMA	3	170,394	56,798	24,425	8,142	143	23,219	7,740	136
ERRYSBURG	1	51,391	51,391	12,516	12,516	244	12,550	12,550	244
ORTAGE COUNTY-KENT		133,808	133,808	11,602	11,602	87	11,726	11,726	88
ORTAGE COUNTY-RAV,	2	133,808	66,904	37,825	18,913	283	38,349	19,175	287
ORTSMOUTH	2	80,327	40,164	17,659	8,830	220	15,960	7,980	199
OCKY RIVER	2	116,660	58,330	37,236	18,618	319	36,646	18,323	314
ANDUSKY	- 1	42,211	42,211	17,440	17,440	413	17,169	17,169	407
HAKER HEIGHTS	 	63,282	63,282	16,840	16,840	266	16,063	16,063	254
HELBY	Sastan Astron	19,191	19,191	2,513	2,513	131	2,513	2,513	131
IDNEY] 1	44,915	44,915	13,880	13,880	309	13,806	13,806	307
OUTH EUCLID	567646763	23,866	23,866	4,628	4,628	194	4,677	4,677	196
TEUBENVILLE	1	22,125	22,125	3,289	3,289	149	3,238	3,238	146
TRUTHERS YLVANIA		39,376	39,376	3,298	3,298	84	3,118	3,118	79
IFEN	1 1	62,216 48,311	62,216 48,311	18,244 6,299	18,244 6,299	293 130	18,361	18,361	295
OLEDO	7	332,943	47,563	107,998	0,299 15,428	130 324	6,165 105,929	6,165 15,133	128 318
OLEDO HOUSING	Í	332,943	332,943	7,218	7,218	22	5,052	5,052	15
PPER SANDUSKY	1 1	22,254	22,254	11,567	11,567	520	5,032 11,532	11,532	518
AN WERT COUNTY	i e e	30,461	30,461	9,023	9,023	296	9,204	9,204	302
ANDALIA	neween oostaat oo saa 1	79,000	79,000	24,713	24,713	313	24,938	24,938	316
ERMILION	1	18,695	18,695	4,887	4,887	261	4,874	4,874	261
ADSWORTH	1 1	35,239	35,239	10,001	10,001		9,921	9,921	282
/ARREN	2	84,361	42,181	13,543	6,772	161	15,138	7,569	179
ASHINGTON C.H.	1	27,000	27,000	8,462	8,462	313	8,590	8,590	318
AYNE COUNTY	2	101,461	50,731	21,329	10,665	210	21,514	10,757	212
ILLOUGHBY	l	87,931	87,931	18,701	18,701	213	18,671	18,671	212
ENIA	() 1	62,918	62,918	18,419	18,419	293	18,262	18,262	290
OUNGSTOWN	3	95,000	31,667	16,164	5,388	170	12,526	4,175	132
ANESVILLE	1	27,000	27,000	4,992	4,992	185	5,142	5,142	190
FATEWIDE	202	9,714,981	48,094	2,585,082	12,797	266	2,614,184	12,942	269

All population figures based on 1990 U.S.Census

MUNICIPAL COURTS FELONY OVERALL CASELOADS 2000

<u>COURT</u>	CASES PENDING JANUARY I	NEW <u>FILINGS</u>	REACTIVATIONS AND <u>TRANSFERS</u>	TOTAL <u>CASES</u>	TOTAL TERMIN- <u>ATIONS</u>	CLEARANCE <u>RATE</u>	CASES PENDING DECEMBER 31	CASES PENDIN BEYOND TIMI GUIDELINES
AKRON	<u> </u>	3,671	1,313	5,095	4,980	99.9%	115	0
ALLIANCE	23	250	0	273	263	105.2%	10	0
ASHLAND	0	0	0	0	0	28 NG 12 12 18 19 1	0	0
ASHTABULA	23	331	71	425	411	102.2%	14	1
ATHENS COUNTY	3	209	23	235	234	100.9%	1	0
AUGLAIZE COUNTY	5 	75	7	87	79	96.3%	8	0
AVON LAKE	7	- 88	2	97	93	103,3%	4	0
BARBERTON	51	739	56 	846	781	98.2%	65	0
BEDFORD BELLEFONTAINE	2	377	0	379	377	100.0%	2	0
BELLEFONTAINE	8	207 32	0 2	215 34	207 34	100.0% 100.0%	8 0	0 0
BEREA	v 4	52 284	-4 16	34 304	34 274	100.0% 91.3%	0 30	0 0
BOWLING GREEN	12	245	2	259	256	103.6%	- 3	Ő
BRYAN	0	85	2009-00-00-0 0 -00-00-00-00-00-00-00-00-00-00-00-00-0	88	256 86	97.7%	2	9. 0
CAMBRIDGE	8	112	õ	120	115	102.7%	\tilde{s}	Ő
CAMPBELL	18	124	3 contrario de contrario de contra	145	138	108.7%	7	0
CANTON	54	1,335	168	1,557	1,520	101.1%	37	0
CELINA	0	44	l	45	45	100.0%	0	0
HAMPAIGN COUNTY	5	196	41	242	224	94.5%	18	0
CHARDON	4	119	16	139	131	97.0%	8	0
PHILLICOTHE	25	261	104	390	375	102.7%	15	0
CIRCLEVILLE	18	322	52	392	372	99.5%	20	0
ELARK COUNTY	372	1,269	211	1,852	1,832	123.8%	20	0
CLERMONT COUNTY	31	811	103	945	913	99.9%	32	5
LEVELAND HEIGHTS	213	5,375	10 19	5,598 183	5,228	97.1%	370	0
LEVELAND HOUSING	3	161 0	0	-0 -0	181 0	100.6%	2 0	0 0
LINTON COUNTY	26	88	0	[14	94	106.8%	0 20	0
ONNEAUT	2	53	10	65	62	98,4%	3	0
OSHOCTON	3	44	0	47	45	102.3%	2	0
RAWFORD COUNTY	0	52	0	52	51	98,1%	1	0
UYAHOGA FALLS	32	760	106	898	870	100.5%	28	0
DAYTON	44	1,774	380	2,198	2,170	100.7%	28	0
EFIANCE	6	132	2	140	135	100.7%	5	0
DELAWARE	3	101	5	109	108	101.9%	1	0
AST CLEVELAND	26	343	16 Conceptores developments accelerate	385	383	106.7%	2 N 2011 - 1915 - 1915 - 1915 - 1915 - 1915 - 1915 - 1915 - 1915 - 1915 - 1915 - 1915 - 1915 - 1915 - 1915 - 1915	0
AST LIVERPOOL	19	60	2	81	72	116.1%	9	0
ATON	33	160	3 5-14-14-14-14-14-14-14-14-14-14-14-14-14-	196	164	100.6%	32	0
LYRIA UCLID	63	885	49 0	997 252	935	100.1%	62	0 0
AIRBORN	1	352 279	83	353 369	350 367	99.4% 101.4%	3 2	0
AIRFIELD	64	322	3 5	421	307 371	101.4%	4 50	0 29
INDLAY		87	0	88	79	90.8%	9	0
OSTORIA	3 second construction	91	5	99	95	99.0%	4	
RANKLIN	2	174	29	205	197	97.0%	8	i en en en en en en en en en en en en en
RANKLIN COUNTY	1,325	6,818	94	8,237	6,819	98.7%	1,418	1,218
RANKLIN CO. ENVIRO.		3	1	5	5	125.0%	0	0
REMONT	14	260	18	292	288	103.6%	4	0
ALLIPOLIS	2	103	42	147	141	97.2%	6	0
ARFIELD HEIGHTS	1 	278	0	279	277	99.6%	2	0
IRARD	37	278	23	338	317	105.3%	21	7
AMILTON	31	1,347	216	1,594	1,546	98.9%	48	1
AMILTON COUNTY	436	8,874	1,346	10,656	10,359	101.4%	297	0
ARDIN COUNTY ILLSBORO	0 0	23 95	0 20	23	23	100.0%	0	0
OCKING COUNTY	0 31	95 82	20 6	115 119	112 77	97.4% 87.5%	3 42	0 36
URON	31 7	62 49	0	56	52	87.5% 106.1%	42 4	30 4
RONTON	14	181	0 29		214	101.9%	4 10	5
CKSON COUNTY	0	42	$\frac{2}{7}$	49	47	95.9%	2	1
ETTERING	6	160	38	204	202	102.0%	2	0
AKEWOOD	77	310	Ō	387	311	100.3%	76	Ō

MUNICIPAL COURTS FELONY OVERALL CASELOADS (continued) 2000

<u>COURT</u>	CASES PENDING JANUARY I	NEW <u>FILINGS</u>	REACTIVATIONS AND <u>TRANSFERS</u>	TOTAL <u>CASES</u>	TOTAL TERMIN- ATIONS	CLEARANCE <u>RATE</u>	CASES PENDING DECEMBER 31	CASES PEND BEYOND TH GUIDELINI
LANCASTER	5	227	55	287	286	<u>101.4%</u>	1	GODELIN
LAWRENCE COUNTY	21	186	55	262	236	97.9%	26	and a state of the
LEBANON	37	194	5	236	188	94.5%	48	2 3
LICKING COUNTY	9	497		507	496	99.6%	40]	S. C. S.
LIMA	12	324	4	340	318	97.0%	22	
LORAIN	472	705	0	1,177	741	105.1%	436	(
LYNDHURST	11	177	0	188	181	102.3%	450	
MADISON COUNTY	1	89	3	.00 93	.c. 89	96.7%	4	(*************************************
MANSFIELD	19	273	17	309	305	105.2%		
MARIETTA	1	199	2	202	192	95.5%		82. 65. 52. 52. 52. (
MARION	15	207	1 <u>2</u>	234	222	101,4%	10	
MARYSVILLE	6	60	3	69	67	106.3%	2	9. 126 (815-122 - 122
MASON	6	212	23	241	236	100.5%	2 5	
MASSILLON	45	560	14	619	593	103.3%	26)
MAUMEE	18	204	55	277	258	99.6%	20 19	
MEDINA	16	228	2	246	228	99.1%	19 18	
MENTOR	-10	190	30	230	226	102.7%	10 4) {
ΜΙΑΜΙ	129	775	357	1,261	1,004	88.7%	4 257	
MIAMISBURG	4	219	58	281	274	e and the second second second second second	and a free to a second second second second) ,
MIDDLETOWN	65	714	42	201 821	783	98.9%	7	8.800958248
MOUNT VERNON	0	22	0	22	785 22	103.6%	38	4
NAPOLEON	4	119	0	123	A REAL PROPERTY OF A REAL PROPER	100.0%	0	
NEW PHILADELPHIA	6	73	1	TAR A AND A MARKAR A A	116	97.5%	7) 1.4755756666666
NEWTON FALLS	8	105 I	11	80	79	106.8%		
NILES	18	293	and the second second second second second second second second second second second second second second second	124	116	100.0%	8)
NORWALK	1 0 4	and substantial standards and share	100	411	384	97.7%	27	
OAKWOOD	, 0	222	204	430	427	100.2%	3	0
OBERLIN	en som ender som ander over besetter so	3	0		3	100.0%	0	0
OREGON	49	137	0	186	147	107.3%	39	0
OTTAWA COUNTY	15	180	64	259	245	100.4%	14	0
PAINESVILLE	19 17	100	7	126	90	84.1%	36	4
PARMA	المركز والمتحدين والمستحد والمتحال والمحادث والمحادث والمحادث والمحادث والمحادث والمحادث والمحادث والمحادث	344	54	415	390	98.0%	25	0
water water water and the second second second second second second second second second second second second s	18	485	0	503	388	80.0%	115	0
PERRYSBURG	10	261	7	278	258	96.3%	20	0
PORTAGE CO KENT	4	244	48	296	286	97.9%	10	0
PORTAGE CO RAV.	9	533	67	609	597	99.5%	12	0
ORTSMOUTH	32	836	210	1,078	997	95.3%	81	21
ROCKY RIVER	8	501	144	653	631	97.8%	22	3
SANDUSKY	169	1,025	72	1,266	1,121	102.2%	145	57
HAKER HEIGHTS	12	72	4	88	76	100.0%	12	0
HELBY	3	28	0	31	31	110.7%	0	0
IDNEY	3	128	5	136	131	98.5%	5	0
OUTH EUCLID	2	47	8	57	57	103.6%	0 	0
TEUBENVILLE	54	264	0	318	259	98.1%	59	Ő
TRUTHERS	48	74]	123	87	116.0%	36	
YLVANIA	23	552	254	829	807	100.1%	22	0
IFFIN	5	49	1	55	52	104.0%	3	0 0
OLEDO	219	3,886	244	4,349	3,948	95.6%	401	Ő
OLEDO HOUSING	0	0	0	0	0	en en en antar antar de la companya de la companya de la companya de la companya de la companya de la companya =	0	900000000000000000000 0
PPER SANDUSKY	1	14	0	15	13	92.9%	ž	o O
AN WERT COUNTY	9	72	0	81	75	104.2%	6	0
ANDALIA	10	295	101	406	403	101.8%		0 0
ERMILION	11	112	34	157	152	101.87%	5	3 States
ADSWORTH	i	99	0	100	95	96.0%	5	and a second second second
/ARREN	141	607	26	774	683	90.0% 107.9%	91	0
ASHINGTON C. H.	4	121	20	125	115	95.0%	and a second second second	54
AYNE COUNTY	4	106	0 0	ويحاذرن ويعون ويتحصب والمراجع والمحادث	en en en en en en en en en en en en en e	en en en en en en en en en en en en en e	10 2	0
/ILLOUGHBY	100	400	v National Anna Anna Anna Anna Anna Anna Anna A	110 501	107	100.9%	3	0 • • • • • • • • • • • • • • • • • • •
ENIA	13		6. 	and the second second second second	401	100.0%	100	0
OUNGSTOWN	13	275 835	6 43	294	283	100.7%	11	0
ANESVILLE	0		43 0	890 59	856	97.5%	34	0
		58	· · · · · · · · · · · · · · · · · · ·	58	58	100.0%	0	0
FATEWIDE	5,284	61,199	7,243	73,726	68,396	99.9%	5,330	1,562

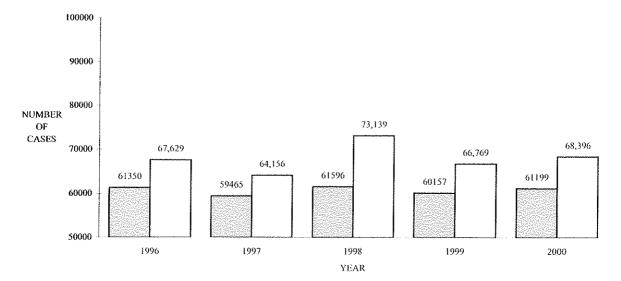
MUNICIPAL COURTS FELONY TERMINATIONS 2000

						BANKRUPTCY		
0000	PRELIMINARY HEARING	WAIVER PRELIMINARY	DISMISSAL: LACK OF	OTHER DISMIS-	UNAVAIL ABILITY OF	STAY/INTER- LOCUTORY	OTHER TERMIN-	TOTA TERMI
<u>COURT</u>	<u>BINDOVER</u>	<u>HEARING</u>	<u>SPEEDY TRIAL</u>	SALS	<u>ACCUSED</u>	<u>APPEAL</u>	<u>ATIONS</u>	<u>ATION</u>
AKRON	72	2,650	0	944	1,294	0	20	4,9
ALLIANCE	244	0	0 Na na sana tanàna dia mandritra dia kaominina dia kaominina dia kaominina dia kaominina dia kaominina dia kaomi	17 2017/2014 - 2014 - 11/2014 - 21/2	0	0 A second a film of the second second second second second second second second second second second second second	2	. Second and the second
ASHLAND	0	0	0	0	0	0	0	
ASHTABULA	138	141	0	73	32	0	27	4
ATHENS COUNTY	49	23	0	146	16	0	0	
AUGLAIZE COUNTY	6	10	0	44	12	0	7	
AVON LAKE	8	54	0	26	5	0	0	
BARBERTON	1	476	0	237	67	0	0	
BEDFORD	-15	314	0	32	13	0	3	
BELLEFONTAINE	1	141	0	57	8	0	0	
BELLEVUE	17	2	0	3	6	0	6	
BEREA	4	3	0	104	2	0	161	1 - 12 - 12 - 12 - 12 - 12 - 12 - 12 -
BOWLING GREEN	3	106	0	123	24	0	0	
BRYAN	4	39	0	40	3	0	0	hann hannar.
AMBRIDGE	34	26	Ō	38	õ	Ő	17	
CAMPBELL	61	45	0	30	0	0	2	939-428-670 [
CANTON	368	144	ŏ		252	0	0	1.
CELINA	200 3	144 19	0	730 21	والمركبة والمحاول فالمحاد ومحاور والمركبة	ter a sur se sur se sur se sur se sur se sur se sur se sur se sur se sur se sur se sur se sur se sur se sur se	والمستور ويربه والمراجع والمراجع	
HAMPAIGN COUNTY	د 29	9	0	a da sana anga dia ay ing a	2 C1	0	0	
an an an an an an an an an an an an an a	an an an an an an an an an an an an an a	n en	en de la company de la company de la company de la company de la company de la company de la company de la com	125	61	0	0	
CHARDON	32	46	0	37	16	0	0	and the second
HILICOTHE	92	80	0	92	111	0	0	
IRCLEVILLE	261	lasses de la trace de la lasses de la	0	29	81	0	0	• •
LARK COUNTY	7	0	0	1,238	356	0	231	ا,ا
LERMONT COUNTY	188	0	0	584	127	0	14	9
LEVELAND	1,390	3,227	0	504	107	0	0	5,2
LEVELAND HEIGHTS	37	64	4	56	20	0	0]
LEVELAND HOUSING	0	0	0	0	0	0	0	
LINTON COUNTY	65	0	0	29	0	0	0	e og te tot for en opplere
ONNEAUT	14	17	0	21	10	0	<u>0</u>	
OSHOCTON	27	0	0 0	18	0	0	0 1	040601546,908
RAWFORD COUNTY	e e i e	27	Ő	12	ંંડ	s s õ	6	
UYAHOGA FALLS	52	323		360	135	0	0 0	49648024934 8
AYTON	486	252	ő	981	444	0	7	Contractor Service
DEFIANCE	11	82	enderador de alternativo de resta cos	en en son son en la radició a dem	a na sana kana mandatan kanan kan	forther of the forther on a sould	t de seu contrato baldo de constato	2,1
Aurophy a trade and the term of the second second second second second second second second second second second	na na mana di se manaziri di secondare	A second design of the second s	0	37	2	0	3 Distanci a secola	ا پوچشونهها
ELAWARE	2	5	0	96	5	0	0	
AST CLEVELAND	197	158	0	24	1 	0	3	3
ASTLIVERPOOL	5	26	4	12		0	24	
ATON	33	23	0	11	0	0	97]
LYRIA	39	602	0	241	53	0	0	9
UCLID	2	311	0	37	0	0	0	3
AIRBORN	0	8	0	253	106	0	0	3
AIRFIELD	68	59	0	153	61	0	30	3
INDLAY	0	31	0	48	0	0	ō	
OSTORIA	3	42	0	40	9	0		en de Menerales
RANKLIN	144	·- 7	Ő	27	19	Ő	Ō	1
RANKLIN COUNTY	32	114	0	6,466	105	0	102	6,8
RANKLIN CO. ENVIRO	many count devices on the second second second second	3	Ő	2	0	Ő	0	net en
REMONT	. 0 19	132	0	112	0 24	0	U 1	2
ALLIPOLIS	43	0	0	53	24 45	a state of the state of the state	1 0	Contraction of the Area
ARFIELD HEIGHTS	45 16	243	0		a service a service service service as	0	A mean part of the state of the second state	1
RARD	ender ter der der der Stander er der eine der der der der		en en en en en en en en en en en en en e	17	1	0	0	2
el poetre en construir de la construction de la record de la construir de la construir de la construir de la co	17	115	0	132	53	0 0	0	3
MILTON	474	269	0	562	238	0 Nastrikilari be satra da ar wara	3	1,5
AMILTON COUNTY	14	3	0	8,310	184	0	1,848	10,3
ARDIN COUNTY	10	0	0	13	0	0	0	
LLSBORO	38	0	0	35	39	0	0	1
OCKING COUNTY	35	2	9	21	6	0	4	
JRON	16	23	0	12	i	0	0	
ONTON	26	82	0	83	23	0	0 0	1870.8908.009 2
CKSON COUNTY	14	Ő	ŏ	30	3	Ő	0 0	-
ETTERING	26	81	0	45	50	0	0 0	2(
	~~v		0	~, J	<i></i>	· · · ·	0	20

MUNICIPAL COURTS FELONY TERMINATIONS (continued) 2000

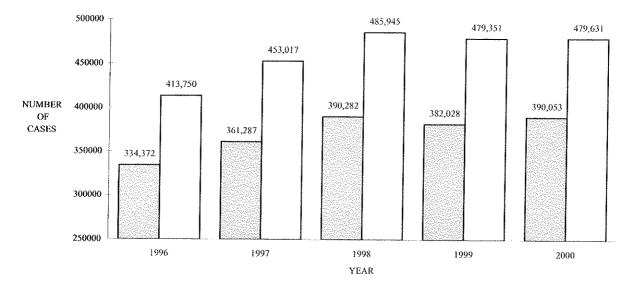
			200			BANKRUPTCY		
<u>COURT</u>	PRELIMINARY HEARING BINDOVER	WAIVER PRELIMINARY HEARING	DISMISSAL: LACK OF SPEEDY TRIAL	OTHER DISMIS- SALS	UNAVAIL- ABILITY OF ACCUSED	STAY/INTER- LOCUTORY APPEAL	OTHER TERMIN- ATIONS	TOTAI TERMI ATION
LANCASTER	<u>62</u>	82	0	33	109	0	0	
LAWRENCE COUNTY	107	4	0	92	31	0	2	2
LEBANON	119	8	Ő	48	8	Ď	5	1
LICKING COUNTY	72	350	0	24	50	0	0	
LIMA	87	176	0	23	0	0	32	
LORAIN	595	67	0	78	a national a transfer d'a desarra	0	0	alariwa 2000 - 600 7 7
LYNDHURST	28	132	0	18	3	Ō	0	
MADISON COUNTY	55	0	0	17	17	0 0	0	
MANSFIELD	10	235	0	37	23	Ō	0	
MARIETTA	37	68	0	79	8	0	0	8-40-40-40-40-40-40
MARION	9	91	0	111	\overline{r}	0	4	2
MARYSVILLE	44	l and a state of a state of the	0	20	2	0	0	an an an an an an an an an an an an an a
MASON	80	78	0	24	44	0	10	2
MASSILLON	88	122	0	347	36	0	0	500000000000000000000000000000000000000
MAUMEE	3	- 29	0	149	73	Ō	4	2
MEDINA	14	192	0	19	2	0	1 1	2
MENTOR	2	84	0	96	44	0	0	2
MIAMI	157	297	0	224	267	2	57	1,0
MIAMISBURG	24	95	0	73	78	ō	4	<u></u>
MIDDLETOWN	318	171	0	238	19	0	37	7
MOUNT VERNON	e de la co	15	Ō	5		0	0	
NAPOLEON	21	61	5	18	10	0	1	
NEW PHILADELPHIA	24	21	ō	27		Ő	0	
NEWTON FALLS	39	3	0	60	14	0	0	l
VILES	147	35	2	78	119	Ő	3	3
ORWALK	29	124	0	0	217	0	57	4
DAKWOOD		2	ŏ	Č.		Ő	0	
DBERLIN	2	79	0	66	0	0	0	1
DREGON	73	65	Ő	36	7ľ	ő	0	2
TTAWA COUNTY	6	0	0	57	8	0	19	ter en en en en en en en en en en en en en
AINESVILLE	48	<u>n</u> i	ů,	163	58	Ő	10	3
ARMA	60	255	0	10 <u>1</u> 63	0	0	10 10	3
ERRYSBURG	59	75	Ő	39	85	Ő	0	2
ORTAGE CO KENT	33	1	0 0	207	4 5	0	0 0	2 2
ORTAGE CO RAV.	68	0	Ő	459	43 70	Ő	0	5
ORTSMOUTH	60	482	0	235	219	0	an an an an an an an an an an an an an a	د 9
OCKY RIVER	7	-285	0	182	219 151	í Í	5	9 6
ANDUSKY	214	410	s de la secola de la subjetera de la secola d	An end of the Chine Street Chinese	a na mana na sana na sana na sana sa	an an an an an an an an an an an an an a	ander han endligen dellere en	 Construction Section and
HAKER HEIGHTS	214 4	410	0	210 9	76	0	211	1,1
HAKEK HEJOHIS HELBY	employeeda weeda totta hare a target a	and the second second second second second second second second second second second second second second second	0	 A second second second second second 		0	15	8 (8 9 198 - 198
And the second states of the second states and the second states and the second states and the second states a	28	0 35	0	0 20	3	0	0	
IDNEY	25	entre a construction de la construction de	0	68 10	3	0	0	1. see see 1 .
OUTH EUCLID	1	24	0	19	13	0	0	
TEUBENVILLE	65 72	29	0	165	0	0	0	2
TRUTHERS MEMANIA	72	() 190	0	15 • • • •	0	0	0	} •• •• •• •• ••
YLVANIA IFFIN	ويهاده والمركبة والأكري وسيتها والمتكر والمعاورة والمنافع	180	0	344	280	0	0	80
Kanadaran kanadaran kanadaran kanadaran kanadaran kanadaran kanadaran kanadaran kanadaran kanadaran kanadaran k	0 90	9	0	39	3	0	l Mariantesetasia	
OLEDO	an an an an Annaichte an an Annaichte an Annaichte an Annaichte an Annaichte an Annaichte an Annaichte an Annai	883	0	2,697	274	0	<u></u>	3,94
OLEDO HOUSING	0	0	0	0	0	0	0	water and
PPER SANDUSKY	7	0	o	5	i se se se se se se se se se se se se se	0	0	
AN WERT COUNTY	3	62	l Andreas and a standard	7	2	0	0	; ::::::::::::::::::::::::::::::::::::
ANDALIA	73	134	0	76	103	0	17	40
ERMILION	2	47	0	67	36	0	0 (1993) (1993) (1993)	15
ADSWORTH	22	4	0	69	0	0	0	9
ARREN	71	237	0 Stania statisticki karisticki statisticki s	294	79	0	2 Second State State	68
ASHINGTON C. H.	18	32	0	65	0	0	0	<u>п</u>
AYNE COUNTY	52 1997 - 1997 - 1997 - 1997 - 1997 - 1997 - 1997 - 1997 - 1997 - 1997 - 1997 - 1997 - 1997 - 1997 - 1997 - 1997	0	0 Nitrata di setta di s	51 Charles Aller States (1995)	3 North to the art with a status in a s	0	1 	10
ILLOUGHBY	19	189	0	193	0	0	0	40
ENIA	2	1 2010/01/2010/2010/01/01	0 Tärdel ettilder og Øternetisel et	229	9 ////////////////////////////////////	0 איז איז איז איז איז איז איז איז איז איז	42	28
OUNGSTOWN	424	219	0	181	32	0	0	85
ANESVILLE	21	37	0	0	0	0	0	5
TATEWIDE	8,837	17,270	25	32,019	7,059	3	3,183	68,39

MUNICIPAL COURTS - FELONY CASES STATEWIDE NEW CASES FILED AND TOTAL TERMINATIONS COMPARISON 1996 - 2000



DNEW CASES FILED DTOTAL TERMINATIONS

MUNICIPAL COURTS - MISDEMEANOR CASES STATEWIDE NEW CASES FILED AND TOTAL TERMINATIONS COMPARISON 1996 - 2000



■NEW CASES FILED ■TOTAL TERMINATIONS

MUNICIPAL COURTS MISDEMEANOR OVERALL CASELOADS 2000

COURT	CASES PENDING JANUARY 1	NEW FILINGS	REACTIVATIONS AND TRANSFERS	TOTAL CASES	TOTAL TERMIN- <u>ATIONS</u>	CLEARANCE <u>RATE</u>	CASES PENDING DECEMBER 31	CASES PENDI BEYOND TIM GUIDELINES
		12,011	10,324	23,517	22,513	100,8%	1,004	4
AKRON ALLIANCE	1,182 196	12,011	10,524	1,366	1,240	106.0%	126	
ASHLAND	130	1,856	- 68	2,063	1,240	99.7%	120	0
ASHTABULA	961	1,650	261	2,701	1,533	88,1%	1,168	92
ATHENS COUNTY	412	3,450	422	4,284	3,973	102,6%	311	0
AUGLAIZE COUNTY	175	1,032	138	1,345	1,168	99.8%	177	0
AVON LAKE	43	390	6	439	403	101.8%	36	0
BARBERTON	198	2,783	353	3,334	3,113	99.3%	221	0
BEDFORD	210	2,732	0	2,942	2,699	98.8%	243	0
BELLEFONTAINE	368	2,512	0	2,880	2,529	100.7%	351	0
BELLEVUE	18	335	1	354	332	98.8%	22	0
BEREA	279	1,742	332	2,353	1,546	74.5%	807	0
BOWLING GREEN	531	3,050	43	3,624	3,158	102.1%	466	0
BRYAN	134	1,555	219	1,908	1,755	98.9%	153	0
CAMBRIDGE	297	2,319	97	2,713	2,379	98.5%	334	6
CAMPBELL	111	273	4	388	337	121.7%	51	0
CANTON	571	4,398	456	5,425	5,073	104.5%	352	0
CELINA	271	1,539	80	1,890	1,709	105.6%	181	13
HAMPAIGN COUNTY	125	2,205	519	2,849	2,701	99.2%	148	0
CHARDON	131	1,322	241	1,694	1,569	100.4%	125	0
CHILLICOTHE	555	3,593	1,059	5,207	4,874	104.8%	333	0
CIRCLEVILLE	182	1,736	284	2,202	1,955	96.8%	247	0
CLARK COUNTY	339	3,801	1,431	5,571	5,219	99.8%	352	0
CLERMONT COUNTY	525	5,619	1,393	7,537	6,956	99.2%	581	16
CLEVELAND	5,092	43,867	8,926	57,885	46,892	88.8%	10,993	5
CLEVELAND HEIGHTS	318	1,941	462	2,721	2,496	103.9%	225	0
CLEVELAND HOUSING	7,102	5,950	216	13,268	5,889	95.5%	7,379	0
CLINTON COUNTY	710	1,522	l Agraduados da d ag alacidade	2,233	1,470	96.5%	763	0
CONNEAUT	34	467	43	544	499	97.8%	45	1
COSHOCTON	50 1 co	686	113	849 1 616	810	101.4%	39 107	0
RAWFORD COUNTY	150	1,327		1,516	1,409	103.1% 89.4%	107 789	0
CUYAHOGA FALLS	408	3,492	109 3,496	4,009 17,288	3,220 16,696	89.4% 100.6%	789 592	0
DAYTON	691	13,101	3,490 140	1,625	10,090	97.8%	148	0
DEFIANCE DELAWARE	115 135	1,370 1,775	283	2,193	2,058	100.0%	148	Š S S S S S
EAST CLEVELAND	291	1,775	283	1,545	1,345	100.07%	200	0
EAST LIVERPOOL	372	1,174	87	1,633	1,158	91.8%	475	Ő
EATON	326	1,194	16	1,741	1,452	102.6%	289	0
LYRIA	520	3,725	545	4,832	4,314	101.0%	518	Ő
UCLID	63	1,318	0	1,381	1,297	98.4%	84	0
AIRBORN	321	2,916	629	3,866	3,363	94,9%	503	i se se i
AIRFIELD	593	1,623	155	2,371	2,072	116.5%	299	28
INDLAY	307	1,778	276	2,361	2,086	101,6%	275	3
OSTORIA	77	637	90	804	743	102.2%	61	3
RANKLIN	115	1,410	551	2,076	1,964	100.2%	112	25
RANKLIN COUNTY	17,037	26,331	12,215	55,583	40,926	106.2%	14,657	11,670
RANKLIN CO. ENVIRO.	813	4,535	1,698	7,046	6,475	103.9%	571	0
REMONT	85	1,258	80	1,423	1,318	98.5%	105	3
GALLIPOLIS	220	1,587	423	2,230	2,095	104.2%	135	0
SARFIELD HEIGHTS	255	2,101	257	2,613	2,428	103.0%	185	0
IRARD	181	841	157	1,179	1,097	109.9%	82	9
AMILTON	373	5,890	1,972	8,235	7,779	98.9%	456	4
AMILTON COUNTY	4,346	46,590	15,340	66,276	61,746	99.7%	4,530	0
ARDIN COUNTY	46	600	55	701	663	101.2%	38	
ILLSBORO	59	1,342	575	1,976	1,933	100.8%	43	0
OCKING COUNTY	451	1,367	69	1,887	1,219	84.9%	668	419
URON	40	611	0	651	604	98.9%	47	2
RONTON	142	1,044	72	1,258	1,091	97.8%	167	24
ACKSON COUNTY	405	2,188	502	3,095	2,575	95.7%	520	228
ETTERING	227	2,267	365	2,859	2,634	100.1%	225	5
AKEWOOD	381	1,652	4	2,037	1,658	100,1%	379	0

MUNICIPAL COURTS MISDEMEANOR OVERALL CASELOADS (continued) 2000

	CASES PENDING	NEW	REACTIVATIONS AND	TOTAL	TOTAL TERMIN-	CLEARANCE	CASES PENDING	CASES PEND BEYOND TH
<u>OURT</u>	<u>JANUARY I</u>	<u>FILINGS</u>	<u>TRANSFERS</u>	<u>CASES</u>	<u>ATIONS</u>	<u>RATE</u>	<u>DECEMBER 31</u>	GUIDELIN
ANCASTER	430	2,139	316	2,885	2,579	105.1%	306	4
AWRENCE COUNTY	119	840	122	1,081	938	97.5%	143	25
EBANON	487	749	19	1,255	773	100.7%	482	309
ICKING COUNTY	268	2,163	144	2,575	2,291	99,3%	284	0
IMA	899	3,866	130	4,895	4,235	106.0%	660	42
ORAIN	7,268	2,769	0	10,037	2,239	80.9%	7,798	0
YNDHURST	168	921	59	1,148	901	91.9%	247	39
ADISON COUNTY	110	825	90	1,025	901	98.5%	124	0
IANSFIELD	836	5,158	707	6,701	4,816	82,1%	1,885	
IARIETTA	385	2,318	109	2.812	2,497	102.9%	315	26
ARION	422	3,025	329	3,776	3,559	106.1%	217	0
ARYSVILLE	239	941	133	1,313	1,226	114,2%	87	0
IASON	72	999	74	1,145	1,056	98.4%	89	0
ASSILLON	245	2,891	124	3,260	2,993	99.3%	267	3
AUMEE	183	1,289	390	1,862	1,693	100.8%	169	3
EDINA	431	1,733	100	2,264	1,841	100.8%	423	
ENTOR	92	1,623	135	1,850	1,041	98.7%	425	
IAMI	92 985	4,119	the tester of the control service decision on the	en an	The State of the State of Albertan State	en en reconstruction and a data en e	e stanten at 6 strette at 10 strette at 10 strette	1 0
IAMI IAMISBURG	985 471	4,119 2,374	1,223 569	6,327 3,414	5,500	103.0%	827	contransports of the produced productions.
IDDLETOWN	4/1 272	2,374	433	5,721	3,084 5 421	104.8% 99.5%	330 300	5
and an and a second second second second second second second second second second second second second second	and when the state of a state of a state	and the state of the second second second second second second second second second second second second second	4 . 2	er under einen mehreren der einen der	5,421	e ander war de provinsie warde staat warde ste	en en en en en en en en en en en en en e	the second second second second second second second second second second second second second second second s
OUNT VERNON	297	1,156	1	1,454	1,225	105.9%	229	1
APOLEON	40	809	0	849	772	95,4%	77	0
EW PHILADELPHIA	656	1,459	326	2,441	1,997	111.9%	444	48
EWTON FALLS	132	633	46	811	689	101.5%	122	0
LES	127	983	243	1,353	1,193	97.3%	160	14
DRWALK	155	2,156	684	2,995	2,891	101,8%	104	0
AKWOOD	43	105	0	148	85	81.0%	63	0
BERLIN	434	927	2	1,363	905	97,4%	458	0
REGON	189	1,592	661	2,442	2,310	102.5%	132	0
FTAWA COUNTY	215	1,369	114	1,698	1,354	91.3%	344	8
INESVILLE	132	2,157	293	2,582	2,451	100.0%	131	0
RMA	406	4,199	142	4,747	3,993	92.0%	754	0
RRYSBURG	238	1,440	104	1,782	1,395	90.3%	387	0
RTAGE CO KENT	393	2,929	478	3,800	3,439	100.9%	361	16
DRTAGE CO RAV.	756	3,822	804	5,382	4,647	100.5%	735	58
DRTSMOUTH	586	2,865	1,198	4,649	3,668	90,3%	981	38
OCKY RIVER	186	2,781	434	3,401	3,127	97.3%	274	0
NDUSKY	1,743	4,640	867	7,250	5,541	100.6%	1,709	0
AKER HEIGHTS	445	1,444	585	2,474	1,785	88.0%	689	0
ELBY	60	472		532	479	101.5%	53	6
ONEY	182	2,314	225	2,721	2,553	100.6%	168	0
WTH EUCLID	63	459	32	554	503	102.4%	51	2
EUBENVILLE	198	1,043	0	1,241	1,037	99,4%	204	2 0
RUTHERS	486	577	3	1,241	526	99,4% 90,7%	204 540	386
LVANIA	480 297	1,779	1,025	3,101	520 2,799	99.8%	340. 302	000
FIN	82	987	1,025 90	1,159	2,799	99.8% 97.2%	302 112	U
DLEDO	2,928	18,169	10,629	31,726	28,242	97.2% 98.1%	construction of the second second second second	1
LEDO HOUSING	2,928	39	المربوب والمحاج المراجع المتراجع أتجر فيراجع المراجع والمراجع	in the second second second second	t i tabli trefet në këreti për Leone	والمحمد والمحاربة ومحمر كالمحمد ومراجع وكالمراجع	3,484	
PER SANDUSKY	42	59 609	85 29	302 680	185	149.2%	117	0
References and the state of the product of the second second second second second second second second second s	the first the state of the state of the state of the	care a sea a recreative material reference for	والمرجوب والمرجوب والمتعاد والمتعاد والمتعاد والمتعاد والمتعاد والمتعاد والمتعاد والمتعاد والمتعاد والمتعاد وال	en la la companya de la contra a la	623 020	97.6%	57 *3	0
N WERT COUNTY	70	805	0	875	832	103,4%	43	5
NDALIA	293	3,177	783	4,253	4,008	101.2%	245	0
RMILION	61	750	172	983	921	99,9%	62	2
ADSWORTH	129	820	112	1,061	918	98.5%	143	0
ARREN	706	1,952	186	2,844	2,443	114.3%	401	.14
ASHINGTON C.H.	140	1,337	59	1,536	1,436	102.9%	100	5
YNE COUNTY	90	1,747	67	1,904	1,815	100.1%	89	0
LLOUGHBY	2,572	4,626	29	7,227	4,683	100.6%	2,544	0
INIA	658	4,072	261	4,991	4,243	97.9%	748	34
UNGSTOWN	2,214	3,852	398	6,464	5,305	124.8%	1,159	0
NESVILLE	67	1,632	2	1,701	1,685	103.1%	16	0

¹²¹

MUNICIPAL COURTS MISDEMEANOR TERMINATIONS 2000

					2	2000					033160000000	,
COURT	JURY <u>TRIAL</u>	COURT <u>TRIAL</u>		O CONTEST IAL CHARGE MAGISTRAT	GUILTY/NO CONTEST TO E REDUCED	DISMISSAL: LACK OF SPEEDY TRIAL	OTHER DISMIS- SALS	VIOLA- TIONS <u>BURE</u> AU	TRANS- FERRED OUT		BANKRUPTCY STAY / INTER- LOCUTORY APPEAL	
AKRON	28	73	9,605	0	1,787			an ta secondation databa				and converter
ALLIANCE	28 37	<i>4</i> 6	771	0	1,707 154	14 1	1,827 88		1,140 0	7,283 0	0	
ASHLAND	16	37	1,178	ŏ	67	0	244	the second second second second second	0	105	0	9315A)
ASHTABULA	8	26	835	0	45	0	343	en en entre service entre preservi	32	179	0	
ATHENS COUNTY	3	-147	938	11	484	0	1,023	847	0	473	0	
AUGLAIZE COUNTY	1	19	511	0	67	0	112	194	0	163	0	191 1919400
AVON LAKE	0	5	218	0	28	1	64	- 52	21	8	0	
BARBERTON	11	42	1,680	1	205	3	381	243	98	449	0	
BEDFORD	21	51	1,643	s sait	69	0	461	130	10	257	0	
BELLEFONTAINE	1	51	1,518	0 	74	2 Historia (1997) (1997)	285	274	0 	324	0	n an
BELLEVUE BEREA	<u>م</u>	5	220	0	15	4	34	28	0	24	0	
SOWLING GREEN	0	19 6	969 629	2	0	0	316	64	16	135	0 	yw.eo
BRYAN	4 0	0 25	1,012	481 0	275 25	0	1,063	566	0	136	0	
CAMBRIDGE	v i	130	1,072	36	23 73	0	308 578	85 131	0 3	297 213	0	ekoleta V
CAMPBELL	1000-000-000 	4	157	0	73	2		151 14	0 0	215 0	0 0	181824
CANTON	16	14	3,195	177	473	$\tilde{0}$	541	78	Ő	573	0	
CELINA	5	37	1,144	0	14	0	328	, o 0	34)44	0	
HAMPAIGN COUNTY	17	143	799	0	106	Ő	905	150	0	581	0	
CHARDON	5	15	653	0	109	5	312	192	86	192	0	(948.894)*
HILLICOTHE	22	63	1,513	0	237	0	1,351	649	0	1,039	Ő	
IRCLEVILLE	7	107	924	0	184	1	209	151	0	372	0	10.000
LARK COUNTY	6	62	1,183	453	618	0	1,304	259	0	1,334	0	
LERMONT COUNTY	10	104	2,726	0	577	9	1,170	845	32	1,475	4	sestan e
LEVELAND	27	387	19,879	55	1,450	13	6,906	2,531	336	15,285	0	
LEVELAND HEIGHTS	8	162	731	409	69	0	353	254	3	491	0	
LEVELAND HOUSING	0	0	1,341	12	0	0	2,407	377	0	1,589	1	
LINTON COUNTY	1 ***********	108	519	0 	44	6	408	82	0	302	0	
ONNEAUT	0	4	274	0	57	0	74	31	1	-58	0	
OSHOCTON RAWFORD COUNTY	1 2	35	381	0	58	27 Medic Reviger Constant	94	90	15	72	0	anan karal
UYAHOGA FALLS	2 12	48 65	825	8 0	78 399	7	131	214	0	95	0	fill fair
AYTON	3	207	1,780 2,672	4,246	914	0	474	276	1	108	0	 2019-004
EFIANCE	6 6	207	1,078	4,240 0	56	10 11	2,085 142	2,018 0	41	3,953	0	
ELAWARE	29	38	1,012	58	25	11 0	307	309	0	155 265	0	
AST CLEVELAND	0	207	484	247	0	1	303	909 0	0	203 71	0	
ASTLIVERPOOL	i n	- ii	631	- 0	64	63	104	120	7	0	0	
ATON	2	8	630	0	108	0	167	307	6	220	0	
LYRIA	5	40	2,186	123	227	s si i s	476	393	19	814	0	
UCLID	2	17	1,132	0	36	l na serie de la r>I	108	0		on na 1997. 0	0 0	ana (asa).
AIRBORN	4	28	1,495	0	394	3	378	362	0	694	Ő	
AIRFIELD	4	24	621	1	111	0	545	70	58	310	0	3
NDLAY	1	- 13 -	1,141	0	153	4	234	68	97	176	0	
OSTORIA	0	13	428	0	22	1	58	119	1	101	0	
RANKLIN	0	34	827	0	116	0	442	6	83	456	0	
RANKLIN COUNTY	44	30	7,360	0 	6,271	2	10,819	676	0	10,855	0	4,8
CANKLIN CO. ENVIRO.	5	3	1,687	0	39	0	803	1,535	0	2,139	0	2
REMONT	4	4	784	0 1995 - 1995 - 1995 - 1995 - 1995 - 1995 - 1995 - 1995 - 1995 - 1995 - 1995 - 1995 - 1995 - 1995 - 1995 - 1995 -	116	3 Antoneous construction (1996)	146	158	12	81	l Na esterio e contra se	ataminta
ALLIPOLIS ARFIELD HEIGHTS	0 9	37	674	0	201	0	574	113	3	491	0	
RARD	9 0	26 108	1,407 417	12 04	210	3	371	53	8	329	0	Setterad
MILTON	2	301	3,708	94	120	0	191	120	26	140	0	
MILTON COUNTY	27	1,588	26,065	85 1,011	57 0	6 3	1,288	132	84	2,061	0	see a
ARDIN COUNTY	27 1	1,200 6	373	1,011 0		3 0	10,286 87	6,027 88	217	15,552	0	9
LESBORO	់	8	635	0	40 0	0	87 411	88 96	0 0	62 767	0	
OCKING COUNTY	7	10	373	3	3 6	185	184	90 356	U 6	707 26	0	YS(98
IRON	0	$\ddot{\eta}$	273	0	21	105	164	.350 96	4	20 39	0	
ONTON	7	0 0	501	2	61	2	413	70 18	- 0	39 84	0	estrich
CKSON COUNTY	3	202	1,036	8	24	25	321	294	ं उ	659	0	
ETTERING	1	49	1,201	0	450	0	271	250	18	381	4	eseethe).
	10											

MUNICIPAL COURTS MISDEMEANOR TERMINATIONS (continued) 2000

	IURY TRIAL	COURT <u>TRIAL</u>		NO CONTEST NAL CHARGE <u>MAGISTRATE</u>	GUILTY/NO CONTEST TO <u>REDUCED</u>	DISMISSAL: LACK OF <u>SPEEDY TRIAI</u>	OTHER DISMIS- <u>SALS</u>	VIOLA- TIONS <u>BUREAU</u>	TRANS- FERRED <u>OUT</u>	UNAVAIL- ABILITY <u>OF PARTY</u>	BANKRUPTCY STAY / INTER- LOCUTORY <u>APPEAL</u>	OTHER TERMIN- <u>ATIONS</u>
LANCASTER	7	15	1,170	0	280	0	473	216	18	400	0	0
LAWRENCE COUNTY LEBANON	33 10	42 25	359 405	0 2	10 38	2 0	317 160	16 39	0 2	158 91	1 0	0 1
LICKING COUNTY	23 10	206 58	1,232 2,060	0 8	30 473	11	244 1,098	202 230	0 149	324 0	0 0	19 148
LORAIN	0	43	1,794	0	107	i a se i se	251	41	0	2	0	0
LYNDHURST MADISON COUNTY	7 4	36	569 421	0 0	0	0 1	136 210	39 30	4 0	102 123	0 0	8 0
MANSFIELD	5	51	1,449	984 0	33 157	0	969 387	373 133	17 0	610 294	0 0	325
MARIETTA MARION	13 5	65 23	1,448 2,212	0	183	0	455	308	20	254	0	99
MARYSVILLE MASON	6 4	59 33	498 469	4 0	18 84	31 9	141 165	116 95	0 28	114 169	2 0	237 0
MASSILLON	3	[4	1,224	728	346	0	187	225	85	180	0	1
MAUMEE MEDINA	0 1	3 36	460 843	0 195	163 239	0 2	275 231	316 200	0 0	459 89	0 2	17 3
MENTOR	4	14 84	1,018 1,946	0 43	184 761	3 0	163 984	173 677	3 25	166 794	0 0	7 186
MIAMI MIAMISBURG	0	30	1,176	35	384	0	645	136	0	658	0	20
MIDDLETOWN MOUNT VERNON	4 1	459 53	2,968 681	0 0	371 89	0 0	503 145	334 96	1 0	300 159	0 0	481 1
NAPOLEON	0	8	511	0	37	11	83	65 198	0	42 313	0	15 0
NEW PHILADELPHIA NEWTON FALLS	8 0	44 48	801 306	238 0	84 64	1 0	300 196	38	9	313	0	0
NILES NORWALK	0 7	17 48	531 1,429	0 0	70 1	14 0	254 8	0 537	2 7	292 714	0 0	13 140
OAKWOOD	0	0	33	0	11	0	15	25	0	l	0	0
OBERLIN OREGON	2 0	8 8	423 1,036	0 0	115 106	0 12	222 412	-129 15	0 0	2 720	0 0	4 1
OTTAWA COUNTY	5	19	447	1 44	120 33	0 0	267 415	381 601	0 8	104 193	0 1	10 4
PAINESVILLE PARMA	2 8	3 12	1,147 905	44 1,661	434	39	446	236	0	170	0	82
PERRYSBURG PORTAGE CO KENT	1	10 35	758 1,640	0	23 359	0 0	79 404	200 559	34 78	290 353	0 0	0 4
PORTAGE CO RAV.	9	58	1,718	59	550	0	1,049	311	198	673	10	12 11
PORTSMOUTH ROCKY RIVER	2 3	16 14	1,423 1,144	0 277	11 228	6 6	765 351	117 542	19 32	1,298 530	0 0	11 0
SANDUSKY SHAKER HEIGHTS	0 1	135 17	2,901 699	0 66	109 0	0 0	1,106 228	265 0	1	1,010 265	0 0	14 509
SHELBY	2	0	224	0	127	0	29	75	0	22	0	0
SIDNEY SOUTH EUCLID	0 5	29 7	1,068 256	0	225 65	2 0	441 96	520 5	3 4	264 65	1 0	0 0
STEUBENVILLE	2	75	686	0	12	8	212	15	14 ¢	10	0 0	3 1
STRUTHERS SYLVANIA	1 6	19 2	279 581	0 0	90 293	2 0	117 702	7 44	5 0	5 1,171	0	0
TIFFIN TOLEDO	15 3	33 157	513 4,874	0 1,417	154 2,216	3 182	124 6,871	139 356	2 0	56 11,892	3 0	5 274
TOLEDO HOUSING	2	12	53	2	4	0	48	0	0	38	0	26
UPPER SANDUSKY	0 10	26 26	443 441	0	12 10	0	28 172	71 149	0 0	42 	0 0	1 0
VANDALIA	0	22	1,490	0	744	0 1	855	86 39	0 0	811 198	0 0	0 29
VERMILION WADSWORTH	1 6	21 3	445 360	0 0	51 73	0	136 163	87	2	222	0	2
WARREN WASHINGTON C.H.	2 0	30 59	1,343 932	0 0	227 104	0 3	615 197	29 75	26 1	171 61	0 0	0 4
WAYNE COUNTY	16	215	630	420	8	0	189	329	0	5	0	3 77
WILLOUGHBY XENIA	1 11	13 32	2,802 1,893	0 10	1 358	0 0	793 676	980 979	16 0	0 225	0 0	77 59
YOUNGSTOWN	5	35	2,815	88 0	542 30	0 9	1,151 167	0 7	0 1	666 0	0 0	3 0
ZANESVILLE STATEWIDE	0 742	<u>127</u> 8,015	1,344 188,297	13,820	29,580	798	84,575	35,446	3,352	103,022	31	11,953
121		,			·							

MUNICIPAL COURTS O.M.V.I. OVERALL CASELOADS 2000

COURT	CASES PENDING JANUARY 1	NEW FILINGS	REACTIVATIONS AND TRANSFERS	TOTAL CASES	TOTAL TERMIN- ATIONS	CLEARANCE RATE	CASES PENDING DECEMBER 31	CASES PENDI. BEYOND TIM GUIDELINE.
AKRON	174	867	353	1,394	1,161	95.2%	233	0
ALLIANCE	35	210	0	245	212	101.0%	33	0
ASHLAND	46	584	16	646	554	92.3%	92	
ASHTABULA	226	447	88	761	495	92.5%	266	19
ATHENS COUNTY	114	596	36	746	643	101.7%	103	0
AUGLAIZE COUNTY	53	322	12	387	328	98.2%	59	0
AVON LAKE	28	178	3	209	178	98.3%	31	0
BARBERTON	65	649	41	755	694	100.6%	61	0
SEDFORD	167	1,337	0	1,504	1,040	77.8%	464	0
BELLEFONTAINE	45	369	0	414	359	97.3%	55	0
BELLEVUE		52	0	53	53	101.9%	0	0
BEREA	116	646	61	823	529	74.8%	294	0
BOWLING GREEN	74	497	3	574	512	102.4%	62	0
BRYAN	32	292	21	345	301	96.2%	44 50	0
CAMBRIDGE	11	544	- 11	632	553	99.6%	79	0
CAMPBELL CANTON	50 140	99	2 67	151	133	131.7%	18	0 600000000000000000000000000000000000
ZANTON CELINA	149	1,361	양성 방송 방송 방송 방송 방송 방송 방송 방송 방송 방송 방송	1,577	1,476	103.4%	101	0
ELINA CHAMPAIGN COUNTY	43 10	247 193	2	292 210	255 192	102.4% 96.0%	37 18	2 0
CHARDON	40	472	20	532	192 503	102.2%	10 29	0
HILLICOTHE	157	712	155	1,024	872	102.278	152	0
CIRCLEVILLE	38	377	13	428	373	95.6%	55	0
LARK COUNTY	180	918	93	1,191	971	96.0%	220	0
CLERMONT COUNTY	312	1,513	153	1,151	1,664	99.9%	314	14
LEVELAND	2,265	1,996	634	4.895	3,342	127.1%	1,553	7
CLEVELAND HEIGHTS	15	46	991 7	68	59	111.3%	1,555 9	0
LEVELAND HOUSING	0	0	0	0	0		ó	Ő
CLINTON COUNTY	254	417	0	671	458	109.8%	213	0
ONNEAUT	10	57	4	71	67	109.8%	4	0
OSHOCTON	18	111		132	124	108,8%	8	0
RAWFORD COUNTY	25	316	5	346	301	93.8%	45	0
CUYAHOGA FALLS	138	905	58	1,101	1,012	105.1%	89	0
DAYTON	57	399	45	501	454	102.3%	47	0
DEFIANCE	89	376	23	488	442	110.8%	46	0
DELAWARE	81	567	35	683	611	101.5%	72	4
AST CLEVELAND	1	74	44	119	102	86.4%	17	0
AST LIVERPOOL	70	302	1	373	316	104.3%	57	0
ATON	84	282	12	378	328	111.6%	50	0
LYRIA	405	1,615	80	2,100	1,815	107.1%	285	5
UCLID	14	131	0	145	133	101.5%	12	0
AIRBORN	157	896	90	1,143	931	94.4%	212	4
AIRFIELD	146	334	6	486	418	122.9%	68	4
INDLAY	129	489	57	675	589	107.9%	86	1
OSTORIA	18	105	3	126	100	92.6%	26	0
RANKLIN	30	493	65	588	555	99.5%	- 33	2 2
RANKLIN COUNTY	1,427	5,233	2,741	9,401	8,057	101.0%	1,344	60
RANKLIN CO, ENVIRO,	4		3	18	15	107.1%	3	0
REMONT	20	298	13	331	295	94.9%	36	0
ALLIPOLIS	64	401	-65	530	460	98.7%	70	ş
ARFIELD HEIGHTS	86 50	468	30 16	584	529	106.2%	55 •	l Alastationada
IRARD	50	285	15	350	296	98.7%	54 72	0
AMILTON	66 424	651	161 012	878	806	99.3% 07.0%	72	0
AMILTON COUNTY	634 29	3,476	816	4,926	4,204	97.9%	722	0
ARDIN COUNTY ILLSBORO	28	155	12	195 410	167	100.0%	28 24	0
SERENCE STATISTICS CONTRACTOR STATISTICS CONTRACTOR STATISTICS CONTRACTOR STATISTICS CONTRACTOR STATISTICS CONT	30	321	68	419	395	101.5%	24 52	0
OCKING COUNTY URON	43 28	261 152	6 0	310 180	258 157	96.6% 103.3%	52 23	25 0
RONTON	20 12	162 141	8	180	157	103.3%	10	U 1
ACKSON COUNTY	12	334	63	508	396	99.7%	112	87
ETTERING	70	457	25	508	472	97.9%	80	4
AKEWOOD	54	269	25	332 324	293	108.5%	31	4 0

MUNICIPAL COURTS O.M.V.I. OVERALL CASELOADS (continued) 2000

	CASES PENDING	NEW	REACTIVATIONS AND	ΤΟΤΛΙ.	TOTAL TERMIN-	CLEARANCE	CASES PENDING	CASES PENDI BEYOND TIM
COURT	JANUARY I	<u>FILINGS</u>	<u>TRANSFERS</u>	<u>CASES</u>	<u>ATIONS</u>	<u>RATE</u>	DECEMBER 31	<u>GUIDELINE</u>
ANCASTER (Fairfield Count	y) 201	734	51	986	863	109.9%	123	0
LAWRENCE COUNTY	29	266	48	343	320	101.9%	23	7
EBANON	52	236	8	296	241	98.8%	55	16
JCKING COUNTY	134	995	40	1,169	1,050	101.4%	119	0
JMA	462	1,177	54	1,693	1,372	111,5%	321	29
LORAIN	709 41	427 397	0	1,136 442	303 358	71.0% 89.3%	833 84	0 4
ANDHURST	41 42	397 316	4 23	442 381	338 322	89.3% 95.0%	64 59	4 0
MADISON COONT T	225	1,159	25 61	1,445	1,071	87.8%	374	17
MARIETTA	142	434	0	576	501	115.4%	75	7
MARION	57	483	20	560	498	99,0%	62	0
MARYSVILLE	99	333	122	554	512	112.5%	42	0
VASON	57	389	9	455	385	96.7%	70	0
MASSILLON	141	1,558	20	1,719	1,563	99.0%	156	1
MAUMEE	57	240	46	343	307	107.3%	36	2
MEDINA	263	796	44	1,103	799	95.1%	304	11
MENTOR MIAMI	39 170	300	9 241	348	310	100.3%	38	0
MAMISBURG	370 161	870 614	341 52	1,581 827	1,143 674	94.4% 101,2%	438 153	0
MIDDLETOWN	34	014 571	26	827 631	074 588	98.5%	43	<u>1 - 1</u>
MOUNT VERNON		283	20	368	322	113.0%	45	4
VAPOLEON	12	184	0	196	174	94.6%	40 22	- 0
VEW PHILADELPHIA	258	595	102	955	751	107.7%	204	22
NEWTON FALLS	89	268	10	367	307	110.4%	60	0
NLES	89	437	26	552	450	97.2%	102	5
JORWALK	26	472	25	523	496	99.8%	27	0
DAKWOOD	5	36	0	41	34	94.4%	7	0
DBERLIN	170	296	0	466	320	108.1%	146	0
DREGON	26	229	34	289	258	98.1%	31	0
OTTAWA COUNTY AINESVILLE	100 43	316 589	44 11	460 643	302 588	83.9% 98.0%	158 55	5
ARMA	107	736	35	878	588 653	84.7%	225	0
ERRYSBURG	86	491	53	630	553	101.7%	77	Ő
ORTAGE CO KENT	128	508	54	690	550	97.9%	140	21
ORTAGE CO RAV.	405	1,480	147	2,032	1,564	96.1%	468	24
ORTSMOUTH	138	719	83	940	637	79.4%	303	15
OCKY RIVER	119	877	55	1,051	922	98.9%	129	0
ANDUSKY	285	574	77	936	600	92.2%	336	0
HAKER HEIGHTS	171	193	168	532	269	74.5%	263	0
HELBY	21	86	0	107	96 190	111.6%	11	3
IDNEY OUTH EUCLID	59 9	444 44	9 1	512 54	420 49	92.7% 108.9%	92 5	0 0
TEUBENVILLE	, 13	82 82	1 8		49 90	108.9%		0
TRUTHERS	190	125	0	315	112	89.6%	203	84
YLVANIA	177	753	270	1,200	1,013	99.0%	187	0
IFFIN	32	280	2	314	267	94.7%	47	2
OLEDO	306	1,053	625	1,984	1,661	99.0%	323	0
OLEDO HOUSING	0	0	0	0	0	-	0	0
PPER SANDUSKY	18	196	3	217	200	100.5%	17	0
AN WERT COUNTY	18	223	0	241	230	103.1%	11	0
ANDALIA	139	730	90	959	835	101.8%	124	0
ERMILION ADSWORTH	31 69	248 208	18 24	297 301	262 244	98.5% 105.2%	35 57	2 0
ADSWORTH /ARREN	205	208 539	24 28	301 772	244 616	103.2%	57 156	0 15
ASHINGTON CH.	203 42	329	20 11	382	348	102,4%	34	1
AYNE COUNTY	65	696	9	770	682	96,7%	88	0
ALLOUGHBY	85	710	10	805	722	100.3%	83	Ő
ENIA	197	613	33	843	660	102.2%	183	8
OUNGSTOWN	171	212	37	420	425	170.7%	0	0
ANESVILLE	12	165	0	177	168	101.8%	9	0

121

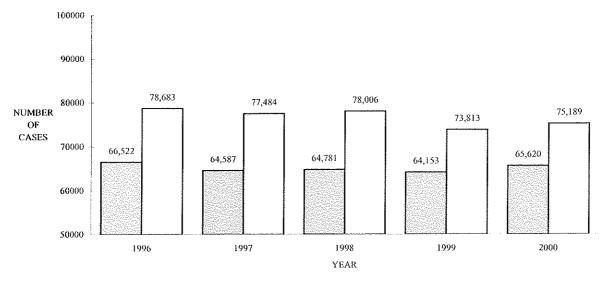
MUNICIPAL COURTS 0.M.V.I. TERMINATIONS 2000

					-	2000				BANKRUPTCY	,	
COURT	JURY TRIAL	COURT <u>TRIAL</u>	GUILTY/NO TO ORIGINA JUDGE M		GUILTY/NO CONTEST TO REDUCED	DISMISSAL: LACK OF SPEEDY TRIAL	OTHER DISMIS- <u>SALS</u>	TRANS- FERRED OUT	UNAVAIL- ABILITY OF PARTY	STAY/INTER- LOCUTORY		TOT. TERM ATIO
KRON	<u>I KIAL</u> 4	<u>I MAL</u>	<u>50506</u> <u>#</u> 253	244	<u>REDUCED</u> 372	<u> 0 0 0 0 0 0 0 0 0 0 0 0 0 0 0 0 0 0 0</u>	<u>. 33</u>	28	<u>07 7 ART1</u> 95	<u> </u>	131	
LLIANCE	4 10	4	235 173	244 0	272 []	0	55 10	20 0	0	0	151 4	
SHLAND SHTABULA	9 3	2 0	442 370	0 0	65 44	0 0	16 52	0 4	20 22	0 0	0 0	
THENS COUNTY UGLAIZE COUNTY	1	15 3	394 240	0	137 16	-0 0	58 19	0 0	29 14	0 0	9 31	
VON LAKE	0	0	145	0	23	- 0	4	3	2	0	\sim 1	
ARBERTON	3	2	563	0	37	1	17	22	48	0 0	1	- 1
EDFORD ELLEFONTAINE	7 0	8	434 230	0 0	56 101	0 0	492 12	0	38 16	0 0	4 0	
LLEVUE	ů (Ő	44	Ő		0	1	Ő	1	0	0	
EREA	0	0	430	0	31	0	49	0	14	0	5	
WLING GREEN NYAN	7	1	308 259	70 0	80 13	0	36 10	0 0	10 14	0	0 4	
MBRIDGE MPBELL		46 0	340 76	101	33 47	0 2	20 6	0 0	8	Ő	4	1903 -
INTON	12	0	1,241	Ő	84	Õ	44	7	88	Ő	0	<u> </u>
LINA	0	0	180	0	58	0	10		6	0	0	n an
IAMPAIGN COUNTY	1 2	9 1	124 408	0	28 59	0 3	14 8	0	16 21	0 0	0 0	
IARDON IILLICOTHE	2 4	0	408 305	0	223		167	1 0	172	0	v 1	
RCLEVILLE	6	18	248	0	59	0	21	0	21	0	0	4050) (C.C.C.) (
ARK COUNTY	5	23	545	0	222	0	57	0	118	0	1	
ERMONT COUNTY EVELAND	8	5 16	1,108 1,640	0 168	290 143	1	71 254	13 26	162	5	1	1
EVELAND EVELAND HEIGHTS	0	10 0	1,040 54	100	145	0	254	20	1,091	0	2 0	
EVELAND HOUSING	0	0	0	0	0	0	0	0	0	Ō	0	
INTON COUNTY	0	7 	346	0	72	0	29	0	4	0	0	Antolio ver
NNEAUT SHOCTON	0	0	60 117	0 0	2	0	3	0 0	2	0	0	
AWFORD COUNTY	4	21	222	2	31	2	14	Ű	S	0	0	
YAHOGA FALLS	12	13	827	0	105	0	15	1	28	0	11	1,
YTON	0	- 7	174	9	180	0	22	0	59 22	0	3	
FIANCE LAWARE	1	0 7	304 441	0 61	83 2	2	19 35	0	32 33	0	י 5	
ST CLEVELAND	<i>- 1</i> 0	42	40	0	4 0	0	15	0	4	0	l l	
STLIVERPOOL	6	0	168	0	25	22	10	4	0	0	81	
TON	1 2	2 2	208	0	73 467	0	12 57	6 4	26 135	0	0	<u> 1</u>
ÝRIA CLID	200- 4 - 1	2 4	1,030 125	1 0	407 2	0	97 	4 0	155 0	0	0	
IRBORN	7	1	597	0	191	0	23	0	108	1	3	
IRFIELD	0	1	221	0	25	0	19	20	10	0	122	
IDLAY STORIA	5 0	0 0	462 72	0 0	39 17	0 0	26 2	11 0	27 8	0 0	19 1	
ANKLIN	0	0	291	0	178	0	30	26	30	0	0	Takat
ANKLIN COUNTY	7	3	3,497	0	1,341	1	274	4	1,638	0	1,292	8,
ANKLIN CO. ENVIRO.	0	0	4	0	4	0	0	0	5	0	2	
EMONT LLIPOLIS	1 0	0 16	265 247	0 0	0 106	1 0	15 32	1 4	12 55	0	0 0	
RFIELD HEIGHTS	3	• • 1	407	1 	38	1	19	1	54	0	4	unos de la deservo.
eard	0	2	213	l l	55	0	8	0	17	0	0	
MILTON MILTON COUNTY	2 27	10 91	542 3,224	8 0	2 0	0 1	26 159	7	186 555	0 0	23 147	4.
RDIN COUNTY	27 1	1 1	5,224 94	0 0	0 50	0	159 6	0	15	0	147/ 0	
LSBORO	0	1	259	0	0	0	51	0	84	0	0	
CKING COUNTY	3	1	144	0	85	11	8 9] 	0	0 0	5 0	
RON DNTON	0 4	1 0	113 133	0 0	29 0	0	9 3	0 2	5 7	0 0	2	
CKSON COUNTY	0	99	179	2	54	2	19	6	34	ö	- Î	
TTERING	1	4	353	0	79	0	3	4	25	1	2	1000-000-000-000 1000-000-000-000 1000-00-00-00-000-0
KEWOOD	2	0	273	0	9	1	5	0	0	0	3	

MUNICIPAL COURTS O.M.V.I. TERMINATIONS (continued) 2000

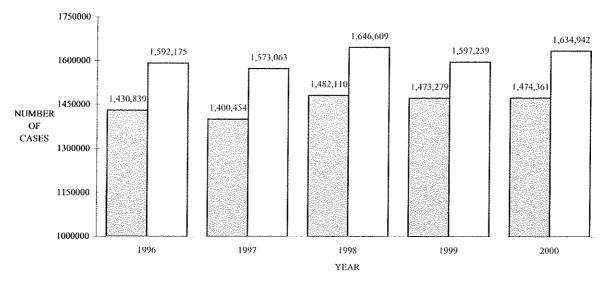
						2000				BANKRUPTC	Ŷ	
	JUR	Y COURT		Y/NO CONTEST GINAL CHARGE	GUILTY/NO CONTEST TO				UNAVAIL- ABILITY	STAY/INTER- LOCUTORY	OTHER TERMIN-	TOTA TERMI
<u>COURT</u>	TRIA		JUDGE						<u>OF PARTY</u>		<u>ATIONS</u>	<u>ATIOI</u>
ANCASTER (Fairfield County)	19	9 30	71 21	2 0	38 1	0 0	3 2	0 1	51 36	0 0	0 1	<u>و</u> 3
EBANON LICKING COUNTY	4 9) 69	15 77	6 0	41 21	1 6	5		29 101	0 0	0 10	2 1,0
IMA ORAIN	1 0) 2	98 26	90	134 14	0 0	-14 1-	4 3	0	0 0	104 0	1,3 3
YNDHURST MADISON COUNTY	3		32 20'	90	0 74	0 0	2:		11 12	0 0	0 1	3
fansfield farietta farion	3 4 5	1	83 43(42)	0 0	1 49 1	0 0 0		20	87 15	0 0	0 0	1,(5 4
IARION IARYSVILLE IASON	3 3 3	22	42 34(25)	6 0	1 20 54	51 3	3: 1: 3(3 29	11 25 17	0 3 0	16 0 0	5
IASSILLON IAUMEE	3	12	1,03 ⁻ 18.	7 299	145 52	0 0	31 1: -	3 20	34 46	0 0 0	0 0 16	1,5 3
IEDINA IENTOR	3	6	72 10	7 0	0 184	0 0	33	30	30 10	0 0	0 2	7
IIAMI IIAMISBURG	0 0	13	600 380) 1	205 204	0 0	77 19	76	132 58	0 0	109 10	1,1 (
AIDDLETOWN AOUNT VERNON	1 0	18	45: 21	30	83 50	0 0	11	l 1	21 31	0 0	0	5
APOLEON EW PHILADELPHIA	0 6		15 54(a state of states and states	14 15	0 0	{ 25	30	1 69	0 0	0 1	1 7
EWTON FALLS	1 0	2	152 24(6 0	101 122	0 1	33 41	0	9 30	0 0	0 6	3
ORWALK AKWOOD	1 0	0	39(22	2 0	16 9	0 0	(2	. 0	23 1	0 0	2 0	4
BERLIN REGON	0 2 	0	211	i 0	74 35	0	18	0	0 43	0	17	3
TTAWA COUNTY AINESVILLE ARMA	11 0 2	0	221 549	0 0	22 9 76	0 0 27	26 12	0	14 14	0	6 4	3
ERRYSBURG ORTAGE CO KENT	2 0 2	3	455 472 375	. 0	76 15 107	27 0 0	19 4 13	9	26 50 43	0	0 0 0	6 5 5
ORTAGE CO REVT ORTAGE CO RAV. ORTSMOUTH	2 5 3	4	1,030 447	0	293 61	0	76	22	43 116 79	18 0	0	, 1,5 6
OCKY RIVER ANDUSKY	4 0	4	685 415	101	38 59	2 0	9 45	18	61 62	ů 0	0 1	9 6
IAKER HEI GHTS IELBY	0 0	0	167 47	1 0	2 34	-0 -0 0	22 12	0	18 3	0 0	59 0	2
DNEY OUTH EUCLID	1 0		307 35	0	75 8	0 0	23 0	0	13 6	0 0	0 0	4
TEUBENVILLE IRUTHERS	0 0	3	76 61	0	12 38	1 0	1 6	1	0 2	0 0	0 1	1
ÆVANIA FFIN	2 4	2	626 88	0	181 161	0 0	17 9	0	187 3	0 0	0 0	1,0 20
DLEDO DLEDO HOUSING	1 0 0		591 0	0	179 0	2 0	131 0		491 0	0 0	97 0	1,6
PPER SANDUSKY AN WERT COUNTY ANDALIA	0 3 0	2	175 170 654	0	17 33 71	1 5 0	1 12	0	2 5 01	0 0	0 0	2(2.
ERMILION ADSWORTH	0 0 10	3	654 165 203	0	71 70 0	0 2 0	18 3 3	0	91 17 22	0 0 1	0 2 3	8 20 24
ADSWORTH ARREN ASHINGTON CH.	10 1 1	2 7 13	203 498 230	0	0 49 73	0 2	3 31 13	3	22 27 12	0 0	3 0 3	24 6 34
AYNE COUNTY IELOUGHBY	13 2	106	308 704	225	15 8 0	0 0	13 22 2	0	0 0	0 0 0	0 7	
ENIA DUNGSTOWN	1 0	0 0	455 257	0 0 0	121 90	0 0	51 35	0 0	28 42	0 0	4 1	60 42
ANESVILLE TATEWIDE	0	13 991	146	Second state of second second	<u>6</u> 9,249	0	3	0	0	0	0 2,535	75,18
21	220	791	40,248	1,300	7,247	100	3,840	309	7,003	20	2,200	13,18

MUNICIPAL COURTS - O.M.V.I. CASES STATEWIDE NEW CASES FILED AND TOTAL TERMINATIONS COMPARISON 1996 - 2000



■NEW CASES FILED ■TOTAL TERMINATIONS

MUNICIPAL COURTS-OTHER TRAFFIC CASES STATEWIDE NEW CASES FILED AND TOTAL TERMINATIONS COMPARISON 1996-2000



DNEW CASES FILED DTOTAL TERMINATIONS

MUNICIPAL COURTS OTHER TRAFFIC OVERALL CASELOADS 2000

	CASES PENDING	NEW	REACTIVATIONS AND	TOTAL	TOTAL TERMIN-	CLEARANCE	CASES PENDING	CASES PENDING BEYOND TIME
<u>COURT</u>	<u>JANUARY I</u>	<u>FILINGS</u>	<u>TRANSFERS</u>	<u>CASES</u>	<u>ATIONS</u>	<u>RATE</u>	<u>DECEMBER 31</u>	<u>GUIDELINES</u>
AKRON	5,990	35,001	4,805	45,796	36,444	91.6%	9,352	0
ALLIANCE	331	3,393	0 473	3,724	3,549 13,228	104.6% 99.9%	175 353	0
ASHLAND ASHTABULA	342 1,754	12,766 6,310	473 350	13,581 8,414	13,228 6,585	99.9% 98.9%	355 1,829	48
ATHENS COUNTY	255	7,680	435	8,370	8,119	100.0%	251	0
AUGLAIZE COUNTY	447	7,869	58	8,374	8,112	102.3%	262	0
AVON LAKE	49	663	13	725	646	95.6%	79	0
BARBERTON	395	10,118	670	11,183	10,818	100.3%	365	0
BEDFORD	251	10,164	32	10,447	9,960	97.7%	487	0
BELLEFONTAINE	440	9,634	7	10,081	9,759	101.2%	322	0
BELLEVUE	15	2,623	13	2,651	2,613	99.1% 91.6%	38 672	0 0
BEREA BOWLING GREEN	278 441	4,336 9,115	380 33	4,994 9,589	4,322 9,299	101.7%	290	0
BRYAN	526	8,320	488	9,334	9,097	103.3%	237	0
CAMBRIDGE	491	11,568	74	12,133	11,775	101.1%	358	3
CAMPBELL	190	2,124	21	2,335	2,188	102,0%	147	0
CANTON	1,145	17,368	800	19,313	18,562	102.2%	751	0
CELINA	131	5,568	91	5,790	5,667	100.1%	123	6
CHAMPAIGN COUNTY	102	2,637	79	2,818	2,710	99.8%	108	0
CHARDON	222	12,447	433	13,102	12,846	99.7%	256	0 0
CHILLICOTHE CIRCLEVILLE	1,544 430	10,780 9,730	1,059 757	13,383 10,917	12,971 10,376	109.6% 98.9%	412 541	0
CLARK COUNTY	430 532	9,730	737 598	17,598	10,378	101.4%	286	1
CLERMONT COUNTY	480	22,992	5,502	28,974	28,261	99.2%	713	3.
CLEVELAND	39,891	123,801	17,623	181,315	167,177	118.2%	14,138	3
CLEVELAND HEIGHTS	368	16,603	3,991	20,962	20,245	98.3%	717	0
CLEVELAND HOUSING	0	0	0	0	0		0	0
CLINTON COUNTY	1,642	13,744	0	15,386	13,805	100.4%	1,581	0
CONNEAUT	37	3,285	142	3,464	3,413	99.6%	51	0
COSHOCTON	47	2,932	57	3,036	3,003	100.5%	33 379	0 0
CRAWFORD COUNTY CUYAHOGA FALLS	457 1,660	10,347 18,727	11 197	10,815 20,584	10,436 19,437	100.8%	379 1,147	0
DAYTON	723	22,037	4,813	20,584	26,993	102.778	580	Ö
DEFIANCE	177	7,819	966	8,962	8,797	100.1%	165	0
DELAWARE	786	18,996	1,358	21,140	20,494	100.7%	646	1
EAST CLEVELAND	1,367	7,387	421	9,175	8,804	112.8%	371	0
EAST LIVERPOOL	269	2,079	5	2,353	2,149	103.1%	204	0
EATON	1,325	10,574	244	12,143	10,413	96.3%	1,730	0 National Association
ELYRIA	993	12,997	657	14,647	13,784	101.0%	863	0
EUCLID FAIRBORN	155	7,685	0	7,840	7,651	99.6% 101.0%	189 418	0
FAIRFIELD	579 536	15,665 5,779	882 147	17,126 6,462	6,186	104.4%	276	1 12
FINDLAY	575	15,650	599	16,824	16,400	100.9%	424	Ĩ
FOSTORIA	64	1,678	69	1,811	1,726	98.8%	85	3
FRANKLIN	46	5,617	655	6,318	5,903	94.1%	415	4
FRANKLIN COUNTY	8,845	111,744	25,685	146,274	138,862	101.0%	7,412	2,193
FRANKLIN CO. ENVIRO.	113	1,919	553	2,585	2,525	102.1%	60	0
FREMONT	140	4,521	179	4,840	4,677	99.5%	163	1
GALLIPOLIS CAREVELD UCICUTS	448	6,229	763 565	7,440 8 246	7,058 7,926	100.9% 101.4%	382 320	0 0
GARFIELD HEIGHTS GIRARD	428 463	7,253 7,580	700	8,246 8,743	8,407	101.4%	336	0
HAMILTON	403 303	10,568	2,281	13,152	12,757	99.3%	395	0
HAMILTON COUNTY	4,429	132,406	13,670	150,505	143,651	98.3%	6,854	Ŏ
HARDIN COUNTY	81	2,890	165	3,136	3,054	100.0%	82	0
HILLSBORO	114	4,773	96	4,983	4,905	100.7%	78	0
HOCKING COUNTY	750	4,508	135	5,393	4,253	91.6%	1,140	685
HURON	136	2,810	3	2,949	2,877	102.3%	72	j,
IRONTON	380	4,923	78	5,381	4,977	99.5%	404	42
JACKSON COUNTY	366	8,208	777 720	9,351	8,457	94.1% 100.2%	894 335	130 0
KETTERING	372 249	15,015 6,989	720 40	16,107 7,278	15,772	100.2%		0

MUNICIPAL COURTS OTHER TRAFFIC OVERALL CASELOADS (continued) 2000

COURT	CASES PENDING JANUARY I	NEW FILINGS	REACTIVATIONS AND TRANSFERS	TOTAL CASES	TOTAL TERMIN- ATIONS	CLEARANCE RATE	CASES PENDING DECEMBER 31	CASES PENDINO BEYOND TIME GUIDELINES
						100.2%		<u>001012111123</u> 1
LANCASTER (Fairfield County) LAWRENCE COUNTY	576 300	13,898 5,715	693 274	15,167 6,289	14,614 6,047	100.2%	553 242	12
LEBANON	416	5,890	2 4	6,330	5,791	97.9%	539	151
LICKING COUNTY	640	16,031	139	16,810	16,370	101.2%	440	0
LIMA	1,431	14,513	270	16,214	14,983	101.4%	1,231	46
LORAIN	2,423	5,559	2	7,984	5,795	104.2%	2,189	0
LYNDHURST	93	15,547	554	16,194	16,007	99.4%	187	11
MADISON COUNTY	517	11,318	614	12,449	11,964	100.3%	485	2
MANSFIELD	778	16,756	234	17,768	16,811	98.9%	957	0
MARIETTA	1,656	11,977	17	13,650	12,752	106.3%	898	10
MARION	829	11,383	472	12,684	12,194	102.9%	490	0
MARYSVILLE	813	10,866	400	12,079	11,513	102.2%	566	0
MASON	278	6,630	31	6,939	6,662	100.0%	277	0
MASSILLON	704	11,949	323	12,976	12,607	102.7%	369	1
MAUMEE	1,042	12,761	926	14,729	13,931	101.8%	798	1
MEDINA	908 146	16,341	547	17,796	16,922	100.2%	874 141	79 0
MENTOR MIAMI	146 1,436	6,467 17,161	211 1,050	6,824 19,647	6,683 18,340	100.1%	141	0
MIAMISBURG	1,450 706	8,100	411	19,047 9,217	8,805	100.7%	412	2
MIDDLETOWN	132	6,651	317	7,100	6,992	100.3%	108	õ
MOUNT VERNON	416	6,493	4	6,913	6,546	100.8%	367	1
NAPOLEON	189	5,126	0	5,315	5,098	99,5%	217	0
NEW PHILADELPHIA	895	9,416	639	10,950	10,289	102.3%	661	6
NEWTON FALLS	628	6,050	158	6,836	6,360	102.4%	476	0
NILES	137	1,965	189	2,291	2,111	98.0%	180	3
NORWALK	389	14,118	434	14,941	14,620	100,5%	321	0
DAKWOOD	295	2,837	0	3,132	2,694	95.0%	438	0
OBERLIN	1,103	6,753	3	7,859	6,888	102.0%	971	0
DREGON	135	3,805	405	4,345	4,235	100.6%	110	0
OTTAWA COUNTY	520	5,667	117	6,304	5,900	102.0%	404	1
PAINESVILLE	269	10,135	293	10,697	10,420	99.9%	277	0 0
PARMA PERRYSBURG	2,073 481	15,314 8,782	133 141	-17,520 9,404	15,135 9,059	98.0% 101.5%	2,385 345	0
PORTAGE CO KENT	414	5,086	251	5,751	5,328	99.8%	423	50
PORTAGE CO RAV.	2,001	26,181	541	28,723	27,133	101.5%	1,590	121
PORTSMOUTH	357	8,496	700	9,553	8,209	89.3%	1,344	87
ROCKY RIVER	575	29,298	996	30,869	29,873	98.6%	996	5
SANDUSKY	886	6,298	340	7,524	6,461	97.3%	1,063	0
SHAKER HEIGHTS	1,199	10,334	2,098	13,631	11,942	96.1%	1,689	0
SHELBY	48	1,370	0	1,418	1,354	98.8%	64	9
SIDNEY	331	9,019	317	9,667	9,278	99.4%	389	0
SOUTH EUCLID	184	3,135	184	3,503	3,329	100.3%	174	2
STEUBENVILLE	158	1,109	2	1,269	1,129	101.6%	140	0
STRUTHERS SYLVANIA	755 365	1,958 10,753	2 1,209	2,715 12,327	1,911	97.5% 99.8%	804 394	542 0
TIFFIN	102	3,885	33	4,020	11,933 3,874	99.8% 98,9%	146	0
TOLEDO	4,507	39,802	14,569	4,020 58,878	5,874 55,826	102.7%	140 3,052	0
OLEDO HOUSING	4,307	33,802 0	14,009	J6,676 0	0	152.770	3,052	Ő
JPPER SANDUSKY	361	9,943	257	10,561	10,183	99.8%	378	0
AN WERT COUNTY	310	7,242	21	7,573	7,422	102.2%	151	Ō
/ANDALIA	702	15,803	1,955	18,460	17,957	101.1%	503	0
/ERMILION	99	2,770	417	3,286	3,201	100.4%	85	2
VADSWORTH	349	7,792	367	8,508	8,112	99.4%	396	0
VARREN	1,027	6,527	489	8,043	7,546	107.6%	497	55
VASHINGTON C.H.	251	5,175	384	5,810	5,638	101.4%	172	0
VAYNE COUNTY	618	15,596	33	16,247	15,835	101.3%	412	0
VILLOUGHBY	772 506	10,966	33 200	11,771	10,950	99.6%	821 610	0
(ENIA	506	11,013	602	12,121 8,492	11,608 6,238	99,9% 93.3%	513 2,254	27 0
OUNCETOWN								11
OUNGSTOWN	1,805 22	5,896 1,528	791 0	1,550	1,521	99,5%	2,234	Ő

MUNICIPAL COURTS OTHER TRAFFIC TERMINATIONS 2000

						2000				BANKRUPTCY			
			GUILTY/N	O CONTEST	GUILTY/NO	DISMISSAL:	OTHER	VIOLA-	TRANS-	UNAVAIL-	STAY/INTER		
20175	JURY	COURT		AL CHARGE	CONTEST TO		DISMIS-	TIONS	FERRED	ABILITY	LOCUTORY	TERMIN-	
<u>COURT</u>	<u>TRIAL</u>	<u>TRIAL</u>	<u>JUDGE</u>	<u>MAGISTRATE</u>		<u>SPEEDY TRIAL</u>	<u>SALS</u>	<u>BUREAU</u>	<u>OUT</u>	<u>OF PARTY</u>	<u>APPEAL</u>	<u>ATIONS</u>	
AKRON	- 3 ^	37	2,446	9,418	1,298	0	1,203	19,436	405	1,477	0	721	
ALLIANCE ASHLAND	2 3	58 81	1,296 3,129	0 0	99 39	0 0	71 101	1,966 9,308	2 0	0 567	0	55 0	
ASHTABULA	2	27	1,773	0	128	0	260	2,343	0 32	285	0 0	1,735	
ATHENS COUNTY	Ő	303	1,011	Ő	128	Ő	217	5,878	0	480	Ő	102	
AUGLAIZE COUNTY	2000-0000]	41	738	0	110	0	89	6,377	0	613	0	143	
AVON LAKE	0	30	282	0	53	3	31	223	7	12	0	5	
BARBERTON	5	75	3,532	0	172	3	166	6,011	45	808	0	I	
BEDFORD	19	436	2,357	19	100	0	796	3,704	9	888	0	1,632	
BELLEFONTAINE	0	51	1,195	0	8	0	59	8,043	0	403	0	0	
BELLEVUE	0	7	590	0	10	10	65	1,876	0	52	0	3	
BEREA BOWLING GREEN	0 0	70 10	1,306 646	1 875	57 185	0 0	270 391	2,405 6,979	13 8	180 205	0	20 0	
BRYAN	0 0	46	890	cro 0	100 4	0	391 87	0,979 7,190	• 0	205 709	0	0 171	
CAMBRIDGE	1	268	671	344	51	Ő	121	7,790	Ő	2,473	0	56	
CAMPBELL	2 2	0	739	0	149	3	75	1,189	0 0	2	0	29	
CANTON	0	71	4,001	6,119	199	1	458	6,514	0	1,198	0	i se se se se se se se se se se se se se	
CELINA	0	39	1,744	0	11	0	26	3,711	7	129	0	0	
CHAMPAIGN COUNTY	1	77	663	0	25	0	88	1,731	0	124	0	n (
CHARDON	3	192	2,637	0	47	5	89	9,393	28	348	0	104	
CHILLICOTHE CIRCLEVILLE	0	124 117	975 1,229	0 0	11 73	1 2	673 183	10,127	0	1,060 1,120	0. 0	0	
CLARK COUNTY	7 0	77	890	3,820	275 275	0	658	7,645 7,288	0	4,146	0	158	
CLERMONT COUNTY	0	98	3,256	5, 020 0	305	47	474	18,292	19	-,1-0 5,768	9 1	1	
CLEVELAND	I	538	29,510	34,934	3,958	20	31,073	30,089	116	36,911	Ō	27	
CLEVELAND HEIGHTS	2	576	567	1,719	27	0	161	14,968	0	2,224	0	1	
CLEVELAND HOUSING	0	0	0	0	0	0	0	0	0	0	0	0	
CLINTON COUNTY	0	107	1,150	0	81	0	184	7,767	30	4,485	0	1	
CONNEAUT	0	0	503	0	25	0	33	2,648		203	0	0	
COSHOCTON CRAWFORD COUNTY	1 8	28 53	441 695	0	5 64	0 7	32 94	2,386 8,928	1 0	108 581	0 0	I 0	
CUYAHOGA FALLS	o 0	251	-095 998	6 4,770	867	9	501	11,742	0 0	255	्र 0	44	
DAYTON	Ő	56	2,436	7,268	757	17	927	9.825	277	5,293	Ő	137	
DEFIANCE	2 2	57	1,426	0	42	0	117	5,955	0	1,196	0	2 -	
DELAWARE	1	201	747	882	10	0	638	16,346	0	1,646	0	23	
EAST CLEVELAND	1	632	2,072	2,516	18	3	481	2,374	0	568	0	139	
EAST LIVERPOOL	3	24	556	0	30	38	47	1,174	6	0	0	271	
EATON	I	16 F0	750	0	202	0	125	8,053	2 2003-201	1,262	0	2	
ELYRIA EUCLID	0 2	59 57	2,182 3,337	526 0	341 11	1	270 66	9,382 4,178	12 0	973 0	0	38	
FAIRBORN	0	49	1,823	1,166	134	0	281	4,178	0	1,069	1	í	
FAIRFIELD	99999 9 999 [4i	1,999	5,00 0	201	0	201 241	3,207	16	227	0	253	
FINDLAY	1	39	1,485	0	60	5	233	6,082	43	577	0	7,875	
FOSTORIA	1	21	355	0	28	0	45	1,181	1	93	0	1	
FRANKLIN	ଁ	41	1,398	0	78	0	108	23	22	4,227	0	6	
FRANKLIN COUNTY	22	195	8,157	11,008	5,710	3 30% 20% 20% 20% 20% 20% 20% 20% 20% 20% 2	8,723	73,962	55	29,523	0	1,504	
FRANKLIN CO. ENVIRO. FREMONT	0	4 9	490 752	0	41	0	136	1,261	0	531	0	62	
GALLIPOLIS	0	38	1,021	0	2 130	9 1	110 378	3,533 4,450	10 5	246 1,035	1 0	5	
GARFIELD HEIGHTS	13	98 92	2,654	0 170	150 278	11	370 327	3,415	7 7	955	0	⊴::::::::::::::::::::::::::::::::::::	
GIRARD	Ō	13	606	799	348	Ö	480	5,316	, 0	845	Ô	0	
HAMILTON	I	151	2,381	2,587	9	1	271	4,735	11	2,555	0	55	
HAMILTON COUNTY	1	1,121	14,555	16,895	0	0	4,875	77,148	0	27,635	0	1,421	
HARDIN COUNTY	0	20	405	0	75	0	33	2,338	0	183	0	0	
HILLSBORO	0	14	1,140	0	0	0	92	3,406	0	253	0	0	
HOCKING COUNTY	2 ••••••	4 **********	256	0 2015 - 2016 - 2016 - 2016 - 2016 - 2016 - 2016 - 2016 - 2016 - 2016 - 2016 - 2016 - 2016 - 2016 - 2016 - 2016	79 27	39	30	3,759	1	0	0	83	
HURON IRONTON	2 2	34	268 248	0 642	27	0 2	53	2,237	2 1	255	0	0	
JACKSON COUNTY	3 4	2 163	248 1,006	643 2	9 68	2 8	182 105	3,708 6,478	1 10	179 607	0 0	0 6	
KETTERING	886. 4 -88 0	214	2,738	2 0	-08 266	0 0	115	0,478 11,693	10 15	607 720	0 0	0. 11	
LAKEWOOD	0	230	1,548	0	128	8	160	- 4,614	3	0	0	421	
	an an an an an an an an an an an an an a	an an the state of		an an ta' is ta Antina Malantin	an an an an an an an an an an an an an a		and Person Media A	an an MAR AR		49699400000000 00000000 00000	an an an an an an an an an an an an an a	, en destatat juna dest	

MUNICIPAL COURTS OTHER TRAFFIC TERMINATIONS (continued) 2000

COURT	JUR TRIA			NO CONTEST NAL CHARGE MAGISTRATE	GUILTY/NO CONTEST TO REDUCED	DISMISSAL: LACK OF SPEEDY TRIAL	OTHER DISMIS- SALS	VIOLA- TIONS BUREAU	TRANS- FERRED OUT	UNAVAIL- ABILITY OF PARTY	BANKRUPTCY STAY / INTER- LOCUTORY APPEAL	OTHER TERMIN ATIONS
LANCASTER (Fairfield County)			1,579	0	157	0	233	11,648	8		0	1
LAWRENCE COUNTY	21	the second second second second	540	289		Ő	102	4,121	24	and share an an an arrest state of the second states of the second states of the second states of the second st	Ő	i a chi
LEBANON	oceana 2	selected and the second s	1,034	1	94	0	87	4,054	3	and the second second second second	0	1994) (AMERICAN BUDAN
LICKING COUNTY	ા	201	1,528	0	9	12	133	12,875	0	1,600	0	
LIMA	0) 55	1,537	923	162	0	895	10,516	42	0	0	853
LORAIN	0) 57	4,616	0	41	0	70	1,010	0	1	0	(
LYNDHURST	0		4,048	0	0	0	190	10,904	0	contract contract de la contraction de	0) (היול הייז הערייהייטי
MADISON COUNTY	0	de maner medre grupper en jeder	850	0	188	0	108	9,723	0	er den e ser desemble e	0	(
MANSFIELD	2 	constant in and a second second	1,201	1,195	31 	0	277	13,554	8	375	0 0	12:
MARIETTA MARION	0 2	current of the second of the second	1,048 2,344	0 0	12 50	0 0	75 220	10,334 8,794	0	1,150	0 0	
MARYSVILLE	2		2,344	27	14	2	220	9,527	78	550	0	
MASON	6 0	er verse versen de de des	1,212		54	8	110	4,860	4	298	0	8,00,000,000,000 (
MASSILLON	Ĩ	17	624	1,753	348	õ	95	9,413	29	326	Ő	
MAUMEE	0	and require the second	1,719	0	245	0	169	10,347	0	1,172	0	252
MEDINA	1	173	1,351	1,702	299	3	365	12,389	0	635	2	2
MENTOR	1	19	1,193	0	162	1	93	4,961	1	240	0	12
MIAMI	0	en esternik entersternes	1,154	1,419	709	0	515	13,157	8	1,191	0	82
MIAMISBURG	0	and the second second second	1,197	769	388	0	325	5,216	0	620	0	270
MIDDLETOWN	0	sur energia e destructores d	2,328	0	249	0	135	3,832	0	335	0	S
MOUNT VERNON	0	e e e a la caracteria de la c	666 879	0	22 55	0 3	117	5,466	0	197 157	0 0	1
NAPOLEON NEW PHILADELPHIA	0 0	an an an an an an an an an an an an an a	641	0 744	5 5	3	42 196	3,921 7,950	0 7	157 570	U 1	95
NEW THIEADLEITHA	Ő	a na ann an tha an ta bhairt	2,416	0	255	0	130	3,506	<u></u>	and a set in second states	0	0
NILES	0	er and an and a second second second	562	0	30	5	106	1,153	v 1	240	0	9
NORWALK	0	and the management of the second	1,058	0	140	0	16	12,656	6	537	0	2
OAKWOOD	0	6	559	0	99	0	73	1,939	0	18	0	0
OBERLIN	0	14	1,454	0	173	0	140	4,794	0	264	0	49
OREGON	0	and the second second second	1,991	0	156	4	111	1,430	0	523	0	0
OTTAWA COUNTY	3	a na na haran a sa	707	0	42	0	240	4,523	0	288	0	33
PAINESVILLE	1 ::::::::::::::::::::::::::::::::::::	4	1,728	406	7	0	286	7,658	3	324	0	3 2000-000
PARMA PERRYSBURG	1 2	28 53	1,115	3,405 0	537 106	119 0	463 31	9,021 6,430	0 73	263 913	0 0	183 0
PORTAGE CO KENT	4 1939	55 19	1,451 552	720	426	U L	143	3,232	22	913 207	0	5
PORTAGE CO RAV.	5 (1995) 5	and managements	1,297	1,551	1,242	11	492	21,934	67	207 488	5	0
PORTSMOUTH	ĺ	المرتب والمراجع والمراجع	931	0	<u>11</u>	2	220	6,315	10	694	0 0	13
ROCKY RIVER	0	89	1,656	4,298	415	3	488	21,339	15	1,569	0	1
SANDUSKY	1	69	2,119	0	33	4	306	3,522	0	401	0	6
SHAKER HEIGHTS	0	to concern a strain and strait	1,663	2,907	14	0	170	4,868	0	1,246	0	958
SHELBY	0	a server an anna deresa	249	0	53	1	13	1,006		31	0	0
SIDNEY	0	52	964	0	162	0	158	7,382	0	557	3 No. 100 (100 (200-00))	0
SOUTH EUCLID STEUBENVILLE	0	and the second second second second second second second second second second second second second second second	1,264	0	123	0	75	1,508	2 1	292	0	0
STEUBENVILLE	0 3	32 30	415 655	0	52 223	0	59 46	566 865	3 5	0 8	0 0	2 75
STRUTHERS SYLVANIA	्राद्ध ः 4		2,038	0 0	225 682	1 0	40 380		84500000 0	1,535	0 0	ev: 0
TIFFIN	5	61	593	Ő	71	0	81	3,004	15	44	0	0
TOLEDO	0	45	5,763	5,676	2,607	55	4,871	18,648	0	17,345	0	816
TOLEDO HOUSING	0	and the second s	0	0	0	0	0	0	0	0	0	0
UPPER SANDUSKY	0	A second second second second	815	0	4	2	57	8,821	0	404	0	0
VAN WERT COUNTY	9	18	676	1	72	27	156	6,150	0	12	0	301
VANDALIA	0	72	5,168	0	441	0 Manager and a state of the state of the state of the state of the state of the state of the state of the state of the	397	9,723	0	2,156	0	0
VERMILION	0	conference of the sector of th	1,126	0	103	1	52	1,393	0	488	0	6
WADSWORTH	0 من	75 30	1,016	0	145	0	118	6,021	0	528	2	207
WARREN WASHINGTON C.H.	0 0	38 42	2,117 602	0 3	58 34	0 9	411	4,487	9	426	0	0 1
WASHINGTON C.H. WAYNE COUNTY	0	42 336	802 803	ء 1,356	54 5	9	72 198	4,414 12,837	0	461 293	0 0	-
WILLOUGHBY	60000 0		3,228	1,550 0	0	0 0	223	7,403	6 6	293 13	0	60
XENIA	12	67	3,319	Š	333	ů	173	6,918	ŏ	760	ı 1	20
YOUNGSTOWN	ология 0	7	3,190	480	605	o antes e construction de la construcción 0	690	0	0	1,266	0	0
ZANESVILLE	0	53	498	0	41	0	25	904	0	0	0	0
121	202	11,396	220,599	136,117	30,441	534	74,853	938,174	1,672	199,013	17	21,924

MUNICIPAL COURTS PERSONAL INJURY AND PROPERTY DAMAGE OVERALL CASELOADS 2000

	CASES PENDING	NEW	REACTIVATI AND	TOTAI		- CLEARANCE		CASES PENDING BEYOND TIME
<u>COURT</u>	JANUARY I	<u>FILINGS</u>					<u>DECEMBER 31</u> 124	<u>GUIDELINES</u>
AKRON ALLIANCE	149 27	383 56	27 0	egue e regen di e regenti da degli da	~~~~~~~~~~~~~~~~~~~~~~~~~~~~~~~~~~~~~~		124	0 0
ASHLAND	-17 -17 25	27	0 5		4 2	9 107.4%	15 32	0
ATHENS COUNTY AUGLAIZE COUNTY	21 21 23		1 0		6 4	7 134.3%	 9 10	0
AVON LAKE	3		0			9 112.5%	2	0
BARBERTON	33	67	1	10			21	0
BEDFORD BELLEFONTAINE	15 16	103 44	0 0	111 60	전에 가장 물건이 가락하는 것이 없는 것이다.	en en en en en en en en en en en en en e	21 17	0 0
BELLEVUE	4		0				8	0
BEREA	6		4	38			21	0
BOWLING GREEN BRYAN	42 18	51 37	3	9(5(an fan de state an fan de fan de state	in the first state of the state	23 18	0 0
CAMBRIDGE	14	24	0	31			6	Ő
CAMPBELL	4	10	0	14		8 80.0%	6	0
CANTON CELINA	294 6	288 12	2	584 2(아님은 아이들이 가지 않는 아이들이 아이들이 아이들이 가지 않는 것이 가지 않는 것이 가지 않는 것이 가지 않는 것이 같이 가지 않는 것이 같이 가지 않는 것이 같이 있다. 아이들이 가지 않는 것이 가 있는 것이 없는 것이 같이 있다. 나는 것이 같이 있는 것이 없는 는 것이 않는 것이 않는 것이 없는 것이 않은 것이 않는 것이 않는 것이 않는 것이 않는 것이 않는 것이 않는 것이 않는 것이 않는 것이 않는 것이 않는 것이 않는 것이 않는 않는 것이 없는 것이 없는 것이 없는 것이 없 않는 것이 않 것이 않는 것이 않이	73 4	0 0
CHAMPAIGN COUNTY	12	23	0	35	; 1	9 82.6%	16	0
CHARDON	19	38	4	61			12	0
CHILLICOTHE	32 22	10 36	1 4	43 62	en en la la compañía de la compañía de la compañía de la compañía de la compañía de la compañía de la compañía	en en en en en en en en en en en en en e	0 22	0 0
CLARK COUNTY	135	223	0	358			120	0
CLERMONT COUNTY	19	29	6	54			15	0
CLEVELAND CLEVELAND HEIGHTS	445 27	1,172 72	129 1	1,746	てんしょうしょう ひんしょう れんしょう		330 35	0
CLEVELAND HOUSING	0	0	0	C			-0	0
CLINTON COUNTY	11 Antonio de la comercia	48	0	59			14	0
CONNEAUT COSHOCTON	2 4	4 29	0 2	6 35	en a a a construction de construction d	요즘 가장 수가 제 이상 것이 모든 것은 것은 것이 같아요. 것은 것이 것	9 1	0 0
CRAWFORD COUNTY CUYAHOGA FALLS	2 128	33 167	0 9	35 304	2:	5 75.8%	10 125	0
DAYTON	800	492	6	1,298	ومحروفة المحرفة والمحروق والمراجع والمحرفة والمحرفة والمحرفة والمحرفة والمحرفة والمحرفة والمحرفة والمحرفة والم		868	0
DEFIANCE DELAWARE	23 27	40 65	0 1	63 93			9 28	0
EAST CLEVELAND	1	0 1	0	1 • • • • • • • • • • • • • • • • • • •]	100.0%	0	0
EAST LIVERPOOL EATON	6 2	13 7	0 0	19 9			6 2	0 0
ELYRIA	132	182	7	321	an an an an an an an an an an an an an a	yeren lande en en en en en en en en en en en en en	122	0
EUCLID FAIRBORN	19 28	37 64	0 4	56 96			18 33	0 0
FAIRFIELD	41	39	0	80	51	130.8%	29	0
FINDLAY FOSTORIA	1	0 21	0	1 33		그는 말 물건을 가지 않는 것을 가지 않는 것을 하는 것을 하는 것을 하는 것을 가지 않는 것을 가지 않는 것을 가지 않는 것을 가지 않는 것을 하는 것을 가지 않는 것을 하는 것을 가지 않는 것을 가 없다. 나는 것을 가 있는 것을 가 없다. 나는 것을 가 있는 것을 가 없다. 나는 것을 가 없는 것을 가 없다. 나는 것을 것을 수 없다. 나는 것을 것을 수 없다. 나는 것을 것을 수 없다. 나는 것을 것을 수 없다. 나는 것을 것을 것을 수 없다. 나는 것을 것을 것을 수 없다. 나는 것을 것을 것을 것을 수 없다. 나는 것을 것을 것을 것을 것을 수 없다. 나는 것을 것을 것을 것을 수 없다. 나는 것을 것을 것을 것을 것을 것을 것을 것을 것을 것을 것을 것을 것을	0 7	0 0
FOSTORIA	12	38	0	53 57			24	0
FRANKLIN COUNTY	1,125	2,264	63	3,452	2,309	99.2%	1,143	5
FRANKLIN CO. ENVIRO. FREMONT	0 12	0 47	0	0 61	~~ 이상 제품은 것이 아파 가 가 가 가 가 가 가 가 가 가 가 가 가 가 가 가 가 가		0 11	0 0
GALLIPOLIS	0	0	Ō	0			0	ŏ
GARFIELD HEIGHTS	37	65	3 2000 - 100 - 100 - 100 - 100 - 100 - 100 - 100 - 100 - 100 - 100 - 100 - 100 - 100 - 100 - 100 - 100 - 100 - 100	105			33	0
GIRARD HAMILTON	9- 79	36 115	0 13	45 207			11 73	1 0
HAMILTON COUNTY	570	1,756	129	2,455	1,661	88.1%	794	0
HARDIN COUNTY HILLSBORO	8 0	17 0	2 0	27 0			8 0	0 0
HILLSBORD HOCKING COUNTY	U 9	0 13	۷۵ ا	0 23	요즘 사고의 영화 전문에 전문에 전문에 주셨다.		0 8	0
HURON	3 7	5	0	8	6	120.0%	2	0
IRONTON JACKSON COUNTY	7 50	31 39	0	38 90			15 15	0 0
KETTERING	36 36	85	3	90 124	an an an an tha an an an an an an an an an an an an an	"最后,我们就是你能吃了,我们就能能好了。"他们的时候,我们就能能	39	0
LAKEWOOD	36	37	0	73			41	0

MUNICIPAL COURTS PERSONAL INJURY AND PROPERTY DAMAGE OVERALL CASELOADS (continued) 2000

	CASES PENDING	NEW	REACTIVATIONS AND	TOTAL	TOTAL TERMIN-	CLEARANCE	CASES PENDING	CASES PENI BEYOND TI
COURT	JANUARY I	<u>FILINGS</u>	TRANSFERS	<u>CASES</u>	<u>ATIONS</u>	<u>RATE</u>	<u>DECEMBER 31</u>	<u>GUIDELIN</u>
LANCASTER (Fairfield County		129	10	182	123	88.5%	59	0
LAWRENCE COUNTY	27 10	21 24	3	51 35	44	183.3%	7	0
JCKING COUNTY	85	24 143	1 0	35 228	22 153	88.0% 107.0%	13 75	0
LIMA	88	152	10	250	153	94.4%	97	0
ORAIN	31	88	- 13	132	114	112.9%	18	0
LYNDHURST MADISON COUNTY	6 17	41 19	0 2	47 38	48 28	117.1% 133.3%	-1 10	0
MANSFIELD	52	124	0	176	134	108.1%	42	0 0
IARIETTA	0	0	0	0	0		0	0
ARION	40	90	0	130	96	106.7%	34	0
IARYSVILLE IASON	10 9	6 21	0 0	16 30	15 14	250.0% 66.7%	1 16	0
ASSILLON	67	134	8	209	122	85,9%	87	1 0
(AUMEE	20	35	0	55	40	114.3%	15	0
IEDINA IEDINA	22	66	2	.90	62	91.2%	28	0
1ENTOR 11AMI	8 92	27 68	1 18	36 178	28 73	100.0% 84.9%	8	0
IIAMISBURG	23		ده ا	178	73 61	84.9% 67.8%	105 52	0
IIDDLETOWN	68	144	2	214	151	103.4%	63	Ő
OUNT VERNON	23	28	0	51	45	160.7%	6	0 10 10
APOLEON EW PHILADELPHIA	13 22	20 36	0 2	33 60	25 40	125.0% 105.3%	8	0
EWTON FALLS	5		2	00 24	40 15	78.9%	20 9	0
ILES	33	46	arranta a construction de la const L	80	15 61	129.8%	19	0
ORWALK	12	40		53	43	104.9%	10	0
AKWOOD BERLIN	0	0	0	0 2010-00-00-00-00-00-00-00-00-00-00-00-00-	0	-	0	0
REGON	8 4	23 14	0 0	31 18	23 15	100.0% 107.1%	8	0
FTAWA COUNTY	6	24	20	50	41	93.2%	9	ů.
AINESVILLE	31	55	10	96	69	106.2%	27	0
ARMA ERRYSBURG	23	136	42	201	171	96.1%	30	0
ORTAGE COUNTY-KENT	40 29	43 30	0	83 60	64 45	148.8% 145.2%	19 15	0
DRTAGE COUNTY-RAV.	21	37	1	59	49 49	145.2%	10 10	1 0
DRTSMOUTH	84	62	 <i>1</i> 	153	81	117.4%	72	2
OCKY RIVER	24	45	1	70	55	119.6%	15	0
NDUSKY IAKER HEIGHTS	55 31	77 35	0 0	132 66	101 = 52	131.2% 148.6%	31 14	0
IELBY	0	0	0	во 0	52 0	140.U%	14 0	0
DNEY	11	27	0	38	26	96.3%	12	0
UTHEUCLID	8	16	2	26	20	111.1%	6	0
EUBENVILLE RUTHERS	4	0 18	0 0	4 23	0 11	0.0% 61,1%	4 12	0
LVANIA	60	10 74	0	23 134	104 104	01,1% 140.5%	12 30	2 0
FRIN	9	22	2	33	27	112.5%	6	0
DLEDO	711	1,246	249	2,206	1,463	97.9%	743	0
DEEDO HOUSING PER SANDUSKY	141 4	450 4	93 0	684 8	375	69.1%	309	0
N WERT COUNTY	4 2	4 13	0	8 15	7 4	175.0% 30.8%	1 11	0 1
NDALIA	30	85	lesson l	116	78	90.7%	38	0
RMILION	2	14	0	16	11	78.6%	5	0
ADSWORTH ARREN	7 99	21 136	0	28 221	20 170	95.2%	8	0
ARKEN ASHINGTON CH.	- 99 12	126 31	6 0	231 43	170 31	128.8% 100.0%	61 12	3 0
AYNE COUNTY	73	37	Ő		32	86.5%	78	14
ILLOUGHBY	19	93	11	123	90	86.5%	33	0
NIA DUNGSTOWN	19	34	13	66	49	104.3%	17	
NESVILLE	101 17	101 72	0 0	202 89	181 82	179.2% 113.9%	21 7	0
ATEWIDE	7,182	13,319	972	21,473				
	1,102	19,919	912	41,473	14,532	101.7%	6,941	32

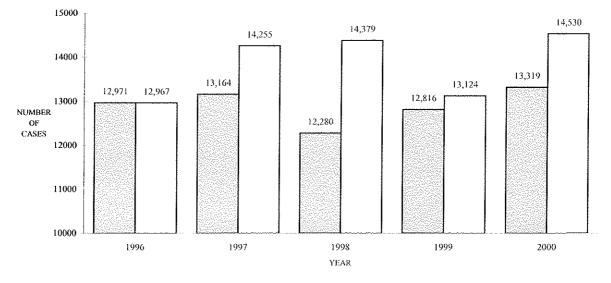
MUNICIPAL COURTS PERSONAL INJURY AND PROPERTY DAMAGE TERMINATIONS 2000

	JURY	COUR	DEFAU. T HEARIN			NT OTHE					TER- OTHE	
	<u>TRIAL</u>							<u>REFERR</u>				
AKRON ALLIANCE	3 3	1999 (1997) - 1997 (1997) 1997 (1997) - 1997 (1997) 1997 (1997) - 1997 (1997) (1997)	8 26 0 4	en en el esta de la competencia de la c	0 - 1 0	3 11 3 2	ntes for deservables de la) 0	(한 영상에서 여름을 가지 않는 것을 수 없다.	9 1. D	1 68
ASHLAND ASHTABULA	0 0		0 1 0 2	3	0 0	0 1 0 1	3 4		(다 이 방법은 것 같은 것은 것을 많다.) .	0 <u>29</u> 3 43
ATHENS COUNTY AUGLAIZE COUNTY	0 0		0 2 1 1	1	0		5 (760 (1979) (1979) (1979) }) I) I:	5 32
AVON LAKE BARBERTON	0 2		3 4	3 3		0 3	3 (0 2	2 0	стологиялария С	andan (1997-1997-1997))) (5 9 0 80 0 07
BEDFORD BELLEFONTAINE BELLEVUE	1 0 0	(36 031	2	0	3	9 5 8 (4 () 0	0	na anta teran menantas) (2 97) 43) 12
BEREA	0	(0 1		0	0	4 () 0	0) () 2	2 17
BOWLING GREEN BRYAN	1 1		4 4 2 1	7	0	6 2 0 1	8 C) 0	C) () () 73) 38
CAMBRIDGE CAMPBELL CAMPON	0 0	(0	5 5	0		3 0) 0	0		-) 8
CANTON CELINA	5 0			8	0 0		50) 0	0	1999 (999 (999 (999 (999 (999 (999 (999) 16
CHAMPAIGN COUNTY CHARDON	1 0			4 4	0 0	0 1.		0	0	· (49
CHILLICOTHE CIRCLEVILLE	0 0 0	۲. بر ۱	5 20	6	0 0		5 4	0	0	(-) 40
CLARK COUNTY CLERMONT COUNTY CLEVELAND	0 0 7	1(1 35	1 1	8	0	-	9 2	. 0	0 0 0	C		5 39
CLEVELAND CLEVELAND HEIGHTS CLEVELAND HOUSING	0 0	((5 10	6 1	8	1 24	한다. 아이는 아이는 아이 아이 아이가 아이가 아이가 아이가 아이가 아이가 아이가 아이가 아	0	0 0 0	C	0) 65
CLINTON COUNTY CONNEAUT	0))) = = = =) 28	8 (o na provinsi principa O	1 10 0	50	0	0	0	0) 45
COSHOCTON CRAWFORD COUNTY	0 0	C C) 18	8 8	0	0 4 0	e an an an tha an an an an an an an an an an an an an	0	0 0	0	3	26
CUYAHOGA FALLS DAYTON	1 1	8	8 80	6 (a na sa kana na sa kana na sa kana na sa ka	4 3	l 0	0	0 0	0 8	49	179
DEFIANCE DELAWARE	0 0	3	3 24	4 (1 3 4	0 10	an se alteration se particula	3 2		0 0	2	0	54
EAST CLEVELAND EAST LIVERPOOL	0 1	0 1) ()	0 (1 2			1 0	0 0		
EATON ELYRIA	0 0	0 0) ()	- 5	0 1 3 53	2	사람은 아파 영상은 승규는	0 1	0 7	18	199
EUCLID FAIRBORN	0 0	5 0) 39))) { [2]	0	0	0 0	0 	i s	63
FAIRFIELD FINDLAY	0	0 0	l sin t))	2 7	0	0	1 0 0	en an de la desta de la desta de la desta de la desta de la desta de la desta de la desta de la desta de la de		1
FOSTORIA FRANKLIN FRANKLIN COUNTY	0 0 5	1 1 24	오늘 아님아 아무는 것 같아요.) 18		2007년 - 전기 바이지 않는 것	0	0	0 0 0	0 0 22	0	33
FRANKLIN CO. ENVIRO. FREMONT	0 0	24 0 0	C)) ()	0	0	0	0 0	0	0
GALLIPOLIS GARFIELD HEIGHTS	Ŏ I	0 7	C) () () (0	0	ů 0 0	0 1		0
GIRARD HAMILTON	0 0	0 2	89) 	· •) 7 5 24	0	w Februard and ASS in the State of the State	0 0	0 0	a charle and darket to protect their	an an an an an an an an an an an an an a
HAMILTON COUNTY HARDIN COUNTY	1 0	13 1	13	,) () 5	0	0	0 0	0 0	0	19
HILLSBORO HOCKING COUNTY	0 0	0 0	9) () () 6	0	0	0 0	0 0	0	15
HURON IRONTON	0 0	0 0	18	1	() () 4	0	0	0 0	0 0	0	23
JACKSON COUNTY KETTERING LAKEWOOD	0 0 0	0 3 0	53	6	нулуу аларыдан болдон болоо барар 	25	, 1	0 0 0	0 0 0	0 2 0	0	

MUNICIPAL COURTS PERSONAL INJURY AND PROPERTY DAMAGE TERMINATIONS (continued) 2000

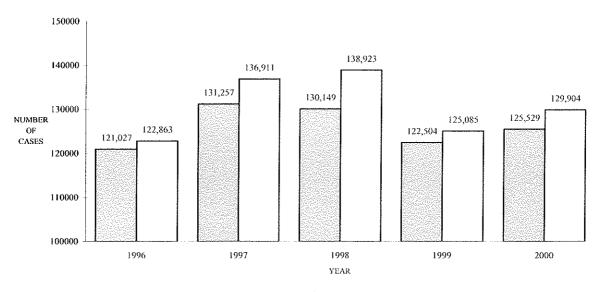
<u>COURT</u>	JURY <u>TRIAL</u>	TRLAL	<u>BY JUDO</u>	/G HEARINC <u>GE MAGISTR</u>	5 BY OF PRO ATE ECUTIO	NT OTHE DS- DISMI <u>DN SALS</u>	S- FERRE S <u>out</u>	ED JUDG <u>Referi</u>	E ABILI R <u>AL OF PAI</u>	TY LOCUT RTY <u>APPE</u>	ORY TERMI <u>11 Ation</u>	N- TERMIN- <u>S ATIONS</u>
LANCASTER (Fairfield County LAWRENCE COUNTY	/) 0 0	12							· · · · · · · · · · · · · · · · · · ·			2 123) 44
LEBANON	1	1 (승규는 동안에서는 소설을 위한 것이다.				en en en en en en en en en en en en en e			1 22
LICKING COUNTY LIMA	0 0	5	비가 아파 아파 아파 아파 아파 아파 아파 아파 아파 아파 아파 아파 아파		ensista propositati anti-			an san di kata sa kata	0 0	Geologic Contraction and the	3 1 2:	7 153 2 153
LORAIN	0	C C			8					0 1) [14
LYNDHURST	0	4								-	·) 48) 28
MADISON COUNTY MANSFIELD	0	2	anasin'ny amin'ny amin'ny fanisa		alerge et en en en en en en en en en en en en en	venen nee benne een	SCOLARSON CALANS	E CONTRACTOR E CONTRACTOR E CONTRACTOR E CONTRACTOR E CONTRACTOR E CONTRACTOR E CONTRACTOR E CONTRACTOR E CONTRA	\$1250 USAANS (CAN)	an an an an an an an an an an an an an a))	
MARIETTA MARION	0 0	0	SANG GANAGANAN MANANG MANANG MANANG MANANG MANANG MANANG MANANG MANANG MANANG MANANG MANANG MANANG MANANG MANA	Confidencial de la compañía de	and and a standard and a standard standard standard standard standard standard standard standard standard stand	le stracture d'action			~~~~~~~~~~~~~~~~~~~~~~~~~~~~~~~~~~~~~~	2010-01000 (1970-903)) () 18) 3 96
MARYSVILLE MASON	0	4		8	0	0	3	0	0	0) () 15) 14
MASSILLON	1	6	et an an an an an an an an an an an an an			0 4		한 같은 것은 것 같은 것 같은 것 같은 것 같은 것 같은 것 같은 것	2월 28일 - 18일 - 18일 - 18일 - 18g - 18g - 18g - 18g - 18g - 18g - 18g - 18g - 18g - 18g - 18g - 18g - 18g - 18g - 18g - 18g br>- 18g - 18	0	방법은 영상은 방송을 가지 않는 것이다.) 122
MAUMEE MEDINA	0 0	0			-	$ \begin{array}{ccc} 1 & 1 \\ 0 & 2 \end{array} $				0 () () 40) 62
MENTOR	1	0) 1:	5	0	0 1	1 1	1	0	0 () () 28
MIAMI MIAMISBURG	0 0	0	997-229 (929) (929) (939) (937-229) (929) (929) (929) (929) (929) (929) (929) (929) (929) (929) (929) (929) (92	na na pana na bana mana mana na bana	3.4000-9.000-900-904-9.0040	0 1	a a a substantia da substan	en en en en en en en en en en en en en e	anese beginterences	0 0 (1 š	영상 영상 영상 영상 이 경기 영상
MIDDLETOWN	0	7	() – 11	1	9 2	2	l La subst	D	0	1	151
MOUNT VERNON NAPOLEON	0 0	0 0				4 1 5			-	0 0 () (
NAPOLEON NEW PHILADELPHIA	0 0			2 2	6	0	9	1 ()	0 () 1	40
NEWTON FALLS NILES	0	4	98.6999-609-609-609	a set a far a sur sa set se sur se		0 0 2	장애 아이지 않는 것이 같이 같이 없다.) (그는 그는 것은 것을 가지 않는 것을 것을 것을 것을 것을 것을 것을 것을 것을 것을 것을 수 없는 것을 것을 것을 수 없는 것을 것을 것을 것을 것을 것을 것을 것을 것을 것을 것을 것을 것을	0 (
NILES NORWALK	1	1 2							-) (0		
OAKWOOD	0	0			0	0 () (0 (0		
OBERLIN OREGON	0 0	1 0			n en	0 i 0 i	a sanga na sa katisi kan		야기 요즘 아파는 것을 알았다.	0 (0 (a chi ang ang ang ang ang ang ang ang ang ang	an sa kana ang ang ang ang ang ang ang ang ang
OTTAWA COUNTY	0	1))	2 2.	3 () ()	5 (WEARSHIELD AND AN AND AN AND AN AN AN AN AN AN AN AN AN AN AN AN AN	41
PAINESVILLE PARMA	0	3				3333 0 2 0) ()		69 171
PERRYSBURG	1	0	30) () 2/	4	7 () () () [1	64
PORTAGE COUNTY-KENT PORTAGE COUNTY-RAV.	2 0	1 2	학생님은 아이가 아이는 아이는 아이는 아이는 아이가 아이가 아이가 아이가 아이가 아이가 아이가 아이가 아이가 아이가	~~~~~~~~~~~~~~~~~~~~~~~~~~~~~~~~~~~~~~~		0 3 18	방송 사람이 사람이 같은 것이 없다.) () (6~~~~~~~~~~~~~~~~~~~~~~~~~~~~~~~~~~~~) 3) 1	10 5	방법 영향 영향 영향 영향 영향
PORTSMOUTH	0	2 14				s 10				,) 1		81
ROCKY RIVER	0	2				2 2.			1 10 111 11 11 11) 1 V	1 0	55 101
SANDUSKY SHAKER HEIGHTS	0 0	14 0	아파는 감독을 하는 것은 것을 가지?	teath reduced a set to be the	proprio de la superio d'Arabero	5 12) 18	in an is a state of the state of the	845,922,020,020,220) ()) 1		101 52
SHELBY	0	0	80203322200222222	and a service state	enner som en en som en som en som en som en som en som en som en som en som en som en som en som en som en som) (filmen an		an an an an an an an an an an an an an a)		nasanista hedenasist.
SIDNEY SOUTH EUCLID	0 0	1	19 11			1 :) •) ())		
STEUBENVILLE	0	0	0) () () () () () () 0	0	0
STRUTHERS SYLVANIA	0 0	0	한 사람은 영화 가지 않는 것 사람이 있다.	en en la presenta de la compañía de la sector de la compañía de la compañía de la compañía de la compañía de l	an tuk makan bakan kukata jurk) 2) 3:	2 (5 (한 산장 안전 감독 가슴 안전 관 것 같은 것 같은 것 같은 것 같은 것 같은 것 같은 것 같은 것	an an an the state of the state) 1) 0	영상은 이상은 아이는 아이는 것을 수가 있다.	
CIFFIN	2	1	13)) (š 2)) 0	3	27
FOLEDO FOLEDO HOUSING	4	19 5				5 408 I 81						1,463 375
UPPER SANDUSKY	1	0	1	() }		1 0	0	engelinen geben bestengeling H) 0	0	7
VAN WERT COUNTY VANDALIA	0 0	0 0	한 것은 여러 같은 것을 같은 것을 같이 많다.		방법은 그 것 그 것, 승규는 것은 것을 알았는 것 같아.) 1) 2(아내는 아내는 아내는 것이 같이 했다.	a da se competente da a de la competencia da se a de la competencia da se a de la competencia da se a de la com			n an	entern ander werden verseen.
VERMILION	0	0 1) 2() 4			-			11
WADSWORTH WARREN	0 1	0 13										20 170
WARREN WASHINGTON CH.	1 0	13 2	e operation and the period		eneritation and a second	en en en en en en en en en en en en en e	사람이 아파 사람들은 문화	아이아이아이아이 아이란	SARAN BURNER BURNER	a en le competition de la competition de la competition de la competition de la competition de la competition d		31
WAYNE COUNTY WILLOUGHBY	0 0	1 1	40	6	38	3 9) 0	0	0) 1	1	90
KENIA	0	0	아님께 영상 중심에 가지 않는 것을 가 없다.					신 영상 영상 영상 영상 영상				
YOUNGSTOWN ZANESVILLE	0 0		46 61									181 82
STATEWIDE	51	324	7,334								1,589	14,532
21				-		-					-	

MUNICIPAL COURTS - PERSONAL INJURY and PROPERTY DAMAGE CASES STATEWIDE NEW CASES FILED AND TOTAL TERMINATIONS COMPARISON 1996 - 2000



DNEW CASES FILED DTOTAL TERMINATIONS

MUNICIPAL COURTS - CONTRACTS CASES STATEWIDE NEW CASES FILED AND TOTAL TERMINATIONS COMPARISON 1996 - 2000



□NEW CASES FILED □TOTAL TERMINATIONS

MUNICIPAL COURTS CONTRACTS OVERALL CASELOADS 2000

	CASES PENDING	NE₩	REACTIVATIONS AND	TOTAL	TOTAL TERMIN-	CLEARANCE	CASES PENDING	CASES PENDING BEYOND TIME
COURT	<u>JANUARY I</u>	<u>FILINGS</u>	<u>TRANSFERS</u>	<u>CASES</u>	<u>ATIONS</u>	<u>RATE</u>	DECEMBER 31	<u>GUIDELINES</u>
AKRON	1,149	4,731	219	6,099	4,698	94.9%	1,401	17
ALLIANCE	180	1,089	3 7	1,272	1,030	94.3%	242	0
ASHLAND ASHTABULA	101 91	407 413	16	515 520	403 339	97.3% 79.0%	112 181	0 52
ATHENS COUNTY	, ; 17	303	13	393	280	88.6%	113	Ō
AUGLAIZE COUNTY	178	671	2 	851	654	97.2%	197	0
AVON LAKE BARBERTON	22 137	149 554	1 9	172 700	116 516	77.3% 91.7%	56 184	0 0
BEDFORD	503	1,285	Ó	1,788	1,481	115.3%	307	Ő
BELLEFONTAINE	132	607	0	739	574	94.6%	165	0
BELLEVUE	38	94	0	132	97	103.2%	35	0 0
BEREA BOWLING GREEN	445 234	990 1 ,198	23	1,458 1,433	862 1,144	85.1% 95.4%	596 289	0
BRYAN	261	1,112	24	1,397	1,114	98.1%	283	0
CAMBRIDGE	90	395	1	486	376	94,9%	110	0
CAMPBELL CANTON	26 1,368	75 4,051	0 14	101 5,433	67 4,448	89.3% 109.4%	34 985	0 0
CELINA	1,308 93	4,051 373	14 0	3,435 466	4,440 341	109.4% 91.4%	985 125	9
CHAMPAIGN COUNTY	95	325	1	421	270	82.8%	151	0
CHARDON	119	507	37	663	516	94.9%	147	0
CHILEICOTHE CIRCLEVILLE	119 108	78 310	3	200 419	203 281	250.6% 90.4%	- 3 138	0 0
CLARK COUNTY	910	2,291	30	3,231	2,489	107.2%	742	2
CLERMONT COUNTY	186	676	69	931	663	89.0%	268	4
CLEVELAND CLEVELAND HEIGHTS	3,600	8,282 625	288	12,170 786	9,511 621	111,0% 99,4%	2,659 165	34 0
CLEVELAND HOUSING	161 2	023	0 0	700 2	2	100.0%	0	Ő
CLINTON COUNTY	105	406	0	511	391	96.3%	120	0
CONNEAUT	38	140	7	185	144	98.0%	41	0
COSHOCTON CRAWFORD COUNTY	39 99	235 527	8 0	282 626	229 494	94.2% 93.7%	53 132	0 0
CUYAHOGA FALLS	746	1,518	7	2,271	1,416	92.9%	855	0
DAYTON	1,826	6,738	39	8,603	6,840	100,9%	1,763	0
DEFIANCE	156	831	1 17	988 812	771 625	92.7%	217 187	0
DELAWARE EAST CLEVELAND	165 394	630 247	17 2	643	625 401	96.6% 161.0%	187 242	0
EASTLIVERPOOL	48	 174	$\tilde{\hat{2}}$	224	167	94.9%	57	0
EATON	232	356	2	590	302	84.4%	288	0
ELYRIA EUCLID	431 245	953 678	30 1	1,414 924	798 668	81.2% 98.4%	616 256	3 0
FAIRBORN	170	637	12	819	623	96.0%	196	Ő
FAIRFIELD	348	428	5	781	564	130.3%	217	11
FINDLAY	229	1,006	29	1,264	937	90.5%	327	21
FOSTORIA FRANKLIN	48 86	216 298	0 -4	264 388	216 259	100.0% 85.8%	48 129	0 10
FRANKLIN COUNTY	8,609	14,873	519	24,001	18,174	118.1%	5,827	510
FRANKLIN COUNTY ENVIR		0	0	0	0		0	0
FREMONT GALLIPOLIS	52 0	287	3 0	342	276	95.2% 50.0%	66 1	0 0
GARFIELD HEIGHTS	347	1,095	28	1,470	1,091	97.2%	1 379	0
GIRARD	133	331	3	467	321	96.1%	146	14
HAMILTON	523	1,300	63 202	1,886	1,276	93.6%	610	0
HAMILTON COUNTY HARDIN COUNTY	1,257 47	10,124 327	393 4	11,774 378	10,439 280	99.3% 84.6%	1, 335 98	0 0
HILLSBORO	0	0	0	0	280		, 0	ŏ
HOCKING COUNTY	55	145	22	222	166	99.4%	56	15
HURON	51	2	0	212	168	100.0%	1	0 0
IRONTON JACKSON COUNTY	53 6	160 3	0 0	213 9	168 8	105.0% 266.7%	45 1	0 0
KETTERING	267	977	40	1,284	969	95.3%	315	3
LAKEWOOD	299	862	0	1,161	881	102.2%	280	0

MUNICIPAL COURTS CONTRACTS OVERALL CASELOADS (continued) 2000

	CASES PENDING	NEW	REACTIVATIONS AND	TOTAL	TOTAL TERMIN-	CLEARANCE	CASES PENDING	CASES PEND BEYOND TH
OURT .	JANUARY I	<u>FILINGS</u>	TRANSFERS	<u>CASES</u>	<u>ATIONS</u>	<u>RATE</u>	DECEMBER 31	<u>GUIDELIN</u>
ANCASTER (Fairfield County)	200	968	20	1,188	923	93.4%	265	1
AWRENCE COUNTY	106	175	23	304	227	114.6%	71	10
EBANON	49	78	2	129	70	87.5%	59	56
ICKING COUNTY	268	908	0	1,176	830	91.4%	346	0
IMA	1,056	2,862	108	4,026	2,870	96.6%	1,156	35
ORAIN	75 110	978 451	0 140	1,053 701	1,047 574	107.1% 97.1%	6 127	0 0
YNDHURST IADISON COUNTY	110	431 286	140	402	285	97.1% 99.0%	117	0
IANSFIELD	161	280 349	6 0	510	365	104.6%	145	0
IARIETTA	118	657	Ö	775	579	88.1%	196	2000 II
IARION	80	333	7	420	343	100.9%	77	0
TARYSVILLE	57	342	5	404	262	75.5%	142	0
IASON	12	44	3	59	28	59.6%	31	3
IASSILLON	348	1,343	6	1,697	1,246	92.4%	451	0
IAUMEE	167	678	7 	852	670	97.8%	182	4
IEDINA	135	426	4	565	389	90.5%	176 129	5 0
IENTOR	132 574	591	28 326	751 1.955	622 1,023	100.5% 74.1%	932	0
IIAMI IIAMISBURG	574 42	1,055 160	520 4	206	1,023	90.9%	57	0
IDDLETOWN	306	906	19	1,231	893	96.5%	338	9
IOUNT VERNON	54	130	1	185	160	122.1%	25	0
APOLEON	200	701	2	903	673	95.7%	230	0
EW PHILADELPHIA	138	433	1	572	364	83.9%	208	19
EWTON FALLS	29	134	1	164	113	83.7%	51	0
ILES	85	327	12	424	296	87.3%	128	4
ORWALK	116	720	8	844	599	82.3%	245	2 0
AKWOOD	0 105	0 300	0	0 485	0 294	- 98.0%	0 191	0
BERLIN REGON	185 53	215	0	465 268	294 210	98.0%	58	0
TTAWA COUNTY	158	385	16	559	390	97.3%	169	2
AINESVILLE	244	700	53	997	789	104.8%	208	0
ARMA	162	1,389	5	1,556	1,422	102.0%	134	0
ERRYSBURG	174	639	0	813	629	98.4%	184	0
ORTAGE COUNTY-KENT	160	487	13	660	521	104.2%	139	22
ORTAGE COUNTY-RAV.	350	926	11	1,287	943	100.6%	344	73
ORTSMOUTH	717	1,257	52	2,026	1,277	97.6%	749 229	106
OCKY RIVER ANDUSKY	217 316	699 1,294	21 11	937 1,621	708 1,350	98.3% 103.4%	229 271	0 3
HAKER HEIGHTS	215	613	11 0	828	633	103.4%	195	0
HELBY	215 78	179	ŏ	257	169	94.4%	88	lŎ
IDNEY	141	683	3	827	686	100.0%	141	1
OUTH EUCLID	77	167	2	246	177	104.7%	69	0
FEUBENVILLE	7	0	0	7	2	-	5	0
IRUTHERS	122	356	0	478	302	84.8%	176	89
YLVANIA	245	634	2 anti-december an <u>itati 1</u> medientaria di	881	713	112.1%	168	0
IFFIN	54	268	7	329	261	94,9%	68 2.974	0
OLEDO OLEDO HOUSING	1,757 38	12,545	1,693 5	15,995 103	12,121 74	85.1% 113,8%	3,874 29	Ő
PPER SANDUSKY	20 21	60 97	1	105	93	94.9%	26	0
AN WERT COUNTY	136	367	Ó	503	347	94.6%	156	16
ANDALIA	160	592	0	752	600	101.4%	152	0
ERMILION	34	166	2	202	136	81.0%	66	0
ADSWORTH	29	101	2	132	108	104.9%	24	0
ARREN	477	1,066	55	1,598	1,088	97.1%	510	- 44
ASHINGTON C.H.	124	445	3 	572	436	97.3%	136	0
AYNE COUNTY	584	898	2	1,484	915	101.7%	569	173
ILLOUGHBY	275	787	45	1,107	829	99.6%	278	0
ENIA	225	752	78	1,055	792	95.4%	263	37
OUNGSTOWN	1,856	2,298	0	4,154	2,251	98.0%	1,903	0
ANESVILLE	14	32	0	46	45	140.6%		0

MUNICIPAL COURTS CONTRACTS TERMINATIONS 2000

			DEFAULT HEARING	DEFAULT HEARING BY				PRIVATI JUDGE REFERRA	ABILITY	BANKRUPTCY - STAY/INTER- LOCUTORY ' APPEAL		TOTAL TERMIN- ATYONS
	R <u>IAL</u> 2	<u>TRIAL</u> 91	<u>BY JUDGE</u> 3,222	<u>MAGISTRATI</u>	<u>2 ECONON</u> 312	<u>3423</u> 81.		0		<u>103</u>	76	4,698
AKRON ALLIANCE	2 0	91 16	3,222 836	1 0	312 36	01 12		v 0	• 0	105	1 1	1,030
ASHLAND	0	2	302	0	15	6	6 1	0	0	17	0	403
ASHTABULA	0	0	240	0	0	6	en la martina de la composition	0	1 	8 	19	339
ATHENS COUNTY AUGLAIZE COUNTY	0 0	3 4	139 479	0 0	7 7	7. 81	e versen en er en er en er er er er er er er er er er er er er	0 0	0	13 1	40 75	280 654
AVON LAKE	Ì	5	4	0	Ó	3	and the the strengthere.	Ő	Ő	Ó	68	116
BARBERTON	0	33	331		4	130		0	1	11	5	516
BEDFORD	ľ	17	1,041	7	47	26	course and a second second	3	13	43	45	1,481
BELLEFONTAINE BELLEVUE	3 0	03	458 70	0	20 10	84 14		0	0 0	8 0	0 0	574 97
BEREA	0 0	э 0	70 476	5 S	0	202	and the second second second second second second second second second second second second second second second	0 0	0	2	162	862
BOWLING GREEN	0	<u>i</u>	935	0	40	14	3 2	0	0	8	5	1,144
BRYAN	0	5	872	0	65	162	and a second second second	0	0	8	2	1,114
CAMBRIDGE CAMPBELL	0	8 2	261 40	0 0	0 0	9 [.] 2(and the state of the second second	0 0	0 0	7	2	376 67
CAMPBELL	ו 5	2 46	2,980	5	12	2(57(an an an an an an an an an an an an an a	0	0		820	4,448
CELINA	0	11	238	0	2	8	30	0	0	7	0	341
CHAMPAIGN COUNTY	0	2	175	0	18	4;	Edited to find the resident	0	0	4	21	270
CHARDON	0	19 13	255 80	1	28 7	104 94	N	0 0	0 0	9 8	93 1	516 203
CHILLICOTHE CIRCLEVILLE	U 0	13 13	80 207	0 2	1 0	26.000 25 41	sense of the second second second	0 0	U 0	o 6	6 6	205
CLARK COUNTY	Ő	60	1,575	$\tilde{0}$	72	370		0	0	25	381	2,489
CLERMONT COUNTY	0	15	403	2	37	139		0	0	1	60	663
CLEVELAND	2	99	36	5,925	298	1,870		1	0	386 0	869 0	9,511 621
CLEVELAND HEIGHTS CLEVELAND HOUSING	0	16 1	381 0	74 0	14 0	135	ente en la compañía de la	0	1	0	v I	2
CLINTON COUNTY	3	16	273	0 0	0	99	ere terre de la comp	0	0	0	0	391
CONNEAUT	J.	7	89	0	0	34	and well and stated and	0		2	2	144
COSHOCTON	0	1	184	0 1995 - 1995 - 1995 - 1995 - 1995 - 1995 - 1995 - 1995 - 1995 - 1995 - 1995 - 1995 - 1995 - 1995 - 1995 - 1995	5 1995-1995-1995-1995-1995-1995-1995-199	3(2010-00-00-00-00-00-00-00-00-00-00-00-00-	and the state of the second	0	0	2	7 6	229 494
CRAWFORD COUNTY CUYAHOGA FALLS	1 0	3 44	482 949	0 0	0 50	4 149	see a brance of a measured	0 0	0 0	4 0	0 224	494 1,416
DAYTON	0	23	4,998	ů 0	510	1,015	and a strategic as	1	Ő	50 S	243	6,840
DEFIANCE	1	36	593	0	28	100		0	0	12	0	771
DELAWARE	1	10	28	384	28	130	en de la companya de la companya de la companya de la companya de la companya de la companya de la companya de	1	i	4	35	625
EAST CLEVELAND EAST LIVERPOOL	0 3	03	14 116	329 0	2 2	46 17	- Accession for the statement of the	0	5	0 6	0 19	401 167
EAST LIVERPOOL	्र 0	9 0	207	0	2 0	83	and the second second second	0	0	2	1	302
ELYRIA	0	0	2	431	33	226	5 1	0	1	24	80	798
EUCLID	0	54	498	0	21	95 2000-00-00-00-00-00-00-00-00-00-00-00-00		0	0	0	0	668
FAIRBORN	0 7	0	431 204	0	68 27	80 72		0 2	0 0	16 9	26 225	623 564
FAIRFIELD FINDLAY	0	1 16	204 641	15 0	27	217	and the second second	2 0	0	19	15	937
FOSTORIA	0	2	181	0	3	21	0	0	0	4	5	216
FRANKLIN	0	0	0	196	0	63		0	, 0	0	0	259
FRANKLIN COUNTY FRANKLIN COUNTY ENVIRO	6 0	79 0	10,447 0	14 0	2,386 0-	2,537	and the state of the state of the	0 0	1 0	306 0	2,398 0	18,174 0
FREMONT	0	2	204	0 0	0 14	26	en en en en en en en en en en en en en e	0 0	0 0	0 4	0 24	0 276
GALLIPOLIS	Ő	ō	1	0	0	0	0 0	Ó	0	0	0	1
GARFIELD HEIGHTS	1 : N2-5-33	48	774	3 (1997):55 (1997):55 (1997):55 (1997):55 (1997):55 (1997):55 (1997):55 (1997):55 (1997):55 (1997):55 (1997):55 (1	31	193	 A state of a state of a state 	2	0	18	16	1,091
GIRARD	1	9 20	215 837	3	2 67	55 241	staa terminaa see see see	0 0	0	2 0	32 79	321 1,276
HAMILTON HAMILTON COUNTY	0 1	29 49	837 9,123	22 0	67 1,141	241	the second state of the state	0	0	0	114	10,439
HARDIN COUNTY	0	2	218	0	0	51	0	0	0	6	3	280
HILLSBORO	0	- 0	0	0	0	0	service of every strength of the	0	0	0	0	0
HOCKING COUNTY	0	0	116	0	0	40	and the second second second	0	0	0	9	166
HURON IRONTON	0	0 1	2 121	0 10	0	0 35	and a second second second	0 0	0	0 0	0 0	2 168
JACKSON COUNTY	0	Ô	141	0	Ő	2	enter and sub-track and an array	ŏ	Ő	Ő	ંડ	8
KETTERING	1	17	647	1. 	46	234	9	0	0	10	4	969
LAKEWOOD	0	29	628	0	13	193	12	0	0	6	0	881

MUNICIPAL COURTS CONTRACTS TERMINATIONS (continued) 2000

<u>COURT</u>	JURY <u>TRIAL</u>		DEFAULT HEARING <u>BY JUDGE</u>	DEFAULT HEARING BY MAGISTRATE	DISMISSAL FOR WANT OF PROS- <u>ECUTION</u>	OTHER DISMIS- <u>SALS</u>	TRANS- FERRED <u>OUT</u>	PRIVATE JUDGE <u>REFERRA</u>	ABILITY	BANKRUPTCY - STAY/INTER- LOCUTORY <u>APPEAL</u>	OTHER TERMIN- <u>ATIONS</u>	TOTAL TERMIN <u>ATIONS</u>
ANCASTER (Fairfield County AWRENCE COUNTY	() () 0	30 0	696 174	2 0	0	168 33	5 11	0 0	0	22 6	0 0	92 22
EBANON	999 (997) 1	2	45	2 2		4 4	2 2	v 0	0 0	0.850.050.050.050.050.050.050.050.050.05	1 North Contraction	
JCKING COUNTY	-i	$\bar{9}$	577	õ	46	161	$\bar{0}$	ů .	Ő	25	1	83
JMA	0	18	2,169	3	17	447	20	0	0	27	169	2,87
LORAIN	0	0	0	599	ા ગ	379	0	0	0	44	12	1,04
LYNDHURST	0	34	311	0	6 0	219	0	0 0	0	3 7	1	57 28
MADISON COUNTY MANSFIELD	0 0	10 8	204 148	101	0 30	63 69	0	0 0	u 0	<i>1</i> 4	0 5	20 36
MARIETTA	Ő	4	463	100	7	102	a section of the sect	ŏ	Ö	2	Ő	57
MARION	0	0	288	0	0	14	0	0	0	0	41	34
MARYSVILLE	0	0	206	13	0	- 39	0	0	0	0	4	26
MASON	0	0	8	9 1911 - 1911 - 1911 - 1911 - 1911 - 1911 - 1911 - 1911 - 1911 - 1911 - 1911 - 1911 - 1911 - 1911 - 1911 - 1911 -	7 9	0	4	0	0	0 20	0	2 1,24
MASSILLON MAUMEE	0	0 3	986 479	1 0	9 20	230 153	0 3	0 0	U 0	20 6	0 6	1,24 67
MEDINA	ŏ	0	243	ĬŠ	20	97	4	Ŭ S	Ő	ž	õ	38
MENTOR	0	12	343	0	0	224	5	1 1	0	10	27	62
ЛІАМІ	0	14	633	12	0	172	4	0	2	54	132	1,02
MIAMISBURG	0	1	123	6	2	17	0	0	0	0	0	14
MIDDLETOWN		25	0	644	89	125	3	0	0	6	0	89
MOUNT VERNON	0	0	115	0	5 107	$\frac{31}{7}$	0	0	0 0	2 0	7	1(61
NAPOLEON NEW PHILADELPHIA	0 0	3 8	556 59	0 245	107 0	44	U 1	0 0	0 0	6	0 1	3ť
VEW FHILADELFHIA	Ŏ	9	93	245	ંડે	Ś		Ő		e si si si si si si si si si si si si si	ó	i i
VILES	0	16	207	0	2	22	0	0	2	12	35	29
VORWALK	0	20	449	0	28	83	8	0	0	11	0	59
DAKWOOD	0	0	0	0	0	0	0	0	0	0	0	- Andrew Carlo and
DBERLIN	0	5	208	0	2	66	0	0	୍ରାର୍ଚ୍ଚ	4	8	29
DREGON	0	0	159	0	1 1	47	0	0	0	3	0	21
OTTAWA COUNTY	0	9	285	0	21 44	71 244	0 4	0	0	1 12	3 56	39 78
AINESVILLE ARMA	0	16 15	403 28	9 1,141	44 15	132	0	0	0	20		1,42
PERRYSBURG	3	0	466	,,, <u>,</u> ,,,,,,,,,,,,,,,,,,,,,,,,,,,,,,,,	113	35	1	0	5	1	5	62
ORTAGE COUNTY-KENT	0	5	293	14	57	56	ંં	e se si je	2	13	77	52
ORTAGE COUNTY-RAV.	1	12	601	0	74	179	7	0	1	9	59	94
ORTSMOUTH	0	39	968	1	38	137	4	0		33	56	1,27
OCKY RIVER	0 2015 - 840 - 14	19	367	0	54	246	13	0	1 	8	0	70
ANDUSKY HAKER HEIGHTS	0 0	63 5	1,140 345	4	40 11	95 213	2 0	0 0	0 0	-7 24	2 31	1,35 63
HELBY	ŏ	2	146	$\overline{0}$	10 10	213 19	Ĭ	0 0	0	27 0		<u>i an an an an an an an an an an an an an </u>
IDNEY	0	10	504	0	22	132	4	0	0	14	0	68
OUTH EUCLID	0	6	95	4	5	57	4	0	1	2	3	17
TEUBENVILLE	0	0	0	0	0	2	0	0	0	0	0	- Normani-cale
TRUTHERS	2	1	251	Ô	<u> </u>	35		0	0	4	8	30
YLVANIA	1 260 8 00	20	495 190	0 Artikari (1995)	0 5	197 40	0 2	0	0 0	0 9	0 11	71 26
IFFIN OLEDO	0 0	4 17	190 9,807	0 3	129	1,611	2 0	0	0 7	76	471	12,12
OLEDO HOUSING	ŏ	17		Ó	12)		ŏ	se i	Ó	, vo 0	10	7
IPPER SANDUSKY	0	0	74	0	, est (2007) 7	6	1	0	0	0	5	9
AN WERT COUNTY	1		251	0	3	91	0	0	0	0	0	34
'ANDALIA	0	0	37	408	15	131	0	0	0	9	0	60
ERMILION	<u> </u>	10	79	0	4	30	0	0	0	3	9	13
VADSWORTH	0 1925/1935	0	67 709	0 3	0 69	27 215	1 2	0	0 0	4 23	9	10 1,08
VARREN VASHINGTON C.H.	1 0	66 10	708 350	0 0	69 6	215 57	2 0	0 0	0 0	23 13	0	1,08 43
ASHINGTON C.H.	0	10 9	120	262	Ě	314	Ő	Ő	ŏ	13	195	
VILLOUGHBY	≈%≈≈ 0	23	420	-404 0	282	60	3	0 0	0 0	11	30	82
ENIA	Ő	ંડ	552	Ő	18	126	Ĭ	Ŭ.	3	15	74	79
OUNGSTOWN	0 0	20	731	1,140	0 0	356	0	0	0	. 4	0	2,25
ANESVILLE	Ő	2	35	.,0	Ő	7	0	Ŏ	0		0	4

MUNICIPAL COURTS F.E.D. OVERALL CASELOADS 2000

	CASES PENDING	NEW CH DICE	REACTIVATIONS AND	TOTAL	TOTAL TERMIN-	CLEARANCE	CASES PENDING	CASES PEND. BEYOND TH
<u>COURT</u>	<u>JANUARY I</u>	<u>FILINGS</u>	<u>TRANSFERS</u>	<u>CASES</u>	<u>ATIONS</u>	<u>RATE</u> 00 202	<u>DECEMBER 31</u>	<u>GUIDELINI</u>
AKRON ALLIANCE	1,466 108	3,793 288	36 3	5,295 399	3,781 269	98.7% 92.4%	1,514 130	1 0
ALLIANCE	34	106		141	88	82.2%	53	Ő
ASHTABULA	58	226	erkona a Roche e visita di George e si 3	287	262	114.4%	25	0
ATHENS COUNTY	21	118	2	141	116	96.7%	25	0
AUGLAIZE COUNTY	40	144	0	184	152	105.6%	32	0
AVON LAKE	4	21	0	25	23	109.5%	2	0
BARBERTON	202	489	 2000-2010-2010	692 1,635	484 1,534	98.8% 97.5%	208 101	0 0
BEDFORD BELLEFONTAINE	62 122	1,573 302	0 0	424	1,554 283	97.5% 93.7%	101-	0 0
BELLEVUE	1-5	40	ŏ	45		90.0%	9	0
BEREA	62	430	9 9	501	441	100.5%	60	0
BOWLING GREEN	61	199	5	265	190	93.1%	75	0
BRYAN	41	111	0	152	109	98.2%	43	0
CAMBRIDGE	19	91	0	110	93	102.2%	17	0
CAMPBELL	5 1,249	36 1,721	0 3	41 2,973	39 2,381	108.3% 138.1%	2 592	0 0
CANTON CELINA	1,249 9	1,721	3 0	128	2,301 119	100.0%	9	0 0
HAMPAIGN COUNTY	16	161	ö	177	132	82.0%	45	0
CHARDON	13	138	4	155	145	102.1%	10	0
SHILLICOTHE	129	40	0	169	144	360.0%	25	0
CIRCLEVILLE	19	308	0	327	287	93.2%	40	0
ELARK COUNTY	1,319	1,234	a in 6 in 1 in 1 in 1	2,554	1,527	123.6%	1,027	0
CLERMONT COUNTY	127	1,848	40	2,015	1,832	97.0%	183 0	0
ELEVELAND CLEVELAND HEIGHTS	0 175	0- 360	0 0	0 535	0 349	96.9%	186	0
ELEVELAND HOUSING	3,311	10,993	12	14,316	12,463	113.2%	1,853	10
CLINTON COUNTY	54	249	0	303	259	104.0%	44	0
CONNEAUT	7	80	0	87	77	96.3%	10	0
COSHOCTON	18	105	3	126	111	102.8%	15	0
CRAWFORD COUNTY	33	226	0	259	232	102.7%	27	0
CUYAHOGA FALLS	578 2.004	661 3.225	1 0	1,240 5,229	517 3,262	78.1%	723 1.967	0
DAYTON DEFIANCE	2,004	5,225 148	0	183	5,202 161	101.176	1,907	0
DELAWARE	57	334	2	393	330	98.2%	63	I
EAST CLEVELAND	1,018	1,587	1	2,606	1,772	111.6%	834	0
AST LIVERPOOL	10	58	0	68	56	96.6%	- 12	0
eaton	11	72	0	83	77	106.9%	6	0
ELYRIA	337	919	4	1,260	875	94.8%	385	1
UCLID	116	1,064	0	1,180	980 265	92.1%	200	0
AIRBORN AIRFIELD	120	288 442	0 0	408 574	265 493	92.0% 111.5%	143 81	0 0
INDLAY	94	355	2	451	347	97.2%	104	0
OSTORIA	43	106	0	149	87	82.1%	62	0
RANKLIN	13	238	2	253	232	96.7%	21	1
RANKLIN COUNTY	22,209	18,035	203	40,447	22,275	122.1%	18,172	5,750
RANKLIN CO. ENVIRO.	0	0	0	0	0	00.10/	0	0
REMONT	20 11	170 57	l Desta desta desta desta desta	191 69	154 64	90.1% 110.3%	37 5	0
FALLIPOLIS	11 30	57 383	9	69 422	04 348	88.8%	5 74	0 0
IRARD	21	209	õ	230	197	94:3%	33	, i i
IAMILTON	167	1,445	14	1,626	1,498	102.7%	128	0
IAMILTON COUNTY	9,996	16,537	114	26,647	16,671	100.1%	9,976	0
IARDIN COUNTY	10	70	0	80	63	90.0%	17	0
ULLSBORO	21	189	0	210	200	105.8%	10	0
IOCKING COUNTY	17 A	52 42	1 0	70 44	40 43	75.5%	30 1	11 0
URON RONTON	2 9	42 67	0	44 76	43 74	102,4% 110,4%	2	9/2010/02/2010 0
ACKSON COUNTY	47	157	20	70 224	214	120.9%	10	0
ETTERING	203	334	4	541	346	102.4%	195	0
AKEWOOD	144	497	0	641	498	100.2%	143	0

MUNICIPAL COURTS F.E.D. OVERALL CASELOADS (continued) 2000

COURT	CASES PENDING JANUARY L	NEW FILINGS	REACTIVATIONS AND TRANSFERS	TOTAL <u>CASES</u>	TOTAL TERMIN- <u>ATIONS</u>	CLEARANCE <u>RATE</u>	CASES PENDING DECEMBER 31	CASES PENDI BEYOND TIM GUIDELINE
LANCASTER	97	502	4	603	479	94,7%	124	0
LAWRENCE COUNTY	30 25	98 252	i o	129 277	115 233	116.2% 92.5%	124 14 44	0 10
LICKING COUNTY LIMA	329 347	595 815	-0 6	924 1,168	647 939	108.7% 114.4%	277 229	0 0
LORAIN	368	956	0	1,324	1,053	110.1%	271	0
LYNDHURST MADISON COUNTY	43 21	384 153	0 1	427 175	394 160	102.6% 103.9%	33 15	0 0
MANSFIELD	702	1,184	0	1,886	1,259	106.3%	627	0
MARIETTA	40	174	0	214	161	92,5%	53	2
MARION	170	444	7	621	439	97.3%	182	0
MARYSVILLE	22	188	2	212	171	90.0%	41	0
MASON	37	229	0	266	232	101.3%	34	3
MASSILLON	331	494	0	825	441	89.3%	384	0
MAUMEE	15	67	0	82	59	88,1%	23	0
MEDINA	91	315		407	324	102.5%	83	2
MENTOR	19	194	 	214	197	101.0%	17	0
MIAMI MIAMISBURG	1,546 264	393 544	73 3	2,012 811	501 491	107.5% 89.8%	1,511 320	0
MIDDLETOWN	204 214	1,532		1,764	1,584	102.2%	320 180	0
MOUNT VERNON	75	1,552	10 1	1,704	106	87.6%	90	0 1
NAPOLEON	37	97	0	130	69	71,1%	65	0
NEW PHILADELPHIA	43	224		268	194	86.2%	74	0
NEWTON FALLS	23	105	0	128	112	106.7%	16	0
VILES	45	211		257	213	100.5%	44	0
VORWALK	52	300	1	353	326	108.3%	27	0
DAKWOOD	1	7	0	8	7	100.0%	1	0
OBERLIN	71	95	0	166	94	98.9%	72	0
OREGON	5	96	0	101	91	94.8%	10	0
OTTAWA COUNTY	24	60	0	84	64	106.7%	20	2
PAINESVILLE	73	405	22 	500	428	100.2%	72	0 •
ARMA	49	991	j	1,041	920	92.7%	121	0
PERRYSBURG	85 101	307 428	0 7	392 536	303 450	98.7% 103.4%	89 86	0
ORTAGE CO RAV.	228	++20 571	6	805	430 677	117.3%	00 128	*
ORTSMOUTH	125	446	12	583	485	105.9%	98	
ROCKY RIVER	45	333		379	308	92.2%	71	0
SANDUSKY	120	335	san ng ang	456	356	106.0%	100	0
SHAKER HEIGHTS	121	303	une autoretationet de l'estation 1	425	317	104.3%	108	0
SHELBY	55	76	0	131	69	90.8%	62	4
IDNEY	23	225	2	250	238	104.8%	12	0
OUTH EUCLID	9	68	0	77	68	100.0%	9	0
TEUBENVILLE	47	105	0	152	101	96.2%	51	0
TRUTHERS	37	39	0	76	35	89.7%	41	- 29
YLVANIA	124	375	148	647	548	104.8%		0
TEEIN	28	88	0	116	74	84.1%	42	0
OLEDO OLEDO HOUSING	32 205	0 4,967	0	32	0 • 5 0 1	0.0%	32	0
JPPER SANDUSKY	205	4,907	1,517 0	6,689 38	4,581 32	70.7% 106.7%	2,108 6	0 0
AN WERT COUNTY	° 14	50 67	0	30 81	52 65	97.0%	16	2
ANDALIA	7 5 72	540	1 1	613	540	99.8%	10 73	0
ERMILION	33	88		121	87	98.9%	34	Ő
VADSWORTH	19	91		111 111	91	98.9%	20	0
VARREN	316	828	4	1,148	896	107.7%	252	7
VASHINGTON CH.	44	116	0	160	110	94.8%	50	0
VAYNE COUNTY	173	560	0	733	580	103.6%	153	54
VILLOUGHBY	64	341	14	419	363	102.3%	56	0
ENIA	164	264	14	442	225	80,9%	217	50
OUNGSTOWN	1,072	1,044	0	2,116	897	85.9%	1,219	0
ANESVILLE	25	267	0	292	281	105.2%	- 11	0
TATEWIDE	54,862	98,416	2,375	155,653	105,377	104.6%	50,276	5,954

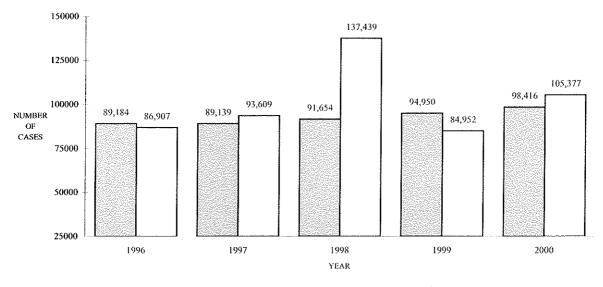
MUNICIPAL COURTS F.E.D. TERMINATIONS 2000

	JURY	COURT	DEFAULT HEARING	DEFAULT Hearing by	FOR WANT OF PROS-	OTHER DISMIS-	TRANS- FERRED	PRIVATE JUDGE	UNVAVAIL- ABILITY	BÁNKRUPTCY STAY/INTER- LOCUTORY	OTHER TERMIN-	TOTA TERMI
COURT	<u>TRIAL</u>	<u>TRIAL</u>	<u>BY JUDGE</u>	<u>MAGISTRATE</u>	ECUTION	<u>SALS</u>	<u>OUT</u>	<u>REFERRAL</u>	<u>OF PARTY</u>	<u>APPEAL</u>	<u>ATIONS</u>	<u>ATION</u>
AKRON	0	2	723	925	1,772	253	15	0	2	3	86	3,7
ALLIANCE	0	4	133	0	86	43	0	0	0 	1	2	2
ASHLAND ASHTABULA	0	0 2	26 150	0	22 0	40 104	0 0	0 0	0	0	0	2
ATHENS COUNTY	0	0	59	Ŏ	0 0	44	setter. L	0	0	0	12	Í
AUGLAIZE COUNTY	0 0	0		0 1947 - 2010 - 1945 - 2010 - 2010 1940 - 2010 - 2010 - 2010 - 2010 - 2010 - 2010 - 2010 - 2010 - 2010 - 2010 - 2010	aliania sedita 4	28	0	0	orian de la constance 0	0	73	266458-546 [
AVON LAKE	0	1	9	0	0	12	0	0		0	0	
BARBERTON	0	14	301	0	28	137	0	0	0	0	4	4
BEDFORD BELLEFONTAINE	0 4	0	692 122	21 0	53 69	754 87	1 0	0 0	3 0		9 0	् । 2
BELLEFONTAINE		0 0	122	0	6	87 12	0	0	0	1 0	0	Masada
BEREA	0 0	0	8	1	0	157	20	0	0	0	255	888888 •
SOWLING GREEN	0	3	62	21	25	78	1	0	0	0	0	
BRYAN	0	1	66	0	6	36	0	0	0	0	0	
AMBRIDGE	0	0		62	0	28	0	0	0	2	0	
CAMPBELL CANTON	0	0 22	29 256	0 370	0 64	10 180	0 0	0	0	$\frac{0}{2}$	0	2,
ELINA	0	22 94	250 0	370 0	04 0	180 17	∪ 7	1 0	0 0	2 1	1486 0	۷,-
HAMPAIGN COUNTY	ů .	0	84	0	Alexandria	36	2	- 0	0		6	
CHARDON	0	7	95	1	2	36	0	0	0	0	4	ann an Allan. '
HILLICOTHE	0	2	18	74	0	48	0	0	0	2	0	
IRCLEVILLE	0	3	7 	189	0 	80	0	0	4 	3] 1999-1994-1994-1996-1996-1996-1996-1996-	Sector and the sector of the sector of the sector of the sector of the sector of the sector of the sector of th
LARK COUNTY	0 2	3 5	2 982	166 80	512 165	501 558	0 3	0 0	0 0	2 0	341 37	1,: 1,8
LEVELAND	2 0		902	0	0	0		0	0	0	۶۲ 0	1,0
LEVELAND HEIGHTS	0	20	31	80	132	85	0	0	0	0	1	5475 (S
LEVELAND HOUSING	0	179	45	9,131	1,193	1,435	1	0	0	4	475	12,4
LINTON COUNTY	0	0	154	4	0	101	0	0	0	0	0	4
ONNEAUT	0	0	32	0	0	45	0	0	0	0	0	
OSHOCTON RAWFØRD COUNTY	0	1 0	86 210	0 0	3 0	17 21	0 1	0 0	0	1 0	3 0	1
UYAHOGA FALLS	0	12	0	204	66	183	0 0	0 0	0	0	52	8999975 5
AYTON	Ő	4	922	6	1,856	435	Ū	Ő	Ő	, 3	36	3,2
EFIANCE	1	6	101	0	4	49	0	0	0	0	0	1
ELAWARE	0	0	2	124	73	128	0	0	0	0	3	ି ଓ ଓ
AST CLEVELAND	0	262	23	1,360	0 	31	69	0	7 - 1000-000-000-000-000-000-000-000-000-0	0	20	1,7
AST LIVERPOOL	0 0	0	28 49	0 0	8 0	18 27	0 1	0 0	0 0	0 0	2 0	
LYRIA	0	0	49 0	342	60	450	0	0	0	9	0 14	8
UCLID	0	10	513	2 contractions	26	427	2 2	222832212222222 0	0	0	onorano 40000 0	9
AIRBORN	0	0	72	0	118	69	i (Les la	0	0	1	4	2
AIRFIELD	0	0	89	54	0	269	0	0	0	1	80	4
NDLAY	0	204	29010 12	0	20	118	2	0	0	2	0	3
DSTORIA RANKLIN	0 0	0	27 0	0 171	25 0	33 61	0 0	0	0 0	1 0	1	2
RANKLIN COUNTY	3	40	1,326	2,547	12,577	4,573	8	2		54	1144	22,2
ANKLIN CO. ENVIRO	. 0	0	Ō	0	0	0	0	0	0	0	0	
REMONT	0	0	79	0	12	56	1	0	0	0	6	1
ALLIPOLIS	0	0	42	0	0	22	0	, 0	0	0	0	
ARFIELD HEIGHTS RARD	0 0	2 0	7 1	144	53 34	122	1 ::::::::::::::::::::::::::::::::::::	0 1995 - 1995 - 1995 - 1995 - 1995 - 1995 - 1995 - 1995 - 1995 - 1995 - 1995 - 1995 - 1995 - 1995 - 1995 - 1995 -	0	2	17	3
AMILTON	0 0	U ()	4 0	81 420	34 626	78 417	0 0	0 0	0 0	0 0	0 35	1 1,4
AMILTON COUNTY	0 · ·	9	8,077	420	8,544	417	0 0	0	0		40	16.6
ARDIN COUNTY	0	38	1	0	0	24	0	0	0	0	0	989-999-969
LLSBORO	0	0	90	0	0	96	0	0	13	1	0	2
OCKING COUNTY	0	0	26	0	0	13	0	0	0	0	1	Nerva – Wilder
JRON ONTON	0	0	18	0 54	0	25	0	0	0	0	0	
CKSON COUNTY	0	1	6	54 0	0	13 159	0 3	0	0 4	0 0	0 46	2
ETTERING	1 0	5 5	95	0 2	141	139 96		0	4 0	0 3	40 3	4 34
KEWOOD	Ŭ.	188	30	- õ	17	253	10	0	ů.	Ő	0	4

MUNICIPAL COURTS F.E.D. TERMINATIONS (continued) 2000

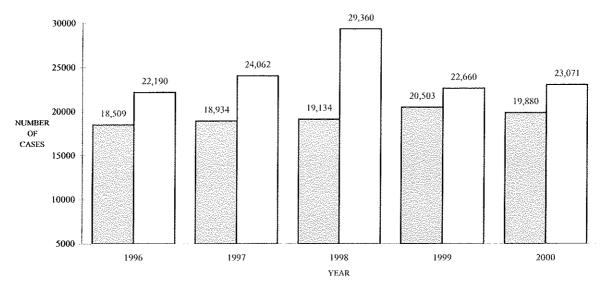
COURT	JURY TRIAL	COURI TRIAL	DEFAULI Thearing By Judgi	HEARING BY	FOR WANI OF PROS- ECUTION	OTHER DISMIS- <u>SALS</u>	TRANS- FERREL <u>OUT</u>		E ABILIT	Y LOCUTO	ORY TERMIN	
ANCASTER	240 میں۔۔۔۔ 1	290		0	0	155	1				+ 0	
AWRENCE COUNTY	0	~~0 0		Ğ	ů .	22)	
EBANON	0	0	승규는 아이는 아이는 것이 아이지?	170	29	20	9 0		Feller de la fel de la fel de la fel de la fel de la fel de la fel de la fel de la fel de la fel de la fel de l) (영승 사람은 사람들이 다른 것이 많이	
JCKING COUNTY	Ŏ	ŏ		····	372	151	Ő) 2	
JMA	88.8 0	0	n an	532	0	13	0	ala propilita ana p	yerne-energyerede))	235	a sa
.ORAIN	0	്്്		126	269	655	ő) Sectors is in the sector of	the second second second second	ંાત
JUNAIN JYNDHURST	0 0	4 4	a da ser la serie de deserie		088880 1	254	845-6555 0	4 (98) A. C. S. C. S.	친구님 승규가 들어가 많다. 같은 물건) }		an esta persente
MADISON COUNTY	Ŏ	95	and a state and a state	ž		58	ŏ		-))	0	
MADISON COUNTY	0 0	رو 16	er en en en en en en en en en en en en en	2 126	536	466	2	HANG GARGERING DATE	ana hang haran na mang ka	(1997))) }	82	24.02555.00253.695
	0	10		0	,50 [4	400	2 0) 04	
MARIETTA	Section of the sectio	anna 1766ac	a ya shi ana sasa	0	••• 0	34	0 0	20-99-99-99-99-99-99-99-99-99-99-99-99-99	res estre de la competition de la competition de la competition de la competition de la competition de la comp) (1400.000.000.000.000.000	weekseepines
MARION	0	0		a contract of the second second	0		0))		
MARYSVILLE	0	0	an an an an an an an an an an an an an a	81	영수는 것은 것은 것이 모두 감독을 했다.	60	(Adaptive) State	an an an an an an an an an an an an an a	그는 그는 것 같은 것 같은 것 같은 것 같은 것 같은 것 같이 많이 많이 많이 많이 많이 없다.	공항 소리는 것은 것이 있는 것이 같이 많이 많다.	이 아이는 집안에서 한 것이 아파 소리가?	adalah katalah
MASON	0	0		24	198	1	0) (())))))))))))))))))))))))))))))))))	e e ser a construction e anna a se	
MASSILLON	0	0	nentro de certo acterio de servicio de la compañía de la compañía de la compañía de la compañía de la compañía	9	96	167	0	an gund e tradition ag th	el contratte de la contratte de)	이 같은 사람이 집에 있는 것이 같아?	
MAUMEE	0	4		0	3	35	0) (
MEDINA	0	0	er en jour en de services de services de services de la service de la service de la service de la service de la	112	54	128	3	an an an an an an an an an an an an an a) (and welling the second second		요즘 동안 공격 관계
MENTOR	0	3		0	0	96	0) (
ИІАМІ	0	2	ne verse de la case de	158	0	128	0	eren bertrefelse er er er er er	Sector Contractors) 2		a na standar a standar a standar standar standar standar standar standar standar standar standar standar stand Tarak standar standar standar standar standar standar standar standar standar standar standar standar standar st
MIAMISBURG	0	20		0	313	102	0) (
MIDDLETOWN	0	2	0	911	85	583	0	() () 2	1	
MOUNT VERNON	0	2	. 25	0	57	20	0	() () () 2	
VAPOLEON	0	1	16	0	50	0	0	6) 🦾 () (. 2	
NEW PHILADELPHIA	0	ченоты чатайтнат 0	5	118	0 0	71	0	1949 - 1946 - 1947 - 1947 •)) () 0	1
NEWTON FALLS	0	21	59	0	19	13	0) () (0	
VILES	0	30	an tha na state a tha she see th	0	17	<u>, 19</u> 39	5505599999999 0	10640-05220-0500)	nea tradicio poste de seguine de	en en en en en en en en en en en en en e	a na manana kata da kata kata kata kata kata kata	Startists weitsbeet
VORWALK	ંંં	SCOULSE 1880/1990	153	Ő	34	135	Š Š					
OKWALK DAKWOOD	0	2	and a star second at the second	0 0	0 0	5	0	(450-654-750-5)	an chaileanna	naan de servier de servier		nean an the sea
and the second second second second second second second second second second second second second second second		<u></u>		0	2		0					
BERLIN	0	a del Dell'Ardere	e de la ferrar de la ferra de la	an an an an an an an an an an an an an a	gan Nashing a na harasan pa	a kaje kao je sebeska	t jan shiga sa	아이지는 아이는 것이가 가지 않는	요즘 옷 소리는 것 같은 것은 것 같은 것이다.	a pasta ne esta da se parte parte	나 많은 이야 같은 것을 물었다. 방법을 통	baren († 2009)
DREGON	0	0	and the second states of	0	0 1910-1910-1910-1910-1910-1910-1910-191	67	0) •				
NTTAWA COUNTY	0		35		6	21	0	ં	en kolton (ni kolto) (ki ki ki k		요즘 눈은 안에도 안 옷을 가지 않는 것이 안 한 것을 가지?	we we all the
AINESVILLE	1	15		9	18	157	0	(and a second second second	12	
ARMA	0	5	na sa na mana sa sangara	77	11	8	792	(e senana ang ang ang ang ang	가슴이는 만큼 잘 물고 말했어?	warren en
ERRYSBURG	0	0		0	225	4	0)				
ORTAGE CO KENT	0	14	144	25	101	143	2	() () () () () () () () () () () () () ()	0		4
ORTAGE CO RAV.	0	10	168	43	219	205	3	() (6
ORTSMOUTH	2	362	5	0	16	84	7	() (() C	0	9	4
OCKY RIVER	0	62	39	0	60	140	6	() ()	1	0	3
ANDUSKY	0	4	17	266	12	57	0	() () 0	0	0	3
HAKER HEIGHTS	0		54	33	55	155	na na sa	der to Alderia () ()	4	12	3
HELBY	0	0		0	0	9	0	· · · · · ·	2	0	0	
IDNEY	0	1	89999999999999999999999999999999999999	0 0	10	60	0	888-9353333372)	1 0 0	an an an an an an an an an an an an an a	0	 Work bucket %6
OUTH EUCLID	Ő	Sector	and the second second	23	0	42	A REAL	Č				
TEUBENVILLE	0	• (************************************	a stration of the observation of the	25 0	0 0	31	57.0000000 0	849 (1997) (1997) (1	ender operationel and a solar de la second	an de la construction de la construcción de la construcción de la construcción de la construcción de la constru La construcción de la construcción d	a en la construction de la construcció	2022/922
TRUTHERS	ŏ	ŏ		0	0	5	ŏ) C			en en ser en en en ser	
YLVANIA	0	0 171	29 68	0	0	309	0 0	C C		A second states of the Marshall states	en en sen der son sonder en der sonere	5
IFEIN	् <u></u> उ	40		2	6		U 0	C C			6	
	alla see de	a de complete	4.0.0000.0000.000	alah yang bertakan Tabupatén Dia Kabupatén K	이번 사람은 아이는 것은 것이 같아요. 것이 같아요.	a na san ara na san san san san san san san san san	문화가 아님께 가슴?	a langa katalapa	ees taataa jatea aha ada	والدوار كالجار بالمناكي محصوفات ويتوارده	1) - C. C. C. C. C. C. C. C. C. C. C. C. C.	
OLEDO	0 കാറ്റുടെ	0 Albania dan	1	0	0	0 502	0 Andrewsza	0 •				i de la comp
OLEDO HOUSING	0	1	고 잘 다 안 집에 가지 않는 것을 위한 것을 수 있다.	3,127	225	586	6	2	************************		an na Sudan a na Sudan Sudan sa s	4,5
PPER SANDUSKY	0	0		0	11	4	0	0				
AN WERT COUNTY	0	0		0	5	38	0	0	e e tel a tra contra		0	
ANDALIA	0	0		352	13	139	0	0				5
ERMILION	0	11	20	0	21	29	0	ः ः	n an tha an that the second second second second second second second second second second second second second	and the state of the state of the state of the state of the state of the state of the state of the state of the	ana-denta-del presentation	
ADSWORTH	0	1	28	0	0	49	1	0				and the second second
/ARREN	0	710	entral contraction in the second states	0	12	171	0	0	0	a na kana sa kana penangan baharan kana se		8
ASHINGTON CH.	0	3	53	0	12	42	0	0	0	0	0	1
AYNE COUNTY	0	3	36	226	2	276	0	0	0	0	37	5
/ILLOUGHBY	0 00 00 0	6 6	on soloner mandeland	2	∿see≎≪orente 161	-:::::::::::::::::::::::::::::::::::::		8999 - 2009 - 2009 0	한 것은 소문을 잡았다. 나라는 소문을	N RECEIPTING CONTRACTOR	등 나라는 일이 한 것을 수 있는 것을 것을 것을 했다.	<u>3</u>
ENIA	ँ	ŏ		ૼ	51	102	0	Ő				2
OUNGSTOWN	0	8.000 (0 0	5 (1997) 5	655	0 0	237	88888888 0	Макериан 0	a sela na se a se se se se se se se se se se se se se	entral de la servició de la construction de la construction de la construction de la construction de la constru	0	8
	0	ંંડ		003	0	237 51	0	Ő			0	2
ANESVILLE										1999) ABAN MEDING 1993	an a she a she an a she an a she a she a she a she	
TATEWIDE	18	3,083	20,104	23,855	31,806	20,055	977	5	54	158	5,262	105,3

MUNICIPAL COURTS - F.E.D. CASES STATEWIDE NEW CASES FILED AND TOTAL TERMINATIONS COMPARISON 1996 - 2000



DNEW CASES FILED DTOTAL TERMINATIONS

MUNICIPAL COURTS - OTHER CIVIL CASES STATEWIDE NEW CASES FILED AND TOTAL TERMINATIONS COMPARISON 1996 - 2000



DNEW CASES FILED DTOTAL TERMINATIONS

MUNICIPAL COURTS OTHER CIVIL OVERALL CASELOADS 2000

	CASES PENDING	NEW	REACTIVATIONS AND	ΤΟΤΑL	TOTAL TERMIN-	CLEARANCE	CASES PENDING	CASES PENDING BEYOND TIME
<u>COURT</u>	<u>JANUARY I</u>	<u>FILINGS</u>	<u>TRANSFERS</u>	<u>CASES</u>	<u>ATIONS</u>	<u>RATE</u>	<u>DECEMBER 31</u>	<u>GUIDELINES</u>
AKRON ALLIANCE	41	287 22	3	333 28	296 23	101.4% 100.0%	37 5	0 0
ALLIANCE	5 2	22	0	20	2.3 27	100.0%	2	o se so
ASHTABULA	39	105	1	145	<u>-</u> 95	89.6%	50	13
ATHENS COUNTY	5	10	3	18	16	123.1%	2	0
AUGLAIZE COUNTY	4	14	0	18	12	85.7%	6 	0
AVON LAKE	6	26	0	32	20	76.9%	12	0
BARBERTON BEDFORD	5 3	32 27	0 0	37 30	34 30	106.3% 111.1%	3 0	0
BELLEFONTAINE	17	21 21	0 0	30 38	33	157.1%	5	0
BELLEVUE	0	2	ő	2	2	100.0%	Ō	Ő
BEREA	15	109	2	126	86	77.5%	40	0
BOWLING GREEN	4	21	0	25	24	114.3%	1	0
BRYAN	0	10	3 New York Alter States and States	13	13 america (a 1 3 and	100.0%	0 1935 (1957) (1957) (1957)	0 National Association of the second second second second second second second second second second second second
CAMBRIDGE	5	21	0	26	21	100.0% 0.0%	5 1	0 0
CAMPBELL CANTON	0 0	1 96	0 0	1 96	0 96	100.0%	0	0
CELINA	0 5	25	1	30 31	21	80.8%	10	0 0
CHAMPAIGN COUNTY	7	- 8	Ó	15	11	137.5%	4	0
CHARDON	5	36	0	41	34	94.4%	7	0
CHILLICOTHE	11	4	0	15	13	325.0%	2 2	0
CIRCLEVILLE	7	16 21	0 0	23 27	18 24	112.5% 114.3%	5 3	0 0
CLARK COUNTY CLERMONT COUNTY	6 310	21 793	0 89	27 1,192	24 880	114.3% 99.8%	3 312	6
CLEVELAND	418	3,198	11	3,627	3,373	105.1%	254	ŏ
CLEVELAND HEIGHTS	4	63	0	67	59	93.7%	8	0
CLEVELAND HOUSING	101	92	6	199	77	78.6%	122	18
CLINTON COUNTY	7	32	0	39	26	81.3%	13	0 National Activity of the state of the second second second second second second second second second second sec
CONNEAUT	3	7	0	10	8	114.3%	2	0
COSHOCTON CRAWFORD COUNTY	5	32 46	2 0	39 52	38 43	111.8% 93.5%	1 9	0 0
CUYAHOGA FALLS	0 22	40 118	0	140	115	97.5%	25	0
DAYTON	157	85	999	1,241	1,134	104.6%	107	0
DEFIANCE	13	65	0	78	67	103.1%	11	0
DELAWARE	2	27	1	30	26	92.9%	4	0
EAST CLEVELAND	15	17 Antonio 24 -	0 Andreas and the second second second second second second second second second second second second second secon	32	20	117.6%	12	0
EAST LIVERPOOL EATON	4 8	15 19	0 4	19 31	13 26	86.7% 113.0%	6 5	0 0
ELYRIA	o 16	43	23	82	20 67	101.5%	15	ŏ
EUCLID	3	32	0 0	35	33	103.1%	2	0
FAIRBORN	14	30	2	46	38	118.8%	8	0
FAIRFIELD	24	32	l Natura a serie a serie a serie da de la defe	57	50	151.5%	7	2
FINDLAY	2	a 3	6	11	10	111.1%	1	0
FOSTORIA	0 5	25 20	1	26 25	24 15	92.3% 75.0%	2 10	0
FRANKLIN FRANKLIN COUNTY		20 771	173	25 1,647	15 1,276	135.2%	371	235
FRANKLIN CO. ENVIRO.	93	241	64	398	398	130.5%	0	Ō
FREMONT	1	19	1	21	16	80.0%	5	0
GALLIPOLIS	997	1,050	154	2,201	1,739	144.4%	462	17
GARFIELD HEIGHTS	3	69	l New contract of the second	73 1211/1010-00-00-00-00-00-00-00-00-00-00-00-00	68	97.1%	5 Second Constants Streetworks	0 National Anna Anna Anna Anna Anna Anna Anna A
GIRARD	100	21	0	22	19	90.5%	3	0
HAMILTON HAMILTON COUNTY	100 274	61 -492	2 0	163 766	131 399	207.9% 81.1%	32 367	0 0
HARDIN COUNTY	2/4 2	492 19	0	700 21	15	78.9%	307 6	0
HILLSBORO	108	334	i a si i sa si s	443	317	94.6%	126	ŏ
HOCKING COUNTY	3	11	1	15	7	58.3%	8	2
HURON	14	48	0	62	45	93.8%	17	0
IRONTON	0	0	0	0	0 establishe valetiliter	Setting a state of the setting of the setting of the setting of the set of the set of the setting of the set	0	0
JACKSON COUNTY KETTERING	133 27	358 224	30 4	521 255	444 232	114.4% 101.8%	77 23	25 0
LAKEWOOD	19	224	$\overset{1}{0}$	200 39	232 17	85.0%	23 22	ŏ
anna an Thurse an an ann an an an ann an an ann an ann	er en en en en rikkende in die	a ang sang sang sang sang sang sang sang	a na anti-anti-ana ang Pangana (1966). Ng Pangana (1966)		a mara sa kata mina kata kata kata kata kata kata kata ka	a an an an an an ann an Arthraigh an Arthraigh an An Ann an	an an ann an guad an an 19 46 a nn an An Airtí	an an an an ann an Anna an Air an Air an Air an Air an Air an Air an Air an Air an Air an Air an Air an Air an

MUNICIPAL COURTS OTHER CIVIL OVERALL CASELOADS (continued) 2000

	CASES PENDING	NEW	REACTIVATIONS AND	TOTAL	TOTAL TERMIN-	CLEARANCE	CASES PENDING	CASES PEND BEYOND TH
COURT	JANUARY I	<u>FILINGS</u>	TRANSFERS	CASES	ATIONS	<u>RATE</u>	<u>DECEMBER 31</u>	GUIDELIN
ANCASTER (Fairfield County) 6	49	1	56	50	100.0%	6	0
AWRENCE COUNTY	7	7	2	16	14	155.6%	2	0
EBANON	174	112	2	288	101	88.6%	187	168
JCKING COUNTY	3	18	0	21	17	94.4%	4	0
.IMA	118 113	59 168	0	177 281	157 26	266.1% 15.5%	20 255	0 0
ORAIN YNDHURST	40	210	0	201	20 187	15.3% 89.0%	255 63	0
ADISON COUNTY	-10	-14	ő	17	107	100.0%	3	Ő
ANSFIELD	718	1,389	3 constant and the second second	2,110	1,383	99.4%	727	0
ARIETTA	4	0	13	<u></u> 17	12	92.3%	5	0
MARION	132	449	3	584	498	110.2%	86	0
MARYSVILLE	4	5	0	9	9	180.0%	0	0
AASON	73	163	6	242	123	72.8%	119	33
IASSILLON	8	132	0	140	124	93.9%	16	0
AUMEE	0	27	5 1996 - 1997 - 1997 - 1997 - 1997 - 1997 - 1997 - 1997 - 1997 - 1997 - 1997 - 1997 - 1997 - 1997 - 1997 - 1997	32	32	100.0%	0	0
IEDINA IENTOR	155	794	6 0	955	791	98.9%	164	11 0
IENTOR IIAMI	7 624	19 36	70	26 730	20 84	105.3% 79.2%	6 646	0
MAMISBURG	624 304		70 12	1,120	04 708	19.2% 86.8%	040 412	U 0
AIDDLETOWN	0	10	2	1,120	12	100.0%	0	0
IOUNT VERNON	129	486	8 8	623	449	90.9%	174	6
IAPOLEON	9	40	0	49	32	80.0%	17	0
IEW PHILADELPHIA	11	176	1	188	168	94.9%	20	0
IEWTON FALLS	0	13	0	13	11	84.6%	2	0
ILES	4	12	0	16	16	133.3%	0	0
IORWALK	5	34	0	39	26	76.5%	13	0
AKWOOD	14 	46	0 20. – 10. – 10. – 10. – 10. – 10. – 10. – 10. – 10. – 10. – 10. – 10. – 10. – 10. – 10. – 10. – 10. – 10. – 10.	60	35	76.1%	25 3 million - Stevenson - Star	0
BERLIN	53	14	0 0	67	11	78.6%	56	0
REGON	3	32 5	0 11	35 31	30 16	93.8% 100.0%	5 15	0
TTAWA COUNTY AINESVILLE	15 6	5 68	9 9	83	10 73	100.0% 94.8%	15 10	9 0
ARMA	32	165	, 0	197	156	94.5%	41	0 0
ERRYSBURG	10	33	0 0	e e e e e e e e e e e e e e e e e e e	36	109.1%	7	
ORTAGE CO KENT	89	746	Ō	835	797	106.8%	38	29
ORTAGE CO RAV.	41	1,581	0	1,622	1,618	102.3%	4	1
ORTSMOUTH	33	79	3	115	63	76.8%	52	5
OCKY RIVER	20	128	2	150	125	96.2%	25	0
ANDUSKY	0	18	0	- 18	18	100.0%	0	0
HAKER HEIGHTS	6	22	0 	28	18 	81.8%	10	0 Markana (1997) (1997)
HELBY	3		0	4	4	400.0%	0	0
IDNEY	3 	13	0	16	15	115.4%	1	0 2000-000-000
OUTH EUCLID TEUBENVILLE	117	26 238	0	28 356	28 219	107.7% 91.6%	0 137	0 0
TRUTHERS	117 6	230 6	1 0	12	219 5	83.3%	137	4
YLVANIA	2	3	0	• • 5	5 s	166.7%	0	0
IFFIN	s s	68	e sa i	74	68	98.6%	6	Ő
OLEDO	5	197	468	670	668	100.5%	2	0
OLEDO HOUSING	0	0	1	<u> </u>		100.0%	0	0
PPER SANDUSKY	48	193	0	241	187	96.9%	54	0
AN WERT COUNTY	2	21	0	23	22	104.8%	1	ļ
ANDALIA	16	124	0	140	115 Marka Solar	92.7%	25	0
ERMILION	0	120	0	7	6	85.7%	1	0
'ADSWORTH ' ARREN	20 11	132 42	0	152	120 48	90.9%	32	0 0
AKKEN ASHINGTON CH.	11	42 4	0 0	53 5	48 3	114.3% 75.0%	5 2	0
ASHINGTON CH.	87		0	123	50	138.9%	73	0 2
ATRECOUNTY	6	50 67	2	75	50 68	98.6%	7 5 7	0 0
ENIA	76	43	<u>.</u>	122	105	228.3%	17	an an an an an an an an an an an an an a
OUNGSTOWN	158	20	0	178	2	10.0%	176	0
ANESVILLE	147	1,003	0	1,150	1,058	105.5%	92	0
FATEWIDE	7,497	19,880	2,227	29,604	23,071	104.4%	6,533	579

MUNICIPAL COURTS OTHER CIVIL TERMINATIONS 2000

			DEFAUL				T OTHER				BANKRU 411. STAY/IN	TER- C	OTHER	TOTAL
JU. COURT TRI		OURT - RIAL -	HEARING BY JUDG			PROS- UTION	DISMIS SALS	5- FERRE OUT					ERMIN- ITIONS	TERMIN- ATIONS
	0	0	151	113		18					0	0	8	296
ALLIANCE	0	1	16	a reason and magnetic reasonable	a da ser a	2	4	4 (والمرجان والمراجع والمراجع	0	0	0	0	23
	0	0	22	e fer ander de service en europ	destre et et et et	0		an na hara na santa sa	and a state of the second second second second second second second second second second second second second s	a dan sa kasar sa sa sa sa sa sa sa sa sa sa sa sa sa	ander de la servició de servic	0	2	27
and a second second second second second second second second second second second second second second second	0 0	0 0	6 4	a a tao ing panaharan di sa		0 0	25	and the second second	entre a stra	Contraction and the second	-	0 0	64 6	95 16
See constitution of the second state of the second state of the second state of the second seco	0	0 0	≈®≊≈≈≎™ 5	de las cores decretados.	rear recei	аУерана 0	42,929,929 	and the second of	ur e a ferrañ rener berez	 An example of the second s	and the second second second second	9	6	12
AVON LAKE	0	0	13	1		0	6	5 ()	0)	0	0	20
	0	0	29	the second second second second second second second second second second second second second second second s		0	5 1999-1999-1997				en el se ser remain a la sec	0	0	34
	0 0	0 0	0 8	contraction of the second	and the desired sectors	1 3	(6	and the second second second second second second second second second second second second second second second	and a state of the second state	arcontesto os su de Con	en de la martina de la compañía de l	0 0	29 16	30 33
	0	Ő	2	and the second second second second		0	a sai		ning and a second second second second second second second second second second second second second second s	For some some some of the second		0	- 0	2
and a second second second second second second second second second second second second second second second	0	0	0	and the second second second second		0	8	A second second second			en en en en en en en en en en en en en e	0	76	86
	0	0 0	8		and the states of the second sec	0	< 2 1	a de la construction de	eren ander andere andere		an terber bereiten aus der bestellte	0 0	13 6	24 13
- A to Manual and the second of the second state of the second state of the second state of the second state of	0 0	2	5	en an eine en de les la set d'ante		1	1 ۱۹		and the second second second second	and a second second second second	and the second sec	0	្លឹ	21
and where the second state of the second second second second second second second second second second second	0	0	0	0	su di≫sta siden } 	0	C	ana tanàna amin'ny saratra.)	0 ())	0	0	0
states are received a subflace state or a state of the received state and the state of the state	0	0	96	and the second second	a tea a tea de tea tea te	0	Ç		ana titta a dana	an an an an an an an an an an an an an a	an na sana ang sa sa sa sa sa sa sa sa sa sa sa sa sa	0	0	96
and benchmer to be a subsequence of the second second second second second second second second second second s	0 0	3 2	10	0 0		0 2	6	en en en en en en en en en en en en en e	Na atalah sa turu turu turut.	 A submitte station 	en alter in estart estarta i statute en	0 0	2 2	21 11
stand of the second standard of the second standard standard standard standard standard standard standard standa	0 0	4 2	4 10	0	consistence channel	0 0	4 18		and the second second second second second second second second second second second second second second second	0 (era and a construction were	988668465 1	2 ≤ 3	34
	0	0	4	3		0	6	o C	an shekara a sa	ana katalah sa katalah	e entre e	0	0	13
	0 0	0 1	14	1 8	Astronomia	0	3			0 (0 (0 0	0 0	18 24
	0 0	25	7 378	ه 12	and the state of the state of the	1 22	245	e este en ser se se se se se se se se se se se se se	e ordese e se	u) (n provinsta servinsta provins	0 0	197	24 880
- contract states are supply to state a supply to supply a supply of a constant of the supply of	0	ોં	0	58		26	210	e an an an an an	an e la serve de la serve	0 (The constraint for the strength		3,046	3,373
research and a second design of the second second second second second second second second second second second	0	0	0	39		0	0	A CONTRACTOR OF A DESCRIPTION	ender alle state and state) (en anno 11 an taoine an taoine an taoine an taoine an taoine an taoine an taoine an taoine an taoine an taoine a	0 2010-01-047/10	20	59
The Development of the second second second second bible of the second second second second second second second	0 5	25 9	8 2	0 0	nor environdes e	17 0	7 10	and the second states of the	adar taga na shi ya wa sh) () (and the second sec	2 D	14 0	77 26
When a second state of the first second state state of the second state of the second state of the second state	0 0	9 0	$\hat{\bar{7}}$	0		0	10	and the state of the second			succession and succession)	0	8
and a straining a straining straining of a factor and straining or sector share of a straining strain	0	4	25	0	er ne hvir en ver L	0	7	' 0	energy and a star frage) 1)) 	1	38
standing and the second second second second second second second second second second second second second sec	0	0	43	0	and the second second	0	0	The second second	the state of the second second second)	services of the service services)	0	43
	0 0	0 0	24	0 17		28	5	and the second second) ()	حمين فيحتجز ويربعه))	85 1,027	115
	0	0	13	0	en de la companya de la companya de la companya de la companya de la companya de la companya de la companya de	⊘s ∡ ≪⊴ 7	17) (en de contra contra de se))	30	67
	0	0	0	0	and Spectra	0	1	ernege sterrer strategi	and the second second) (and a state of the state of the state of the state of the state of the state of the state of the state of the s	2	25	26
and a second second second second second second second second second second second second second second second	0 0	0 0	16 9	2 0	ere er en state	0	0 1	فمرقع والمرجب والمقارب) 2) 0	e e e la companya de))	0 1	20 13
a na na mananananananananananananananan karananan karananan karanan karanan karanan karanan karanan karana kara	0 0	0 0	24	0 0	a second second second	4 0	1. 	۷ ا	and the second second) (and the second second of the second se	and a second	0	26
ELYRIA	0	0	0	2		l I	5	0)0	((((((((((((((((((()	59	67
	0 9	2	26	0	Acres and the	2	3 Si Si			an an an an an an an an an an a' bh) (dageslages)	0 19	33 38	
FAIRBORN FAIRFIELD	-19-57-59-58	0 0	2 19	0 5	ana na silana	2 0	15 7		eres das substances da	alleona anna a' ann ann a' a' a' a' a' a' a' a' a' a' a' a' a'	~~~~~~~~~~~~~~~~~~~~~~~~~~~~~~~~~~~~~~~	ellen staar de l	19 18	50
)	Ĵ	0	0		0	2) 0			7	10
construction and the second second second second second second second second second second second second second)	0	16	0		0	2			and and the second state			6	24
Construction of the second second second second second second second second second second second second second))	1 24		7 276	والمتحد والمراجع والمراجع	0 17	4 150	and a subset of the) 2 0	ada a ser a construction de la serie de la serie de la serie de la serie de la serie de la serie de la serie d		0 701	15 1,276
server a fundamental server and the server server and a statement of a server server and the server and the ser	,)	24 0	4	0		0	32		a contra contra contrato.	and the second sec	and the second second second second		335	398
)	1	9	0	11. A. A. A. A. A. A. A.	0	4	0		search and a search and and a	and shall a share		2	16
 An advance of the second state of			1,387	0	Charles and and an	19	308	n, na an ann an seach a		the construction and a			3	1,739
GARFIELD HEIGHTS (GIRARD (,)::::::::::::::::::::::::::::::::::::	0	1 4	0 0	A second second second	0 0	1 1	0 1) (a state of an and set of a set	at the termine of a		66 13	68 19
HAMILTON (*************)	0	11	0	de concerce o	0	9	0	(0	() 	111	131
And the second second second second second second second second second second second second second second second)	0	398	0	attan araadaa	્રાટ્ટ	0	a construction for the second		 Details must according to accor	and a second second second second second		0	399
HARDIN COUNTY (HILLSBORO () }	1	6 238	0		0 0	6 62						2	15 317
HOCKING COUNTY (erendaere heren	0 0	220 3	0 0	e de la complete	0 0	-02 3				the second second	an serenante	200 0 003 	~~~?! <i>!</i> 7
HURON) S	0	35	0		0	8	0	C	0			1	45
IRONTON () 2014-144	0 1010	0	0	ang situ an	0	0	0	0 400-000-000	A R R AR RAN AND A R R R R	0 eternolisionalisionalisionalisionalisionalisionalisionalisionalisionalisionalisionalisionalisionalisionalisional		0	0 56653665
JACKSON COUNTY I KETTERING ((사람이전))	् <u>।</u> ।	303 0	0 0		0 1	90 227	0 0	tere when the strain be-	the second second second second	ene alena este energia esta esta est		43 3	444 232
LAKEWOOD		0	ĺ2	ŏ	1. 10 A. A. A. A.	Ò	5	0					Ő	17

MUNICIPAL COURTS OTHER CIVIL TERMINATIONS (continued) 2000

										BANKRUP	TCY	
COURT	JURY TRIAL		DEFAULT F HEARING BY JUDGE	HEARING	BY OF PR	OS- DISMI	S- FERRE		GE ABILI		RY TERMIN	- TERMI
LANCASTER (Fairfeild Cour		<u>- 19</u> 19			<u>ate ecote</u> 0		<u>. 001</u> .6 (<u>RAL OF PA</u> 0	<u>кп лерьлі</u> 0 0		
LAWRENCE COUNTY	(y) 0	0	the second the second second	a de la completa de l	0	0 2	an anal in an an an an	, jastas s	0	0 0	a second s	and the factor and
LEBANON	7	1			2	10	7 4	and a state of the state of the state of the state of the state of the state of the state of the state of the s	0	0 1	2	
LICKING COUNTY	0	3			0	0	en de l'estre aneces)	0	0 0	dependence of the second second second second second second second second second second second second second s	www.com.com.com.com.com.com.com.com.com.com
LIMA	0 0800000	0	wartan at the terminal		l Actorio contectas	and a the second	9 (Sztorski kali staturski s	and a subset of a second	0 Maritaliai	0 0	144	en en en en en en en en en en en en en e
<mark>LORAIN</mark> LYNDHURST	0	0 0	ees a strategy de la	2	0	eren en el constantes	4 (4 (san con na theor	0 0	0 2 0 0	0 181	entres entre provis
MADISON COUNTY	ŏ	4	and the second state of the second states of	and the second second second second	n N	and a second second second	5	a at a strand and	0	0 0	0	and a set of the second second
MANSFIELD	0	33	elense aller og elense elense allere alle	49:	au el tarre el terre el terre el terre	our de case entreses	contraction contraction	ana ang pangangang	0	0 10	55	and the second second second
MARIETTA	0	0	9	(0	1	2 () A second	0	0 0	0	
MARION	0	0	a contra con contra la contra de la contra de la contra de la contra de la contra de la contra de la contra de	ang sang sang sang sang sang sang sang s] Dolanda interator	0 1	and a state of	end ware in the system	0	0 0	36	e de la companya de la companya de la companya de la companya de la companya de la companya de la companya de l
MARYSVILLE MASON	0 0	0 0	ويريب ويحدث والمركب والمركب والمنادية	an an an an an an an an an an an an an a)	0	1		0	0 0	0	
MASSILLON	Ő	0	en anderen anderen der	48	and the second second second second	4 1 2	0 3 7 0		0	0 1 0 4	03	a second a second second second second second second second second second second second second second second s
MAUMEE	0	8) (energia disersi serengan	a se de la calega de la calega de la calega de la calega de la calega de la calega de la calega de la calega d La calega de la caleg	, o 0 0	ويشابه المعرب فالراجين المس	energy and a state of the	0 0	24 24	en net en et antes
MEDINA	0	0		25	1 2	0 15	en de la company de la company de la	end a substance of the	and a second second second	0 6	0	and a second state of the
MENTOR	0		0	(at a suit le statut de se	e de la constante de la constan	0 0		and a contract of the second	0 0	19	and and a second second
MIAMI	0	2	an a Bana an an an an an an an an an an an an	(to optimize the second second second	0 2	en hannen bit verster en sen here		a sea construction data se conser	0 5	47	a construction de la construcción
MIAMISBURG MIDDLETOWN	0 0	286 1	ويرجعه والمتحم والمحمد والمحمد والمحار)	and the second sec	06	dia kaominina dia kaominina dia		and a second second second second second second second second second second second second second second second	0 0	0	
MOUNT VERNON	U 0	1 0	0 309	<u>؛</u> (an an an an an an an an an an an an an a	0 7 9	3 0 8 0	en el marine de la comp	e se	0 0 0 2	0 2	a tha - a thracta she
NAPOLEON	ŏ	ŏ	the second second second second			en an	0	and the second second second second second second second second second second second second second second second	and the second second second	0 0	10	3. 1. 1. 1. 1. 1. 1.
NEW PHILADELPHIA	0	0	and a provinsion of the state	151	a second second second	0	t 0	and the second state	an an an an an an an an an an an an an a	0 0	2	1
NEWTON FALLS	0	2	9	C		0	0 0		0	0 0	0	
NILES	0	0	- exected in the factor	0	ent and statements.	0	-	en an en en	ere and a state of a second	0 0	15	and an inclusion of
NORWALK	0	19		0	er al anna a' ann a' ann a' an	an na sanatan Masi	1	order son der state	a antica de la construcción de la construcción de la construcción de la construcción de la construcción de la c	0 0	0	entre des services
DAKWOOD DBERLIN	0 0	2	11 7	0 0	a construction of the second	5 16 0	da secuencia en esta e	and the second of the	Construction of the second second	$\begin{array}{ccc} 0 & 0 \\ 0 & 1 \end{array}$	0 0	
DREGON	0 0	0 0		0 0	an ada ana anan	0 20	- 1993 (1994) (1993) (1993) 1995 (1994) (1995) (1995)	anto cos crosses.	والمركبة المستوات ويسترب والور	$\begin{array}{c} 0 \\ 0 \\ 0 \end{array}$	9 0	
OTTAWA COUNTY	Ő	s j	2	Ő	en an an an an an an an an an	2 -		end a second second second	The second second second	0 0	2	
PAINESVILLE	1	, and a state of the state of the state of the state of the state of the state of the state of the state of the	0	1	The formation with the	3 14	server be root a realize	anne en tresteren	annes d'endlige annes	0 0	53	
PARMA	0	0	0	67		4 60) 0	8.40.648	0	0 0	25	1
PERRYSBURG	0	0	0	0	e a service a la service de la service	0 (· · · · · · · · · · · · · · · · · · ·	en est de la de la classe	e da este e a ser a care e	0 0	36	
PORTAGE CO KENT PORTAGE CO RAV,	0 0	0	0	0		0 795	e a stra e servicio de servicio	se porte persona	eke heredige verseel kerede	0 0	2	7
ORTSMOUTH	0	0 23	0 12	1 0	the second second second second	3 1,597 6 13	and and and and and a second	a second to the second	and some enders the state of	0 0 0 3	17 6	1,6
ROCKY RIVER	0	108	ر ک ې د دورې د ا	0	a construction and a second	7 9	e en la construction de la section	or a subsequence	and the second second second second	0 0	0 0	9.00000 11
ANDUSKY	0	0	18	0	en en al construction de la construcción de la construcción de la construcción de la construcción de la constru	0 (ente contractor de	e a transfer a second	والمحاور والمحمد وروار المحمد والم	0 0	Ő	
HAKER HEIGHTS	0	0	0	6) 1	0	()	0 0	11	
HELBY	0	0	4	0	 Provide Contraction Contraction) (e a companya da angla sa	en en en en en en en en en en en en en e	and an an and a constrained	0 C	. 0	
SIDNEY OUTH EUCLID	0	1	0	0) 14) 0	0	
TEUBENVILLE	0 0	0	12 172	1 0) 1) 32	and the second second data and the second second	man and the strategy	en ander en state en ser en en en en en en en en en en en en en) 3) 8	11 5	2 21
TRUTHERS	Ő	0	3	ů 0)	www.comercie.com	, ())		 649-649-64
YLVANIA	0	0	84 (2008) 2008 1	0) 4) •	and the second second second second second second second second second second second second second second second) 0	0	nan et estadoren A
IFFIN	0	1	0	0		1 6	0	(And a second second second second second second second second second second second second second second second	0 0	57	
OLEDO	0	0	3 Anto este da care	0	and the second second second second second second second second second second second second second second second				and the second second second second) 1	660	66
OLEDO HOUSING	0	, 0	0	0	a succession of a strength) 0		(a se terre esta esta esta esta) 0		
IPPER SANDUSKY AN WERT COUNTY	1	3	140 19	0 0		and the second second second) 5000000	dealers and the second second		7 2000-00-00-00-00-00-00-00-00-00-00-00-00	18
AN WERT COUNTY	0 0	0 0	19 9	0 78		and the second second second second) (e internetionen andere internetionen.	na de contra en la contra contra contra	0 0	2
ERMILION	Ő	Ő	Ś	0		A REAL PROPERTY AND A REAL PROPERTY.		Ċ	A second second second second	a a cara a cara da da cara da c	, i	
ADSWORTH	0	2	80	0	() 24	e na a conserva a codas	C	e contra contra contra el) 1	13	12
ARREN	0	- 15	6	0	and the second second second	an da bada an Bian	en a construction and and and	C	a na shin ser a shekara sa sa s	water a standard standard standard	9	4
ASHINGTON CH.	0	0	2	0	1 גראי איז איז איז איז		A second second second	0	and the state of the second of		0	and the second
AYNE COUNTY /ILLOUGHBY	0	18	0	0	Ċ		0	0	and the second second second			S
ENIA	0 0	0 1	2 5	0 0) 1			0 0	and the second second second second	the second second second second second second second second second second second second second second second se	60 85	6 10
OUNGSTOWN	0	0	0	1. 1	940,000,000,000,000 () ()	Contraction and the second second second second second second second second second second second second second	0	0	ear an an a bhailtean	an an an an an an an an an an an an an a	83 1	
ANESVILLE	0	67	885	Ò	Ċ	ere that a second second		Ő		e de la contra de la contra de la contra de la contra de la contra de la contra de la contra de la contra de la	İ	1,05
TATEWIDE	17	732	7,220	1,461	532	400 - 100 - 100 - 100 - 100 - 100 - 100 - 100 - 100 - 100 - 100 - 100 - 100 - 100 - 100 - 100 - 100 - 100 - 100	75	3			7,678	23,07
21			.,	-,		2,200	,5	5	2-	1 4. T	.,070	20,00

MUNICIPAL COURTS SMALL CLAIMS OVERALL CASELOADS 2000

	CASES PENDING	NEW	REACTIVATIONS AND	TOTAL	TOTAL TERMIN-	CLEARANCE	CASES PENDING	CASES PENDI BEYOND TIM
<u>COURT</u>	<u>JANUARY I</u>	<u>FILINGS</u>	<u>TRANSFERS</u>	<u>CASES</u>	<u>ATIONS</u>	<u>RATE</u>	<u>DECEMBER 31</u>	<u>GUIDELINES</u>
AKRON Alliance	398 26	1,888 597	9 3	2,295 626	1,809 484	95,4% 80,7%	486 142	0 0
ASHLAND	20 76	456	2	534	464	100.4%	74	0
ASHTABULA	61	347	3 ann an Annaichtean br>Annaichtean Annaichtean An	411	348	99,4%	63	14
ATHENS COUNTY	77	340	8	425	361	103.7%	64	0
AUGLAIZE COUNTY	45	336	13	394	249	71.3%	145	0
AVON LAKE	10	82		93	88	106.0%	5	0
BARBERTON	161	635	0	796	644	101.4%	152	0
BEDFORD	154	1,140	0	1,294	991	86.9%	303	0
BELLEFONTAINE	200	1,740	0	1,940	1,752	100.7%	188	0
BELLEVUE	17	138	0	155	152	110.1%	3	0
BEREA	391	1,107	68 68	1,566	1,066	90.7%	500	0
BOWLING GREEN	199	454	0	653	590	130.0%	63	0
BRYAN	101 	733	11 Second Second	845	695	93.4%	150	1
CAMBRIDGE CAMPBELL	29 17	268 39	0 0	298 56	277 48	103.0% 123.1%	21 8	
CAMPBELL	2.112	1,279	0	3,391	48 3,260	254.9%	131	0 0
CELINA	2,112 59	416	0	475	5,200 409	234.9% 98.3%	151 66	0 10
CHAMPAIGN COUNTY	24	352	0 0	376	340	96.6%	36	0
CHARDON	101	558	7	666	578	102.3%	88	0
HILLICOTHE	47	127	0	174	174	137.0%	0	0
SIRCLEVILLE	211	398	10	619	522	127.9%	97	0
LARK COUNTY	129	501	10	640	498	97.5%	142	0
LERMONT COUNTY	162	901	57	1,120	949	99.1%	171	9
LEVELAND	797	4,645	37	5,479	4,202	89.7%	1,277	0
CLEVELAND HEIGHTS	102	298	0	400	342	114.8%	58	0
LEVELAND HOUSING	0	() () () () () () () () () () () () () (0	0	0		0	0
LINTON COUNTY	98	611	0	709	631	103.3%	78	0
ONNEAUT	7	162	0	169	145	89.5%	24	0
OSHOCTON RAWFORD COUNTY	30 61	274 451	0	304 512	294 464	107.3%	10 61	0 0
WYAHOGA FALLS	324	4 31 776	0 2	1,102	451 802	100.0%	300	0 0
AYTON	524 714	1.024	ő	1,102	1,095	105.176	643	0
DEFIANCE	93	706	1 - 1	800	681	96.3%	045 119	••••••••••••••••••••••••••••••••••••••
DELAWARE	48	319		370	341	105.9%	29	i i
AST CLEVELAND	450	779	0	1,229	770	98.8%	459	0
AST LIVERPOOL	14	59		74	74	123.3%	0	0
ATON	123	198	0	321	204	103.0%	117	0
LYRIA	290	1,048	0	1,338	998	95.2%	340	0
UCLID	247	534	0	781	630	118.0%	151	0
AIRBORN	93	573	5	671	576	99.7%	95	0
AIRFIELD	72	170	1 	243	182	106.4%	61	9
INDLAY	132	857		990	836	97,4%	154	I. Second
OSTORIA	39	186	0	225	205	110.2%	20	0
RANKLIN RANKLIN COUNTY	13 3,015	81	0	94	68	84.0%	26	0
RANKLIN COUNTY RANKLIN CO. ENVIRO.	and the second second second second	8,278	114	11,407	8,825	105.2%	2,582	949 0
REMONT	0 76	0 522	0 10	0 608	0 541	101.7%	0 67	0
ALLIPOLIS	103	575	10	694	535	90.5%	159	8
ARFIELD HEIGHTS	322	1,437	35	1,794	1,497	101.7%	297	0
IRARD	23	371		395	338	90.9%	57	13
AMILTON	341	1,317	15	1,673	1,338	100.5%	335	0
AMILTON COUNTY	1,694	5,064	174	6,932	4,907	93.7%	2,025	0
ARDIN COUNTY	35	376	0	411	330	87.8%	81	0
ILLSBORO	50	369	0	419	358	97.0%	61	0
OCKING COUNTY	49	228	17	294	233	95.1%	61	22
URON	7	228	0	235	220	96.5%	15	0
ONTON	23	156	0	179	148	94.9%	31	0
CKSON COUNTY	177	845	75	1,097	1,009	109.7%	88	π
we want the state of the state		the second second second second second	6	742	623	104.9%	119	0
ETTERING AKEWOOD	148 593	588 1,009	6 2	742 1,604	623 1,385	104.9% 137.0%	119 219	Š

MUNICIPAL COURTS SMALL CLAIMS OVERALL CASELOADS (continued) 2000

	CASES PENDING	NEW	REACTIVATIONS AND	TOTAL	TOTAL TERMIN-	CLEARANCE	CASES PENDING	CASES PEND. BEYOND TH
	<u>JANUARY I</u>	<u>FILINGS</u>	<u>TRANSFERS</u>	<u>CASES</u>	<u>ATIONS</u>	<u>RATE</u>	DECEMBER 31	<u>GUIDELINI</u>
NCASTER (Fairfield County)	72	426	14	512	450	102.3%	62	0
WRENCE COUNTY BANON	78 94	238 221	52 3	368 318	291 215	100.3% 96.0%	77 103	-10 49
EKING COUNTY	94 148-	1,180		1,328	1,173	90.0% 99.4%	103	49 0
MA	170	745	12	928	750	99.1%	178	0
RAIN	1,067	411	Ő	1,478	420	102,2%	1,058	0
NDHURST	90	600	0	690	571	95.2%	119	0
ADISON COUNTY	19	205	1	225	194	94,2%	31	0
NSFIELD	300	1,668	9	1,977	1,751	104.4%	226	0
RIETTA	78	597	0	675	581	97,3%	94	12
ARION	144	527	1 	672	598	113.3%	74	0
RYSVILLE	29	228	0	257	197	86.4%	60	0
ASON ASSILLON	31 137	137	0 1	168	129 C12	94.2%	39	5
NUMEE	137 71	665 243	0	803 314	643 265	96,5% 109.1%	160 49	0
DINA	126	243 518	2	646	265 524	109.1%	49 122	10
NTOR	140 37	416	9	462	397	93.4%	122 65	0.
AMI	818	576	85	1,479	542	82.0%	937	Ő
AMISBURG	58	165	1	224	162	97.6%	62	0
DDLETOWN	104	770	5	879	770	99.4%	109	0
OUNT VERNON	52	279	1	332	295	105.4%	37	0
POLEON	83	628	0	711	592	94,3%	119	0
W PHILADELPHIA	117	582	2	701	495	84.8%	206	0
WTON FALLS	10	114	0	124	98	86.0%	26	0
JES	78	352	2 ritro ditamoni arradiate animati	432	362	102.3%	70	0
RWALK	53	426	area e l ora e	480	436	102.1%	44	0
KWOOD	0	22	0	22	22	100.0%	0	0
ERLIN EGON	91 19	180 114	0	271 133	194	107.8%	77	0
FAWA COUNTY	19 29	114	0	133	117 170	102.6%	16 28	0
NESVILLE	42	352	19	413	170 390	105.1%	20	1 0
RMA	104	988	4	1,096	934	94.2%	162	0
RYSBURG	66	215	1999 - San San San San San San San San San San	281	253	117.7%	28	0 0
RTAGE CO KENT	72	292	0	364	311	106.5%	53	6
RTAGE CO RAV.	203	1,116	1	1,320	1,121	100.4%	199	24
RTSMOUTH	180	631	3	814	543	85.6%	271	88
CKY RIVER	158	918	2	1,078	898	97.6%	180	15
NDUSKY	200	1,805	6	2,011	1,621	89.5%	390	0
AKER HEIGHTS	187	967	1 	1,155	971	100.3%	184	0
ELBY	73	301	0	374	311	103.3%	63	3
NEY	102	465	l Repaired and a second	568	459	98.5%	109	0
JTH EUCLID	91	434	3	528	446	102.1%	82	0
UBENVILLE UTHERS	6 62	437 139	0	443	401	91.8%	42	0 34
JVANIA	02 61	411	0 2	201 474	129 439	92.8% 106.3%	72 35	34 0
FIN	50	515	2 1	566	439 495	95.9%		0
.EDO	682	2,623	0	3,305	2,661	101.4%	644	0
EDO HOUSING	0	્યું નું	Ő	1	2,001	100.0%	0	0
PER SANDUSKY	26	190	1	217	194	101.6%	23	0 0
N WERT COUNTY	32	192	0	224	212	110.4%	12	
NDALIA	71	431	5	507	402	92.2%	105	0
RMILION	20	- 86	3	109	98	110.1%	11	0
DSWORTH	27	229	2 2	258	213	92.2%	45	0
RREN	825	1,059	3	1,887	1,648	155.2%	239	55
SHINGTON CH.	88	447	0 Antonio de Alexandro	535	473	105.8%	62	1 NEW 2012
YNE COUNTY LOUGHBY	190	1,542	0	1,732	1,498	97.1%	234	0
ILOUGHBY IIA	61 116	560 226	6 7	627 450	565	99.8%	62	0
na JNGSTOWN	116 98	336 637	0 0	459 735	398 423	116.0% 66.4%	61 312	10 0
IESVILLE	30	233	0	263	423 248	00.4% 106.4%	312 15	0
TEWIDE	23,337	81,900	990	106,227	84,718	102.2%	21,509	1,2

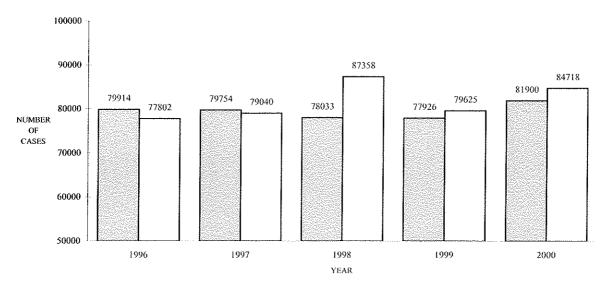
MUNICIPAL COURTS SMALL CLAIMS TERMINATIONS 2000

<u>COURT</u>	HEARING BY JUDGE	HEARING BY <u>MAGISTRATE</u>	TRANSFER TO REGULAR <u>CIVIL DOCKET</u>	DISMISSAL FOR WANT OF <u>PROSECUTION</u>	OTHER DISMIS- <u>SALS</u>	UNAVAIL- ABILITY OF <u>ACCUSED</u>	BANKRUPTCY STAY/INTERLOC- <u>UTORY APPEAL</u>	OTHER TERMIN- <u>ATIONS</u>	TOTAL TERMIN <u>ATIONS</u>
AKRON		1,424	106	125	134	0	3	16	1,809
ALLIANCE	359	0	7	21	94	0	3	0	484
ASHLAND	269	36	0	29	119	0	5	2	460
ASHTABULA	232	0	2	0	109	0	1	4	348
ATHENS COUNTY	217	0	888 8 S	5	126	0	3	5	36
AUGLAIZE COUNTY	156	0	2 sectors and the sectors	8 second a construction de la construcción 8	83	0	0	0 0	249
AVONLAKE	53	0	1	0	30		0	3	88
BARBERTON	385	0	13	23	205	0	1	17	644
BEDFORD	282	353	5	27	291	े । ।	15	17	99
BELLEFONTAINE	1,159	0	1	53	531	0	7	1	1,752
BELLEVUE	110	0	0	0	42	0	0	0	152
BEREA	381	197	50	0	432	0	4	2	1,060
BOWLING GREEN	69	288	4	31	194	0	1	3	59(
BRYAN	392	0	7	25	268	0	3	0	69:
CAMBRIDGE	32	188	0	0	54	0		2	27
CAMPBELL	28	0	0	0	19	0	0	1	48
CANTON	2	1,008	11	3	169	0	0	2,067	3,260
CELINA	252	0	3	1	149	0	3	1	409
CHAMPAIGN COUNTY	. 4	198	3	17	111	0	7	0	34(
CHARDON	14	400	7	6	143	0	I	7	578
CHILLICOTHE	0	84	1	2	83	0	4	0	17
CIRCLEVILLE	2	303	4	0	212	1	0	0	522
CLARK COUNTY	31	260	0	56	150	0	1	0	49
CLERMONT COUNTY	14	477	20	113	272	0	0	53	949
CLEVELAND	0	2,459	1 1	609	807	0	52	264	4,202
CLEVELAND HEIGHTS	3	255	0	3	81	0	0	0	342
CLEVELAND HOUSING	0	0	0	0	0	0	0	0	ં
CLINTON COUNTY	87	322	0	0	222	0	0	0	63
CONNEAUT	-86	0	0	1	58	0	0	0	145
COSHOCTON	196	0	3	3	90	0	2	0	294
RAWFORD COUNTY	426	\sim 1	2	0	21	0	1	0	451
CUYAHOGA FALLS	0	535	10	53	86	0	0	118	802
DAYTON	345	366	53	137	149	44	1	0	1,095
DEFIANCE	27	392	6	65	187	0	4	0	681
DELAWARE		195	0	16	125	0	0	4	341
EAST CLEVELAND	132	395	241	0	0	2	0	0	770
EAST LIVERPOOL	52	0	2	9	11	0	0	0	74
EATON	109	0	0	0	87	0	3	5	204
ELYRIA	0	516	0	28	443	0	4	7	998
UCLID	31	488	0	6	105	0	0	0	630
AIRBORN	101	205	5	29	187	0	10	39	576
AIRFIELD	30	44	2	0	51	0	3	52	182
INDLAY	3	570	19	1	236	0	6	- - 1	836
OSTORIA	131	0	• •	4	67	0	1	1	205
RANKLIN	1	50	0	0	17	0	0	0	68
RANKLIN COUNTY	22	7,104	200	509	34	0	24	932	8,825
RANKLIN CO, ENVIRO.	0	0	0	0	0	0	0	0	0
REMONT	331	0	7	18	65	0	0	120	541
ALLIPOLIS	360	0	0	0	125	47	3	0	535
ARFIELD HEIGHTS	90	794	8	58	520	0	4	23	1,497
IRARD	22	225	11	7	71	0		1	338
AMILTON	0	821	0	183	325	0	0	9	1,338
AMILTON COUNTY	0	4,518	0	389	0	0	0	0	4,907
ARDIN COUNTY	4	245	0	1	79	0	1	0	330
ILLSBORO	229	0	2	0	108	19	0	0	358
OCKING COUNTY	143	0	0	0	86	0	0	4	233
IURON	117	0	0	0	103	0	0	0	220
RONTON	8	89	0	0	51	0	0	0	148
ACKSON COUNTY	652	0	27	0	328	0	2	0	1,009
ETTERING	6	373	8	63	157	0	7	9	623
AKEWOOD	0	448	0	26	327	0	2	582	1,385

MUNICIPAL COURTS SMALL CLAIMS TERMINATIONS (continued) 2000

COURT	HEARING BY JUDGE	HEARING BY MAGISTRATE	TRANSFER TO REGULAR CIVIL DOCKET	DISMISSAL FOR WANT OF PROSECUTION	OTHER DISMIS- SALS	UNAVAIL ABILITY OI	F STAY/INT	ERLOC- TERMI	V- TER
		<u>MAGISTRATE</u>	<u>CIVIL DOCKET</u>		SALS	ACCUSED	<u>UIORY A</u>		
LANCASTER (Fairfield County)		299 29	0	0 Alexandra a calendaria	119	and the second state and second		Contractor in the state of a second	4 A
LAWRENCE COUNTY	168 8	- 68 155	4 0	1 26	37 20	and a second second second second second second second second second second second second second second second		and a state of the second strategy was a second strategy and the second strategy and the second strategy and s	0
LEBANON LICKING COUNTY	573 573	135 247	9	20 99	20 234		NEUSIGANA		3 0 1
LIMA	575 6	597	2	23	434 12	way provide the providence of		o 3 10	1979-929 - 1999-929 - 1995-929 - 1995-929 - 1995-929 - 1995-929 - 1995-928 - 1995-928 1995-929 - 1995-929 - 1995-928 - 1995-928 - 1995-928 - 1995-928 - 1995-928 - 1995-928 - 1995-928 - 1995-928 - 19
LORAIN	Ő	221	3	19	12	Constant in Alasta in Alasta		when it is shown and the	, 0
LYNDHURST	286	0	0	0	283	and the second the second	res de centres)	ne verse se server server a com	матералар 2
MADISON COUNTY	127	Ő	Ő	Ŏ	67	المستقرب والمتجاور والمتحصص		a second reaction and a second	õ
MANSFIELD	841	158	0	47	356	ويحاذبهم ويتري وبالمتحد والكر		2 13	and references
MARIETTA	i se se se se se se se se se se se se se	388	0	19	171	and the second states of the s		and the second second second second second	ĥ
MARION	473	0	1	0	0	and a second second second second	ang ang sang sa sang sa sa sa sa sa sa sa sa sa sa sa sa sa	0 12	4
MARYSVILLE	7	123	0	1	66	0		0	0
MASON	5	72	5	46	0	0	angelen, translation of the	e e la contra la contra la ferrariada	0
MASSILLON	8	362	12	2	255	0		4	0
MAUMEE	100	0	7	7	148	0		3	0
MEDINA	2	380	0	n - I	118	0		7	6
MENTOR	270	0	0	0	118	0	e electronic de la construcción		7
MIAMI	242	104	5	0	112	् ् ा	1	9 5	
MIAMISBURG	1	100	0	8	41	0	deal technologies and the second	and a second sec	9
MIDDLETOWN	0	515	7	49	196	0		3	2
MOUNT VERNON	183	0		24	73	0	e a serverar e concerner	and the second state of the second state of)
IAPOLEON	438	0	0	153	0	national mathematical data data	search and a constraint for a de-	and a second second second second second second)
NEW PHILADELPHIA	29	355	0	0	106	0	and the Association of	nerts of end and sectors	
NEWTON FALLS	80	0	1	6	U U	0	contraction contractions	ويوكل يستوكبون فكالهائ وبغاري والمناكبين)
VILES	266	0	0	5	34	6	المحاجر والمحاجر والمحاجر والم	3 4	
IORWALK	254	0	5	17	159	0	en en sense en el recette a transf	0	
AKWOOD	0	0	22	0	0	0	ويتوجد والمروي المعاد المتحدي	0 (
DBERLIN	76	31	0	0	85	0	and see a second	and a straight state of a second straight state	2000
DREGON	55	0	0	0	62	0 2011/2012/2012/2012	an and a star start of a second	0 (terre interest of
TTAWA COUNTY	0	146	1	4	19	0	ad designable and subficiency of	an an the state of the state of the state of the state of the state of the state of the state of the state of t	
AINESVILLE	59	215	12	19	56	0	والمعرفة المتحد ومتعاط معرورته	2 2	and the second second
ARMA ERRYSBURG	4 90	915	13	0	0	0	an san san san san san san san san san s		
ORTAGE CO KENT	90 - 1	0 186	7	141 46	0	0		2 13	1. A 1. A 1. A 1. A 1. A 1. A 1. A 1. A
ORTAGE CO RAV.	57	180 612	12	45 50	72	0	STER STATES	1	and and a second of the
ORTSMOUTH	رد ۱	417	12 13	50 16	379 63	26	ן 1993-1995-1992) 1 4	an an am an an ân
OCKY RIVER	311	422	15 21	24	117	20 ()	**************************************	an an an gerina dh' na sharan sa	and the second second second second second second second second second second second second second second second
ANDUSKY	311	1,370	21 	24 0	236	0	dalamini anno anno 1	need and the second second second	was contacto
HAKER HEIGHTS	370	1,370 81	1	0 9	492	0 0))	an a ngalaran safaran bara sa	100000000000000000000000000000000000000
HELBY	231	0	0	9 0	492 80	0	، (a second contract a first second for	and the second second
IDNEY	286	0 0		•••••••••••••••••••••••••••••••••••••••	era sergeradador	ale se freier an se der	a berkara etter de entre e	5-00-0050.8020000000000008-8	o no service da se se se se se se se se se se se se se
OUTH EUCLID	15	198	0 3	0 3	170	0			
TEUBENVILLE	•• 0	287	0	0	103	1 0	4 11	and the second	- and the second second second second second second second second second second second second second second se
TRUTHERS	89	1	, i	Ő	35	0		ومحاجبة والمرجر والمحمد والمرجر المرجر المرج	
YLVANIA	247	0	0	0	192	0	Personal (an an an an an an an an an an an an an a	a na an an an an an an an an an an an an
IFFIN	356	ő	<u>i</u> s	Š	130	Ő		a state of the second s	a tanan sa sa sa sa sa sa
OLEDO	0	1,964	20	0	590	0	7000 (1000-1000) 6	and provide the second second	2,0
OLEDO HOUSING	0		0	ů.	Ő	ŏ	Č	and a second second second second second second second second second second second second second second second	 Statistical and a statistical
PPER SANDUSKY	135	0	1 1	15	43	0 0	0 0		er med er er eftere
AN WERT COUNTY	154	0	0	0	57	0	Ő		
ANDALIA	6	212	0	12	143	0	5	a construction of the second second second second	2 2
ERMILION	68-	1	0	0	20	0	0	the second second second second second	and the second second second
ADSWORTH	136	0	0	1	35	0	2		
ARREN	59	1,010	37	348	179	0	14	1	1,6
ASHINGTON CH.	389	0	3	1	74	0	6	0	4
AYNE COUNTY	419	567	0 -	51	461	0	0	0	1,4
ILLOUGHBY	33	316	Π1	156	41	0	1	7	5
ENIA	133	95	1	21	93	4	4	47	
OUNGSTOWN	0	423	0	0	0	0	0		4
ANESVILLE	192	0	8	0	46	0	2	0	2
ratewide	16,533	40,240	1,131	4,247	16,626	382	364	5,195	84,7

MUNICIPAL COURTS - SMALL CLAIMS CASES STATEWIDE NEW CASES FILED AND TOTAL TERMINATIONS COMPARISON 1996 - 2000



■NEW CASES FILED ■TOTAL TERMINATIONS



COUNTY COURTS COMPOSITE ADMINISTRATIVE JUDGE REPORT FOR THE ENTIRE STATE

	<u>FELONIES</u>	MISDE- <u>MEANORS</u>	<u>O.M.V.I.</u>	OTHER <u>TRAFFIC</u>	PERSONAL INJU AND PROPERTY <u>DAMAGE</u>		<u>F. E. D.</u>	OTHER <u>CIVIL</u>	SMALL <u>CLAIMS</u>	<u>TOTAL</u>
CASES PENDING BEGINNING OF YEAR	649	3,443	633	11,956	205	2,338	1,086	484	1,822	22,616
NEW CASES FILED	4,162	37,720	9,528	208,033	525	8,300	4,614	1,908	9,092	283,882
TRANSFERRED IN OR REACTIVATED	638	2,797	173	8,167	13	137	38	19	73	12,055
TOTAL CASES	5,449	43,960	10,334	228,156	743	10,775	5,738	2,411	10,987	318,553
CASES TERMINATED BY:										
HEARING BY JUDGE	1,570	12,345	3,024	31,502	309	5,626	2,205	1,101	5,706	63,388
HEARING BY MAGISTRATE	х	95	6	27	0	33	329	3	243	736
TRANSFER (INCLUDES INDIVIDUAL JUDGE ASSIGNMENT)	824	16,746	6,096	13,163	99	742	232	93	281	38,276
DISMISSAL:LACK OF SPEEDY TRIAL (CRIM.) OR WANT OF PROSECUTION (CIVIL)	10	84	68	295	11	171	105	24	141	909
OTHER DISMISSALS	1,346	3,380	158	1,905	91	1,311	1,752	297	2,483	12,723
VIOLATIONS BUREAU	x	3,658	х	156,421	х	x	х	x	x	160,079
UNAVAILABILITY OF ACCUSED	750	4,083	244	13,078	0	19	6	1	12	18,193
BANKRUPTCY STAY OR INTERLOCUTORY APPEAL	3	20	11	7	2	100	8	5	40	196
ALL OTHER TERMINATIONS	302	520	123	2,475	24	227	77	266	183	4,197
TOTAL TERMINATIONS	4,805	40,93 I	9,730	218,873	536	8,229	4,714	1,790	9,089	298,697
CASES PENDING END OF YEAR	644	3,029	604	9,283	207	2,546	1,024	621	1,898	19,856
TIME GUIDELINE (MONTHS)	1	6	6	6	24	12	12	12	6	x
CASES PENDING END OF YEAR BEYOND TIME GUIDELINE	315	859	109	1,115	5	172	132	60	299	3,066

COUNTY COURTS

COMPOSITE INDIVIDUAL JUDGE REPORT FORM FOR THE ENTIRE STATE

2000

	MISDE- <u>MEANORS</u>	<u>O.M.V.I.</u>	OTHER <u>TRAFFIC</u>	PERSONAL INJUR AND PROPERTY <u>DAMAGE</u>		<u>F. E. D.</u>	OTHER <u>CIVIL</u>	<u>TOTAL</u>
CASES PENDING BEGINNING OF YEAR	3,288	1,951	2,765	33	322	106	39	8,504
NEW CASES ASSIGNED	16,592	6,524	17,316	104	700	262	78	41,576
TRANSFERRED IN OR REACTIVATED	1,233	437	1,403	5	54	9	3	3,144
TOTAL CASES	21,113	8,912	21,484	142	1,076	377	120	53,224
CASES TERMINATED BY:								
JURY TRIAL	183	156	132	0	31	11	0	513
COURT TRIAL	1,303	585	1,340	17	158	151	25	3,579
DEFAULT	x	х	x	15	237	30	11	293
GUILTY OR NO CONTEST PLEA TO ORIGINAL CHARGE	5,250	3,617	5,218	х	х	x	х	14,085
GUILTY OR NO CONTEST PLEA TO REDUCED CHARGE	3,401	1,740	3,488	х	x	x	x	8,629
DISMISSAL:LACK OF SPEEDY TRIAL (CRIM.) OR WANT OF PROSECUTION (CIVIL)	50	10	74	1	14	8	1	158
OTHER DISMISSALS	5,045	459	1,903	42	251	64	26	7,790
TRANSFERRED OUT	106	50	58	1	16	11	1	243
REFERRED TO A PRIVATE JUDGE	x	x	x	0	3	0	0	3
UNAVAILABILITY OF ACCUSED	1,373	246	1,337	1	1	0	0	2,958
BANKRUPTCY STAY OR INTERLOCUTORY APPEAL	1	1	0	0	10	0	0	12
ALL OTHER TERMINATIONS	439	137	4,233	2	35	30	21	4,897
TOTAL TERMINATIONS	17,151	7,001	17,783	79	756	305	85	43,160
CASES PENDING END OF YEAR	3,962	1,911	3,701	63	320	72	35	10,064
TIME GUIDELINE (MONTHS)	6	6	6	24	12	12	12	х
CASES PENDING END OF YEAR BEYOND TIME GUIDELINE	299	199	303	3	21	4	4	833

.

COUNTY COURTS OVERALL CASELOADS 2000

	NUMBER	POPULA	PER	NUR FILINGS, I	KANSFEKS, A PER	REACTIVATIONS PER 1,000	11	ERMINATION PER	PER 1,000
<u>COURT</u>	OF JUDGES	<u>TOTAL</u>	JUDGE	<u>TOTAL</u>	<u>JUDGE</u>	POPULATION	<u>TOTAL</u>	<u>JUDGE</u>	POPULATIO
ADAMS	1	25,371	25,371	5,887	5,887	232	5,963	5,963	235
ASHTABULA (E)	1	24,903	24,903	6,140	6,140	247	6,205	6,205	249
ASHTABULA (W)	1	25,504	25,504	5,145	5,145	202	5,049	5,049	198
BELMONT (E)	1	72,000	72,000	6,273	6,273	87	6,451	6,451	90
BELMONT (N)	a serve parts	72,000	72,000	4,464	4,464	62	4,586	4,586	64
BELMONT (W)	1	72,000	72,000	7,580	7,580	105	7,612	7,612	106
BROWN	2	34,966	17,483	12,232	6,116	350	12,109	6,055	346
BUTLER #1	1	30,585	30,585	8,196	8,196	268	8,006	8,006	262
BUTLER #2		72,275	72,275	10,729	10,729	148	10,669	10,669	148
BUTLER #3	o en esta en contracto pro: 1	44,141	44,141	9,069	9,069	205	9,260	9,260	210
CARROLL	i	26,521	26,521	3,697	3,697	139	3,780	3,780	143
COLUMBIANA (E)	1	24,718	20,521	5,250	5,250	212	5,290	5,290	214
COLUMBIANA (NW)	1	30,452	30,452	4,638	4,638	152	4,740	4,740	156
 A set of the set of	e des times de la desta de la desta de la desta de la desta de la desta de la desta de la desta de la desta de	of the second second second second second	te velastistatisti end 6 este reservasi	en bezel a bezel en en en en en en en en en en en en en		145	and a second second provide a second second	4,740	142
COLUMBIANA (SW)	ا میرانده د مین دار شهر در	27,001	27,001	3,913	3,913	a second of the second of the second	3,824	and the second second second	and the second second second second
DARKE	4	53,619	26,810	8,851	4,426	165	8,828	4,414	165
ERIE	Antonios de la companio de la companio de la companio de la companio de la companio de la companio de la compan	14,000	14,000	12,770	12,770	912	12,741	12,741	910
FULTON (E)		19,540	19,540	7,036	7,036	360	7,337	7,337	375
FULTON (W)] 	18,000	18,000	8,472	8,472	471	8,642	8,642	480
HARRISON		16,000	16,000	4,290	4,290	268	4,286	4,286	268
HIGHLAND	1	6,987	6,987	1,048	1,048	150	1,008	1,008	144
HOLMES		32,804	32,804	4,214	4,214	128	4,141	4,141	126
JEFFERSON #1	1	19,678	19,678	4,204	4,204	214	4,281	4,281	218
JEFFERSON #2	1	23,777	23,777	2,536	2,536	107	2,581	2,581	109
JEFFERSON #3	1	14,718	14,718	2,190	2,190	149	2,365	2,365	161
MAHONING #2	1	41,796	41,796	9,996	9,996	239	9,927	9,927	238
MAHONING #3	1	20,000	20,000	2,904	2,904	145	2,841	2,841	142
MAHONING #4	l i	42,972	42,972	16,433	16,433	382	18,378	18,378	428
MAHONING #5	l	16,264	16,264	8,522	8,522	524	8,625	8,625	530
MEIGS	\sim	22,987	22,987	3,479	3,479	151	3,194	3,194	139
MONROE	1	15,497	15,497	1,567	1,567	101	1,253	1,253	81
MONTGOMERY #1	3	60,000	20,000	15,846	5,282	264	16,185	5,395	270
MONTGOMERY #2	2	66,500	33,250	10,864	5,432	163	10,906	5,453	164
MORGAN	- Î	14,000	14,000	1,546	1,546	110	1,564	1,564	112
MORROW	4449-0000000000000000000000000000000000	27,749	27,749	11,222	11,222	404	11,280	11,280	407
MUSKINGUM	2	55,290	27,645	11,373	5,687	206	11,200	5,836	211
NOBLE	1997 - 1997 - 1997 - 1997 - 1997 - 1997 - 1997 - 1997 - 1997 - 1997 - 1997 - 1997 - 1997 - 1997 - 1997 - 1997 - 1	11,336	11,336	1,681	1,681	148	1,671	1,671	147
PAULDING	1 같은 영상 영상 영상 영상 영상 영상 영상 영상 영상 영상 영상 영상 영상	20,488	20,488	4,653	4,653	227	4,525	4,525	221
end han an daar oo aaroo dharaa baraa baraa ahaa ahaa ahaa ahaa ah		contraction and an entering and a second sec	 Manuscrick and reserves in the second se second second sec	and a second residence and a second second		and when a new a second from	a construction should be addressed and		en en en en en en en en en en en en en e
PERRY	l An Des Creates (Control Control	31,557	31,557	5,061	5,061	160	5,121	5,121	162
PIKE	a a cara da sera	24,249	24,249	5,128	5,128	211	5,617	5,617	232
PUTNAM	2 19 1 - 19 1 - 19 1 - 19 1 - 19 1 - 19 1 - 19 1 - 19 1 - 19 1 - 19 1 - 19 1 - 19 1 - 19 1 - 19 1 - 19 1 - 19 1 -	33,819	16,910	3,482	1,741	103	3,450	1,725	102
SANDUSKY #1	eves es es l a seve	20,873	20,873	7,510	7,510	360	7,646	7,646	366
SANDUSKY #2	I	27,188	27,188	5,621	5,621	207	5,621	5,621	207
FRUMBULL (C)		37,213	37,213	2,826	2,826	76	2,812	2,812	76
FRUMBULL (E)	1	37,213	37,213	1,504	1,504	40	1,478	1,478	40
IUSCARAWAS	1	24,491	24,491	4,777	4,777	195	5,011	5,011	205
/INTON	1	11,098	11,098	2,703	2,703	244	2,677	2,677	241
VARREN	2	39,167	19,584	11,444	5,722	292	11,251	5,626	287
STATEWIDE	55	1,359,307	24,715	298,966	5,436	220	302,458	5,499	223
***********	55	.,,	2- - ,740	000	0,700	220	502,700	2,722	<i>~~J</i>

All population figures based on 1990 U.S.Census

COUNTY COURTS FELONY OVERALL CASELOADS 2000

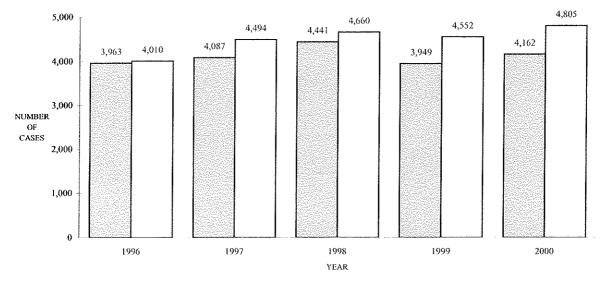
COURT	CASES PENDING JANUARY I	NEW FILINGS	REACTIVATIONS AND <u>TRANSFERS</u>	TOTAL CASES	TOTAL TERMIN- ATIONS	CLEARANCE RATE	CASES PENDING DECEMBER 31	CASES PENDIN BEYOND TIM GUIDELINES
ADAMS		55	5	67	65	108.3%	2	e State Balance
ASHTABULA (E)	3	127	18	148	139	95.9%	9	3
ASHTABULA (U)	ં છે. આ ગુ	118	0	140	115	97.5%	6	0
BELMONT (E)	13	102	1	116	103	100.0%	13	6
BELMONT (N)	0	102	0	100	93	93.0%	7	2
BELMONT (W)	0 7	59	0	66	64	108.5%	2	0
BROWN	, 35	203	$\tilde{\eta}$	245	215	102.4%	30	18
BUTLER #1	11	153	76	240	221	96.5%	19	0
BUTLER #2	49	165	19	233	200	108.7%	33	Ő
BUTLER #3	20	301	149	470	445	98.9%	25	0
CARROLL	12	106	6	124	111	99.1%	13	0
COLUMBIANA (E)	4	61	4	. . . 69	63	96.9%	6	0
COLUMBIANA (NW)	ંં	49	2	54	47	92.2%	$\ddot{\eta}$	0
COLUMBIANA (SW)	9	55	0	64	58	105.5%	6	0
DARKE	Ó	0	Ő	ંતે	0		Ö	Ő
ERIE	0	64	2	66	64	97.0%	2	0
FULTON (E)	ř.	35	$\overline{0}$	36	34	97,1%	2^{-2}	2
FULTON (W)	0	33	2 2	35	34	97.1%	anden ander ter t oeren 1	0
IARRISON	8	42	$\tilde{6}$	56	55	114.6%		Ő
HIGHLAND		23	nder er folger son ges oan ster	25	23	95.8%	2	0
IOLMES	12	39	ċ	51	40	102.6%	$\bar{\mathbf{n}}$	Ő
EFFERSON #1	1	35	6	42	42	102.4%	0	0
EFFERSON #2	5	76	á á	85	81	101.3%	4	Ő
EFFERSON #3	7	49	1 1	57	49	98.0%	8	4
MAHONING #2	35	334	45	414	365	96.3%	49	18
MAHONING #3	4	69	8	81	73	94.8%	8	3
AAHONING #4	49	201	76	326	303	109.4%	23	6
MAHONING #5	10	-0 1 67	22	99	78	87.6%	21	12
AEIGS	216	189	3	408	182	94.8%	226	216
MONROE		18	an a state and a state of a state of a state of a state of a state of a state of a state of a state of a state I	26	9	47.4%	17	13
IONTGOMERY #1	, 7	189	η	273	269	101.1%	4	Ő
MONTGOMERY #2	3	160	46	209	207 207	100.5%	2 מינים אוניים איניים >ער איניים איניים איניים איניים איניים איניים איניים איניים איניים איניים איניים איניים איניים איניים איניים אינ	0
AORGAN	0	100	0	-14	 14	100.0%	ō	Ő
MORROW	28	62	0	90	75	121.0%	15	3
IUSKINGUM	0	44	Ő	44	44	100,0%	0	0
IOBLE	0	29	0	29	29	100.0%	0	0
AULDING	Ő	29	, i i i i i i i i i i i i i i i i i i i	29	29	100.0%	Ō	0
ERRY	2	48	5	55	55	103.8%	0	0
IKE	28	129	Í	158	149	114.6%	ý	4
UTNAM	4 0	50	0	54	47	94.0%		0
ANDUSKY #1	4	37	4	45	41	100.0%	4	Ő
ANDUSKY #2	5	21	0	26	24	114.3%	2	0
RUMBULL(C)	4	79	12	20 95	79	86.8%		Š Š
RUMBULL (E)	5	7 <i>3</i> 59	4	68	63	100.0%	5	0
USCARAWAS	18	43	0	61	38	88:4%	23	ő
USCANAWAS /INTON	10 3	43 66	0	69	58 65	98.5%	4	1888,9389,9389 1
VARREN	5	175	25	206	206	103.0%	Ā	0
FERINING	649	4,162	638	5,449	4,805	100.1%	644	315

COUNTY COURTS FELONY TERMINATIONS

2000 2000

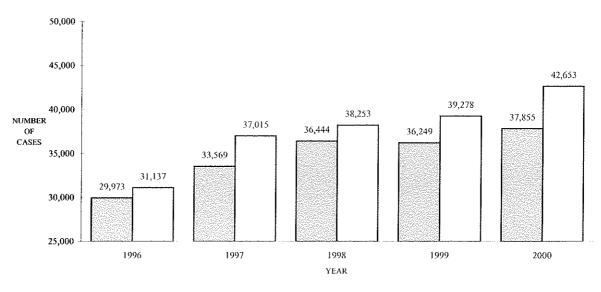
<u>COURT</u>	PRELIMINARY HEARING <u>BINDOVER</u>	WAIVER PRELIMINARY <u>HEARING</u>	DISMISSAL: LACK OF <u>SPEEDY TRIAL</u>	OTHER DISMIS- <u>SALS</u>	UNAVAIL- ABILITY OF <u>ACCUSED</u>	BANKRUPTCY STAY/INTER- LOCUTORY <u>APPEAL</u>	OTHER TERMIN- <u>ATIONS</u>	TOTAL TERMIN- <u>ATIONS</u>
ADAMS	29	5	0	24	6	0		65
ASHTABULA (E)	31	3	1	29	24	0	51	139
ASHTABULA (W)	41	31	0	27	16	0	0	115
BELMONT (E)	70	2	0	20	11	0	0	103
BELMONT (N)	38	23	0	10	20	0	2	93
BELMONT (W)	20	8	0	21	10	0	5	64
BROWN	155	2	0	42	5	0	11	215
BUTLER #1	68	28	0	47	58	0	20	221
BUTLER #2	91	6	0	80	12	0	11	200
BUTLER #3	110	67	0	36	139	0	93	445
CARROLL	22	0	0	84	5	0	0	
COLUMBIANA (E)	20	3	0	35	5	0	0	63
COLUMBIANA (NW)	21	15	1	-9	1	0	0	47
COLUMBIANA (SW)	45	0	0	9	4	0	0	58
DARKE	0	0	0	0	0	0	0	0
ERIE	18	33	0		4		0	64
FULTON (E)		0	0	27	0	0	3	34
FULTON (W)	3	0	0 Netrosta i e se destructura de la secolidad	28	3	() 1975-1975-1976-1976-1976-1976-1976-1976-1976-1976	0	34 ಎಂಎಂಎಂಎಎಎ
HARRISON	14	5	0	30	6	0	0	55
HIGHLAND	14	0	0	7	0	0	2	23
HOLMES	- 14	13	0	13	0	0	0	40
JEFFERSON #1	14	0	2	19	7 	0	0	42
JEFFERSON #2	53	1	0	20	4	<u>i</u>	2	81
JEFFERSON #3	31	0	0 11.1111111111111111111111111111111111	15 	1	2	0	49 2000
MAHONING #2	26	63	0	167	102	0	7	365
MAHONING #3	35	0	0	17	21	0	0 24	73 303
MAHONING #4	155	l	4	42	77	0	24 15	
MAHONING #5	30	0	0	23	10	0 0	10	182
MEIGS	-a-a4-a-a	4	0	163 3	1 0	0	nu i	102 9
MONROE	4	1	0	ر 90	84	0	ò	269
MONTGOMERY #1	29	66	0	90 48	04 51	0	0 0	207 207
MONTGOMERY #2	10 1	97 11	1 0	40	0	0	0 0	14
MORGAN MORROW	53	8	0	2 14	0	0	0	75
MUSKINGUM		39	ő	0	Ő	ŏ	<u>í</u>	44
NOBLE	29	0	0	0	0	0	0	29
PAULDING	8	14	Ő	6	ì	0	Ő	29
PERRY	19	7	0	20	5	0 0	Para Para 4 4	55
PIKE	85	Ó	Ő	37	esta (Ö	26	149
PUTNAM	33	0	0	2000/2010/00 13	0		Perior residente. I	47
SANDUSKY #1	17 17	0	ì	8	4	0	s s ni	41
SANDUSKY #2	15	0	0		2	0	0	24
TRUMBULL (C)	15	43	õ	3	18	0	0	79
TRUMBULL (E)	15	37	0	12	2	0	0	63
TUSCARAWAS	38	0	0	0	Ō	0	0	38
VINTON	18	18	0	27	2	0	0	65
WARREN	4	170	0	3	28	0	See Co	206
STATEWIDE	1,570	824	10	1,346	750	3	302	4,805
STATEWIDE	1,570	024	10	1,040	150	2		.,000

COUNTY COURTS - FELONY CASES STATEWIDE NEW CASES FILED AND TOTAL TERMINATIONS COMPARISON 1996 - 2000



DNEW CASES FILED DTOTAL TERMINATIONS

COUNTY COURTS - MISDEMEANOR CASES STATEWIDE NEW CASES FILED AND TOTAL TERMINATIONS COMPARISON 1996 - 2000



■NEW CASES FILED ■TOTAL TERMINATIONS

COUNTY COURTS MISDEMEANOR OVERALL CASELOADS 2000

	CASES PENDING	NEW	REACTIVATIONS AND	TOTAL	TOTAL TERMIN-	CLEARANCE	CASES PENDING	CASES PENDI BEYOND TIM
<u>COURT</u>	<u>JANUARY I</u>	<u>FILINGS</u>	<u>TRANSFERS</u>	<u>CASES</u>	<u>ATIONS</u>	<u>RATE</u>	DECEMBER 31	<u>GUIDELINE</u>
ADAMS	104	457		626	581	111.3%	45	2
ASHTABULA (E)	81	452	41	574	512	103.9%	62	7
ASHTABULA (W)	60	618	0	678	572	92,6%	106	0
BELMONT (E)	209	986		1,195	1,019	103.3%	100	6
BELMONT (N)	199	1,329	ő	1,528	1,403	105.6%	125	\tilde{i}
BELMONT (W)	110	933	en en de la construction de la construction de la construction de la construction de la construction de la cons O	1,043	958	102.7%	85	4
BROWN	378	1,375	152	1,905	1,460	-95.6%	445	25
BUTLER #1	249	1,899	163	2,311	2,015	97.7%	296	0
BUTLER #2	367	839	118	1,324	1,044	109.1%	280	0
BUTLER #3	187	1,274	500	1,961	1,803	101.6%	158	0
CARROLL	141	797	23	961	815	99.4%	130	ì
COLUMBIANA (E)	105	431	17	553	483	107.8%	70	0
COLUMBIANA (NW)	105	544	21	670	536	94.9%	134	0
COLUMBIANA (SW)	76	485	0	561	453	93.4%	104	0
DARKE	194	1,309	0	1,503	1,360	103.9%	143	0 0
RIE	194	462	25	1,305 505	466	95.7%	145 39	0
ULTON (E)	96	538	23	505 634	400	103.5%		10
		and the second second second second	endition of the second second second second	e nega nega nega nega nega nega nega neg	en en en en en en en en en en en en en e	n an the second second second second second	84	and a second second second second second
FULTON (W)	133 81	904 780	132 69	1,169 930	1,085 854	104.7% 100,6%	84 76	0
IARRISON	en ale en al la constante de la tracer	and a state of the second states and	the state of the second second second second	and there are rear and a	 Contraction to contract on the second se Second second se Second second s	es e responsação e compressionas em	and a memory of the second	4
HGHLAND	62 07	410	70	542 454	458	95.4%	84	0
IOLMES	87	367	0	454	386	105.2%	68	0
EFFERSON #1	23	255	5 Second Second	283	259	99.6%	24	0
EFFERSON #2	50	294	10	354	332	109,2%	22	0
EFFERSON #3	66	402	0	468	382	95.0%	86	3
1AHONING #2	227	1,446	244	1,917	1,662	98.3%	255	27
AAHONING #3	69	421	19	509	452	102.7%	57	3
AHONING #4	268	1,147	196	1,611	1,493	111,2%	118	14
1AHONING #5	109	323	46	478	410	111.1%	68	13
AEIGS	778	1,054	12	1,844	887	83.2%	957	785
IONROE	67	306	0	373	261	85.3%	112	48
IONTGOMERY #1	486	3,512	1,117	5,115	4,741	102.4%	374	0
10NTGOMERY #2	251	2,264	383	2,898	2,717	102.6%	181	0
IORGAN	30	391	5	426	399	100.8%	27	$1 \leq 1$
AORROW	58	455	12	525	521	111.6%	4	6
IUSKINGUM	184	983	47	1,214	1,111	107.9%	103	6
IOBLE	15	256	0	271	261	102.0%	10	0
AULDING	62	563	37	662	609	101.5%	53	1
ERRY	65	832	69	966	896	99.4%	70	t
IKE	312	925	33	1,270	1,106	115.4%	164	73
UTNAM	78	707	0	785	689	97.5%	96	0
ANDUSKY #1	93	479	31	603	536	105.1%	67	0
ANDUSKY #2	45	282	16	343	300	100.7%	43	0
RUMBULL (C)	83	498	60	641	554	99.3%	87	2
RUMBULL (E)	49	263	5	317	254	94.8%	63	3
USCARAWAS	165	843	0	1,008	890	105.6%	118	80
INTON	32	416	0	448	408	98.1%	40	5
ARREN	311	1,349	342	2,002	1,703	100.7%	299	87
TATEWIDE	7,018	37,855	4,085	44,873	42,653	101.7%	2,220	1,224

COUNTY COURTS MISDEMEANOR TERMINATIONS 2000

	JURY	COURT		NO CONTEST NAL CHARGE	GUILTY/NO CONTEST TO	DISMISSAL: LACK OF	OTHER DISMIS-	VIOLA- TIONS	TRANS- FERRED	UNAVAII ABILITY	BANKRUPTCY STAY / INTER- LOCUTORY	
COURT	TRIAL	TRIAL	JUDGE	MAGISTRATE	<u>REDUCED</u>	SPEEDY TRIAL	<u>SALS</u>	<u>BUREAU</u>	<u>OUT</u>	<u>OF PARTY</u>	<u>APPEAL</u>	<u>ATIONS</u>
ADAMS	i i	2	190	0	82	3	105	118	0	78	0	2
ASHTABULA (E)	6	1	249	0	34	4	86	48	0	81	0	3
ASHTABULA (W)	2	10	237	0	53	0	112	62	0	96	0	0
BELMONT (E)	2	73	463	0	4	1	318	18	0	82	0	58
BELMONT (N)	3	13	344	0	29	0	438			348	0	226
BELMONT (W)	24	18	281	0	80	7	252	148	17	107	0	24
BROWN	4	- 14	434	0	128	Ō	473	150	24	225	0	
BUTLER #1	5	52	712	3	190	0	532	360	17	137	0	7
BUTLER #2	5	14	409	2	17	0	343	101	25	127	0	1
BUTLER #3	9	56	746	0	46	0	245	167	36	471	0	27
CARROLL	0	ંડ	233	0	110	0	331	97		40	0	(
COLUMBIANA (E)	6	4 A	317	0	42	0	40	22	30	21	1	(
COLUMBIANA (NW)	ંડ	8	292	0	68	E C	93	34	26	11	0	(
COLUMBIANA (SW)	0 0	6	213	0	65	0	82	48	17	22	0	(
DARKE	1	346	739	0	27		136	35	0	74	0	i san
ERIE	0	4 server	253	0	11	0	40	103	0	55	0	C
FULTON (E)	2	182	263	8	5	12	26	7	0	52	0	C
FULTON (W)	4	157	496	0		l	163	68	13	175	0	7
HARRISON	0	41	337	Õ	30		141	172	14	118	0	C
HIGHLAND	2	17	210	0	17	0	97	37	0	77	0	1
HOLMES	8	68	177	2	37	0	41	44	9	0	0	0
JEFFERSON #1	0	0	142	0	18	4	40	39	20000000000000000000000000000000000000	15	0	0
JEFFERSON #2	Ő	11	154	0	37	0	60	31	20	9	3	7
JEFFERSON #3	46	0 0	234	0	26	1. 1997 - 1997 - 1997 - 1997 - 1997 - 1997 - 1997 - 1997 - 1997 - 1997 - 1997 - 1997 - 1997 - 1997 - 1997 - 19 1997 - 1997 - 1997 - 1997 - 1997 - 1997 - 1997 - 1997 - 1997 - 1997 - 1997 - 1997 - 1997 - 1997 - 1997 - 1997 - 1 1997 - 1997 - 1997 - 1997 - 1997 - 1997 - 1997 - 1997 - 1997 - 1997 - 1997 - 1997 - 1997 - 1997 - 1997 - 1997 -	24	24	0 0	10	17	0
MAHONING #2	Section	4	750	Ō	162	0	277	33	See Is	384	0	50
MAHONING #3	3	171	91	9	2	0	77	46	0	52	0	
MAHONING #4	9933 1 69	0	634	ó	39	27	326	99	34	291	0	42
MAHONING #5	0 0	0	154	0	94	0	77	8	2	55	0	20
MEIGS	2	4	547	ö	14	Ő	299	6		0	0	15
MONROE	2 2	2010-04-04-04 4	146	u di Peliteri e Caro Schippe 1	9	0	49	41	0	9	0	0 0
MONTGOMERY #1	$\frac{1}{2}$	56	1,256	ó	887	10	1,142	101	Ő	1,251	Ō	36
MONTGOMERY #2	्रस्टल्व्स्ट 4	40	1,099	0	545	1	444	142	••••••••••••••••••••••••••••••••••••••	375	0	63
MORGAN	3	5	128	Ő	33	, 0	55	109	3	59	Ő	4
MOROAN	3	eren 1903 5	128 269	0	32	5	121	49	0	37	0	0
MUSKINGUM	2	33	703	0	0	24	68	218	17	42	<u> </u>	Ĩ
NOBLE	2 0	0 0	184	0	0	4	9	64	0	0	0	0
PAULDING	4	ંડ	364	0	72		60	29	0	73	0	ì
PERRY	4 2	3 14	304 397	3 3	72 79	4	95	133	9	85	0	75
PIKE	2	14	466	, 0	40	9 9	390	2	ં	13	0 0	180
PUTNAM	्रा दिस्ते 1	⊜.(≊.⊲24.3) 4	400 315	0 0	40 59	15	217	65	8486-886 0	13 13	0	901 0
SANDUSKY #1	2		255	0	46	0	46	102	0	33	Ő	-Si
SANDUSKY #2	2 0	ाः स्टान्स् 5	154	80000000000000000000000000000000000000	40 18		40 69	102 28	0 0	25	0 0	• • •
a second provide the second second second second second second second second second second second second second	S S	and the second second	228	0	25	0	44	159	0	2.3 73	0	0
TRUMBULL (C)	a na sa sa sa sa sa sa sa sa sa sa sa sa sa	20	428 164	0 0	23 24	0 3	44 16	159 26	0 0	75 15	0 0	0 0
TRUMBULL (E)	0	6	and the second state of the second state	67	24 131	12	201	20 64	0	23	0	13
TUSCARAWAS VINTON	0	3 0	376 221	07 0	151 0	12 0	201 65	04 105	0	25 17	0	0
contract, and beauting a contraction which is the term	0	and address	a factore a distribution of the second	and a star of the second star in the	 A state of a state of a state 	was not a transference was and	an transmith director	105 95	30	313	0	19
WARREN	3	184	678	0	107	0	274		21,0,12,0,000,00,000,000,000,000			
STATEWIDE 47	175	1,665	17,704	95	3,575	152	8,639	3,658	354	5,669	24	943

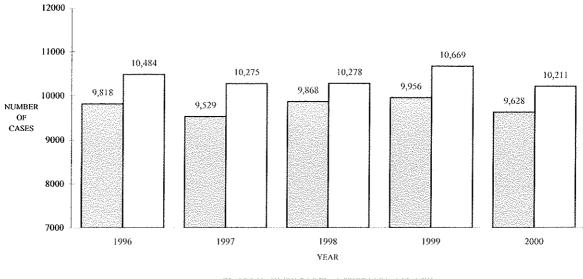
COUNTY COURTS O.M.V.I. OVERALL CASELOADS 2000

	CASES PENDING	NEW	REACTIVATIONS AND	TOTAL	TOTAL TERMIN-	CLEARANCE	CASES PENDING	CASES PENDINO BEYOND TIME
COURT	JANUARY I	<u>FILINGS</u>	TRANSFERS	CASES	<u>ATIONS</u>	<u>RATE</u>	DECEMBER 31	GUIDELINES
ADAMS	38	S 170	12	220	189	103.8%	31	2
ASHTABULA (E)	36	187	17	240	214	104.9%	26	0
ASHTABULA (W)	51	263	0	314	252	95.8%	62	0
BELMONT (E)	60	284	0	344	306	107.7%	38	0
BELMONT (N)	- 16	301	1	318	300	99.3%	18	0
BELMONT (W)	40	218	0	258	221	101.4%	37	1
BROWN	131	375	40	546	393	94,7%	153	19
BUTLER #1	30	248	21	299	254	94.4%	45	0
BUTLER #2	86	286	16	388	300	99.3%	88	0
BUTLER #3	34	245	20	299	255	96.2%	44	0
CARROLL	42	152	4	198	173	110.9%	25	0
COLUMBIANA (E)	49	208	2	259	201	95.7%	58	0
COLUMBIANA (NW)	55	231	1	287	221	95.3%	66	0
COLUMBIANA (SW)	41	190 269	0	231 340	199 303	104.7% 112,2%	32 37	0
DARKE	70 21	269 199	1 10	340 230	505 213	112,2%	37 17	0
ERIE	21 41	101	0	230 142	215 118	101.9%	24	$\frac{1}{7}$
FULTON (E)		101 119	0	142	110	95.0%	15	<i>י</i> 0
FULTON (W) HARRISON	9 18	119	0 4	120		91.7%	28	0
HIGHLAND	10 16	67	а 1	136 84	-110 66	97.1%	20 18	0
HOLMES	10	87 87	0	106	86	98.9%	20	Ő
JEFFERSON #1	62	07 278	10	350	310	107.6%	40	0
JEFFERSON #2	17	144		162	150	103.4%	12	0
JEFFERSON #3	24	192	0	216	160	83.3%	56	agussasaan de]
MAHONING #2		330	26	450	325	91.3%	125	37
MAHONING #3	21	134	2	157	115	84.6%	42	2
MAHONING #4	231	559	42	832	691	115.0%	141	29
MAHONING #5	71	133	10	214	160	111.9%	54	35
MEIGS	85	162	3	250	162	98.2%	88	118
MONROE	18	33	3	54	37	102.8%	17	19
MONTGOMERY #1	- 35	171	26	232	205	104.1%	27	0
MONTGOMERY #2	48	295	23	366	322	101.3%	44	0
MORGAN	14	62		77	74	117,5%	3	
MORROW	86	258	1	345	289	111.6%	56	3
MUSKINGUM	75	425	-13	513	445	101.6%	68	8
NOBLE	7	81	0	88	73	90.1%	15	0
PAULDING	18	174	6	198	176	97.8%	22 22	0 2
PERRY	47	243	13	303	271	105.9%	32	
PIKE	108	263	6	377	296	110.0%	81 21	77 0
PUTNAM	24	115	0	139 	118	102.6%		0
SANDUSKY #1	33	180	2 6	215 156	180 136	98,9% 95.8%	35 20	0
SANDUSKY #2	14 31	136 109	6 8	150	130	95.8% 98.3%	20 33	0
		109 118	8 3	14 0 149	115	98.5% 90.1%		1
FRUMBULL (E)	28 246	256	3 6	508	325	90.1% 124.0%	183	36
VINTON	240 16	230 89	0 	308 106	323 87	96.7%	165	90 1
WARREN	103	372	63	538	393	90.3%	145	67
				<u> </u>	ina fanashir ta herda			
TATEWIDE	2,459	9,628	425	12,087	10,211	101.6%	1,876	466

COUNTY COURTS 0.M.V.I. TERMINATIONS 2000

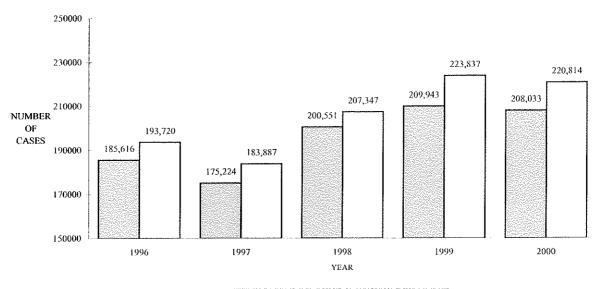
										BANKRUPTCY	_	
	II (OV	001007		O CONTEST AL CHARGE	GUILTY/NO	DISMISSAL:	OTHER DISMIS-	TRANS- FERRED	UNAVAIL- ABILITY	STAY/INTER- LOCUTORY	OTHER TERMIN-	TOTAL TERMIN-
COURT	JURY TRIAL	COURT TRIAL	JUDGE	REFEREE	CONTEST TO <u>REDUCED</u>	LACK OF <u>SPEEDY TRIAL</u>	SALS	<u>OUT</u>	<u>OF PARTY</u>	APPEAL	ATIONS	ATIONS
	<u>TIUMA</u>						<u>0,120</u> 16	<u></u> 0	<u>9</u>	<u></u> 0	0	189
ADAMS	<u>्रिल्</u> योल २	0 0	108 160	0 0	54 22	1 5	10 16	0 0	9 9	0	0 0	214
ASHTABULA (E)	2 88.586.609	u Section	160	0	22 48	с 0	10	0	9 16	0	0	214
ASHTABULA (W) BELMONT (E)	0	e and the second second second second second second second second second second second second second second se	175 226	0 0	33	0	12 9	0	4	0	0 20	202 306
BELMONT (E) BELMONT (N)	0 000000	14 7	220 184	0 0 0	55 74	у З	, 110	3	4	0	20	300
BELMONT (W)	0 16		184	0 0	74 32	0 0	23	2	12 4	0 0	7 7	221
BROWN	10 3	t Adrode Skilleren	130	0	32 127	0	25 26	4 4	36	0	1	393
BROWN BUTLER #1	88440 1	99329999999 1	193	0 0	1 <i>21</i> 50	0	20 8	4	11	0 0	1	254
BUTLER #2	ંડુટ	2	250	v सन्दर्भवन्त	10	0 0	5	2	26	0		300
BUTLER #3	0 0	2 2	290 184	0 0	10 9	0		12	33	0 0	8	255
CARROLL	0	2 2	104	0 Ö	28	0	 17	0		0	0	173
CARROLL COLUMBIANA (E)	्र ्र् ् 1	6 0	110 160	0 0	20 26	0	47 6	u 4	9 3	66779121212 1 12122	0 0	201
COLUMBIANA (E)	। िि	0	160	0	20 46	v I	0 8	+ 5	د 1	ر 1	0	201
COLUMBIANA (NW)	0 0	0	115	0	40 52	0	o 17	12	3	0 0	0	199
DARKE	0	108	113	v sentesses	32 28	0	17	0	د 9	0	ં	303
ERIE	्र ।	100 0	144	0	20 6	0	12 14	0	9	0	1 0	213
FULTON (E)	i National	92	165	o Alternatione	0	6	14 29480-8468	0	, I	0	0	118
FULTON (W)	2003-06 4 -06 1	24 54	41	1 0	0 0	0	13	0	4 (C	ана на вело и село на село на село на село на село на село на село на село на село на село на село на село на О	0 0	113
HARRISON	1 0	بر 6	41 61	0	26	0	13 9	3		0	Ő	113
HIGHLAND	0 0	938393 9 93 1	60	0	20 0	0	3 State		2 2	0	0 0	66
HOLMES	5	45	27	0	6	0	2	v L	2 0	0	0 0	86
JEFFERSON #1	0 0	4 2 0	145	0 0	0 115	2	25	1 1	22	0	0	310
JEFFERSON #2	0	6	145	0	29	2 0	32	0	2		2	150
JEFFERSON #3	4	0 0	96	0	51	2	34	0	2 0	4	0	160
MAHONING #2	0	4	160	0	100	2 0	16	. Sin Sin Sin Sin Sin Sin Sin Sin Sin Sin	37	, 0	7	325
MAHONING #2 MAHONING #3	0	4 74	100	2	100 10	0	- 10 3	1 0		0	(1999) 	115
MAHONING #4	en v	, i 0	388	2 0	136	44	45	Ő	26	0		691
MAHONING #5	1 0	0 0	588 72	0	150 58	0 0	45 8	0		0		160
MEIGS	്റ്	ંંડ	11	0	,,, 16	0	20	ů 0	0	0	12	162
MONROE	يني <u>باريم</u> 0	6 (10) 6	25	0 0		0	20 3	0	0 0	0	2	37
MONTGOMERY #1	0	0	2.) 87	o O	84	Ő	s is	Ő	20	, 0	ંડ	205
MONTGOMERY #2	0 0	3 3	07 197	0	0 4 75	0	11	0	20 24	0	10 10	322
MORGAN	2	- 	41	0	7.5 8	0	15	ů o	24 5	Ő	0	522 74
MORGAN		<u>من</u> 1	41 201	0 0	o 38	0	10 37	0 0	2 11	0 0	0 0	289
MUSKINGUM		ı 9	394	0		3	ر 13 ا	4	19	0	2	445
NOBLE	0	9 0	72	0	0	0	1. 1	4 0	0 19	0	2 0	73
PAULDING	0	2	92	Ő.	75		4	0	2	Ő		176
PERRY	3	2 0	201	0	31	3	11		20	0	2000-00-000 1	271
PIKE	en en en en en en en en en en en en en e	Ő	182	0	32	$\tilde{2}$	51	0	20 New State-V	ŏ	27	296
PUTNAM	0	् थ ेल्डल 0	58	0 0	44	2012(*12*12*1 6 4)-2014 1	21 11	0 0	4 (1997) 	0	6	118
SANDUSKY #1	2	0	149	0	20	. 0	-11 	0 0	3	ŏ	í	110
SANDUSKY #2	0	10000000 0 000 0	94	98-982-9 8 -993	20 20	1	9	0 0	11 11	0	0	136
TRUMBULL (C)	ંં	5	70	0	20 24	0	10	0	5	Ő	Ő	150
TRUMBULL (E)	0	2	62	0	24 26	2	4 	4	9	0 0	0 0	109
TUSCARAWAS	0		281	0	20 27	0	17	ō	0	0 0	o O	325
VINTON	3	0		0	2 <i>1</i> 1	0	11			0	2000-000 1	87
WARREN	Seles	66	174	0	82	0	13		40	0	6	393
STATEWIDE 47	55	518	6,392	6	1,780	76	629	75	489	12	179	10,211

COUNTY COURTS - O.M.V.I. CASES STATEWIDE NEW CASES FILED AND TOTAL TERMINATIONS COMPARISON 1996 - 2000



■ NEW CASES FILED ■ TOTAL TERMINATIONS

COUNTY COURTS - OTHER TRAFFIC CASES STATEWIDE NEW CASES FILED AND TOTAL TERMINATIONS COMPARISON 1996 - 2000



■NEW CASES FILED ■TOTAL TERMINATIONS

COUNTY COURTS OTHER TRAFFIC OVERALL CASELOADS 2000

	CASES PENDING	NEW	REACTIVATIONS AND	TOTAL	TOTAL TERMIN-	CLEARANCE	CASES PENDING	CASES PENDIN BEYOND TIME
<u>COURT</u>	JANUARY I	FILINGS	TRANSFERS	<u>CASES</u>	<u>ATIONS</u>	RATE	DECEMBER 31	<u>GUIDELINES</u>
ADAMS	249	4,544	134	4,927	4,716	100.8%	211	2
ASHTABULA (E)	149	4,565	318	5,032	4,949	101.4%	83	2
ASHTABULA (W)	129	3,689	0	3,818	3,643	98,8%	175	0
BELMONT (E)	411	4,588	6	5,005	4,695	102.2%	310	1
BELMONT (N)	172	2,289	0	2,461	2,368	103.5%	93	0
BELMONT (W)	788	5,833	1	6,622	5,861	100.5%	761	0
BROWN	384	9,068	176	9,628	9,263	100.2%	365	14
BUTLER #1	287	5,099	143	5,529	5,151	98.3%	378	0
BUTTLER #2	893	8,265	384	9,542	8,502	98,3%	1,040	0
BUTLER #3	324	5,142	389	5,855	5,604	101.3%	251	0
CARROLL	116	2,175	15	2,306	2,241	102.3%	65	0
COLUMBIANA (E)	354	4,130	52	4,536	4,204	100.5%	332	0
COLUMBIANA (NW)	180	2,850	- 33	3,063	2,909	100.9%	154	0
COLUMBIANA (SW)	133	2,853	0	2,986	2,797	98.0%	189	0
DARKE	166	5,705	0	5,871	5,718	100.2%	153	0
ERIE	377	10,985	889	12,251	11,874	100.0%	377	0
FULTON (E)	500	5,692	0	6,192	5,990	105.2%	202	18
FULTON (W)	455	5,894	397	6,746	6,418	102.0%	328	0
HARRISON	.123	2,933	145	3,201	3,083	100.2%	118	0
HIGHLAND	12	335	3	350	331	97.9%	19	0
HOLMES	175	2,978	0	3,153	2,986	100.3%	167	0
JEFFERSON #1	104	3,453	13	3,570	3,507	101.2%	63	0
JEFFERSON #2	91	1,707	36	1,834	1,769	101.5%	65	0
JEFFERSON #3	178	1,617	4	1,799	1,778	109.7%	21	11
MAHONING #2	567	6,437	250	7,254	6,699	100.2%	555	69
MAHONING #3	109	1,971	61	2,141	1,995	98.2%	146	5
MAHONING #4	2,234	11,961	936	15,131	14,356	111,3%	775	22
MAHONING #5	426	7,010	513	7,949	7,627	101.4%	322	23
MEIGS	755	1,683	8	2,446	1,667	98.6%	779	645
MONROE	157	1,103	0	1,260	941	85.3%	319	218
MONTGOMERY #1	526	8,072	1,207	9,805	9,486	102.2%	319	0
MONTGOMERY #2	271	5,844	465	6,580	6,337	100.4%	243	0
MORGAN	14	834	0	848	834	100.0%	14	0
MORROW	118	9,097	905	10,120	10,059	100.6%	61	10
MUSKINGUM	534	9,148	33	9,715	9,407	102.5%	308	1
NOBLE	3	1,191	0	1,194	1,187	99.7%	7	0
PAULDING	72	3,101	15	3,188	3,094	99.3%	94	8
PERRY	129	2,966	187	3,282	3,193	101.3%	89	0
PIKE	607	3,227	74	3,908	3,622	109.7%	286	177
PUTNAM	124	2,086	0	2,210	2,107	101.0%	103	0 Sawir seise seise seise seise s
SANDUSKY #1	441	6,038	427	6,906	6,589	101.9%	317	0
SANDUSKY #2	216	4,704	311	5,231	5,039	100.5%	192	0
RUMBULL (C)	108	1,666	79	1,853	1,765	101.1%	88	0
FRUMBULL (E)	88	770	41	899	833	102.7%	66	t Assessments
TUSCARAWAS	128	3,140	0	3,268	3,228	102.8%	40	113
VINTON	142	1,970	3 	2,115	1,959	99.3%	156	42
WARREN	169	7,625	926	8,720	8,433	98.6%	287	9
STATEWIDE	14,688	208,033	9,579	222,721	220,814	101.5%	1,907	1,391

COUNTY COURTS OTHER TRAFFIC TERMINATIONS 2000

					-	1000					BANKRUPTCY	
			GUILTY/I	VO CONTEST	GUILTY/NO	DISMISSAL:	OTHER	VIOLA-	TRANS-	UNAVAIL-	STAY / INTER-	OTHER
	JURY	COURT		NAL CHARGE	CONTEST TO	LACK OF	DISMIS-	TIONS	FERRED	ABILITY	LOCUTORY	TERMIN-
<u>COURT</u>	<u>TRIAL</u>	<u>TRIAL</u>	JUDGE	<u>MAGISTRATE</u>	<u>REDUCED</u>	SPEEDY TRIAL	<u>SALS</u>	<u>BUREAU</u>	<u>OUT</u>	<u>OF PARTY</u>	<u>APPEAL</u>	<u>ATIONS</u>
ADAMS	1	5	457	0	72	4	60	3,898	0	213	0	6
ASHTABULA (E)	4	28	373	2	77	6	86	4,032	0	333	0	8
ASHTABULA (W)	0	9	566	Ō	54	0	43	2,815	0	156	0	0
BELMONT (E)	0	28	461	0	18	1	53	3,663	0	391	0	80
BELMONT (N)	2	14	775	0	30	21	41	1,238	0	231	0	16
BELMONT (W)	14	18	333	0	35	9	57	4,971	3	410	0	11
BROWN	3	- 11	534	0	212	0	77	7,997	19	408	1	1
BUTLER #1	3	62	966	0	130	0	184	3,549	4	243	0	10
BUTLER #2	10	14	1,807	2	38	0	152	5,867	17	593	0	2
BUTLER #3	13	21	1,204	0	34	2	67	3,799	25	429	0	10
CARROLL	0	9	558	0	91	0	63	1,503	0	17	0	0
COLUMBIANA (E)	2	14	544	0	8	0	26	3,425	12	173	0	0
COLUMBIANA (NW)	0	9	552	0	23	2	36	2,231	6	50	0	0
COLUMBIANA (SW)	0	9	383	0	21	1	50	2,286	9	38	0	0
DARKE	1	242	1,012	e e e	39	- 0	- 40	4,149	0	232	0	2
ERIE	2	24	633	0	6	0	36	9,886	0	1,287	0	0
FULTON (E)	1	324	654	6	5	20	13	4,023	0	943	0	
FULTON (W)	2	74	260	0	0	3	96	5,371	2	569	0	41
HARRISON	0	26	300	0	42	0	56	2,462	3	194	0	0
HIGHLAND	0	8	130	0	2	0	7	179	0	3	0	2
HOLMES	3	58	493	le le	6	i i se la seconda	19	2,403	2	0	0	0
JEFFERSON #1	5	3	521	1	23	2	111	2,675	0	166	0	0
JEFFERSON #2	0	5	238	0	16	0	40	1,464	0	6	0	0
JEFFERSON #3	9	0	383	0	20	4	8	1,342	0	2	6	4
MAHONING #2	0	14	1,555	1	462	0	212	3,561	0	361	0	533
MAHONING #3	0	232	345	13	0	0	36	1,262	0 1000-000-000	51 	0	56
MAHONING #4	5	0	2,357	0	515	84	308	9,576		203	0	1,297
MAHONING #5	0	0	921	0 6 - 112 - 123 - 124 - 125 - 126 - 126 - 126 - 126 - 126 - 126 - 126 - 126 - 126 - 126 - 126 - 126 - 126 - 126 -	307	0	82	5,675	0	620	0	22
MEIGS	s i la	9	591	0	20	0	87	950	0	0	0	9
MONROE	0	6	80	0] 4.545.4254.555555555555555	l Second States and States	9	842	 	l Sector and the sector of the sector of the sector of the sector of the sector of the sector of the sector of the	0	0
MONTGOMERY #1	8	43	3,973	0	326	, i	553	3,213	0	1,280	0	89
MONTGOMERY #2	1	26	2,222	0	343	0	251	2,937	2	536	0	19
MORGAN	0	4	107	0	1	2	20	671	5	17	0	1 0
MORROW	0	31	344	0	141	6	71 20	8,260	$\frac{0}{2}$	1,206	0 5	14
MUSKINGUM	0	62	818	0 0	0	11 162	20 0	8,428 889	2 0	47 0	0 0	14 0
NOBLE PAULDING	0	0 20	136 352	0	0 36	102	25	2,520	0	140	0	0
PERRY	1 0	20 16	332 345	0		0 0	25 21	2,520	0 2	232	0	8
PIKE	6	1	1,038	0	20	2	123	2,331	2	232 58	0	371
PUTNAM	ي <u>ب</u> 0	4	478	0 0	43		123	1,434	0		0	SS 974. 7
SANDUSKY #1	v is	- 1	438	0 0	+J 59	0	80	5,389	0	606	- I	10
SANDUSKT #1 SANDUSKY #2	932-964 4	13	458 296	0	102	4	80 80	3,939	0 0	601	1 0	0. 0
TRUMBULL (C)	્રા	5	416	0	20		49	1,176	v t	97	Ő	0
TRUMBULL (E)	2 2	5 7	410	0 0	40 11	9	- 1 2 9	296	1 1	70	0	1. 1
TUSCARAWAS	0	Ó	575	0	11	0	67	2,344	0	228	0	0
VINTON	0 5	0	538	0	1 4 ()	2	47	1,364	0	3	0	0 0
WARREN	0	86	4,915	Ő	143	0	117	1,904	37	1,102	Ő	118
						· · · · · · · · · · · · · · · · · · ·						
STATEWIDE 47	110	1,599	37,404	27	3,590	371	3,796	156,421	166	14,568	13	2,749
47												

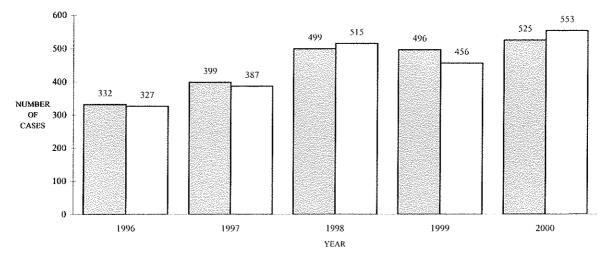
COUNTY COURTS PERSONAL INJURY AND PROPERTY DAMAGE OVERALL CASELOADS 2000

<u>COURT</u>	CASES PENDING JANUARY 1	NEW <u>FILINGS</u>	REACTIVATIONS AND <u>TRANSFERS</u>	TOTAL <u>CASES</u>	TOTAL TERMIN- <u>ATIONS</u>	CLEARANCE <u>RATE</u>	CASES PENDING <u>DECEMBER 31</u>	CASES PENDII BEYOND TIM <u>GUIDELINE:</u>
ADAMS	4	20	0	24	14	70.0%	10	0
ASHTABULA (E)	3	13	0	16	8	61.5%	8	0
ASHTABULA (W)	Ō	Ō	0	0	0		Ō	0
BELMONT (E)	an an Alaisean Stational Stational Stational Stational Stational Stational Stational Stational Stational Statio Stational Stational r>Stational Stational r>Stational Stational 11	0	12	7	63.6%	5	0	
BELMONT (N)	8	13	Ő	21	20	153.8%	Í	0
BELMONT (W)	10		0 0	29	26	136,8%	3	0
BROWN	10	18	ő	29	16	88.9%	13	Ő
BUTLER #1	en station and the second	CARLE THE DESIGN OF THE	0	4 7 3	0. 0	0.0%	3	0
e de la companya de la companya de la companya de la companya de la companya de la companya de la companya de l		2	2	, 23	15	88.2%	5	0
BUTLER #2	6	15		en eithe dage searchte eithe generatione	Cherry MC and Manual Control of Control	Contraction of the State of Contraction of Contract	entrance and the state of the second second second second	0
BUTLER #3	16	25	1	42	28	107.7%	14	and the state of the second state
CARROLL	0	0	0	0	0		0	0
COLUMBIANA (E)	6	5 	0	11	9	180.0%	2	0
COLUMBIANA (NW)	-5	10	0	15	12	120.0%	3	0
COLUMBIANA (SW)	5	9	0	14	8	88.9%	6	0
DARKE	9	22	······································	32	25	108.7%	1	0
erie	5	11	0	16	11	100.0%	5	0
FULTON (E)	0	0	0	0	0		0	0
FULTON (W)	0	0	0	0	0		0	0
IARRISON	3	-6	0	9	6	100.0%	3	0
HIGHLAND	2	5	0	7	4	80.0%	3	0
IOLMES	õ	Ō	Ő	0	0		0	0
EFFERSON #1	0	0	0		0		0	• 7 .2019-00-00-00-00-00-00-00-00-00-00-00-00-00
EFFERSON #2	Ő	0	Ő	ů v	ŏ		ŏ	ŏ
energy of the second second second second second second second second second second second second second second	0	0	0	0	0		0	0
EFFERSON #3	and the second second second second				a see and a second second	- -121.4%	17	0
MAHONING #2	23	28	0	51	34			and and show a subsection
AAHONING #3	1 	0	0 De critero de colte artes que encolte artes de c	1 	1	0.0%	0	0
MAHONING #4	18	29	1	48	28	93.3%	20	0
AAHONING #5	3	7	0	10	5	71.4%	5 1949 - 1949 - 1949 - 1949 - 1949 - 1949 - 1949 - 1949 - 1949 - 1949 - 1949 - 1949 - 1949 - 1949 - 1949 - 1949	0
4EIGS	14		-0	28	14	100,0%	14	4
AONROE	0	0	0	0	0		0	0
MONTGOMERY #1	18	41	0	59	43	104.9%	16	0
MONTGOMERY #2	22	77	8	107	75	88.2%	32	0
MORGAN		8	0	9	7	87.5%	2	0
AORROW	0	0	0	0	0	-	0	0
AUSKINGUM	0	0	0	0	0		0	0
IOBLE	0	3	0	3	2	66.7%	1	0
AULDING	Ŏ	$\overline{2}$	0	2	~ 1	50,0%	100 A 40	0
PERRY	4	15	0	19	13	86.7%	6	0
encoder and a state of the second second second second second second second second second second second second	19	36	0 0	55	36	100.0%	19	2
PIKE	the second state of the second s	and the states of the states of the	0	0 0		100.070	1 2 0	4 0
UTNAM	0	0	e a construction of the construction	0 9	a character of an an array of the second	120.0%	3	0
ANDUSKY #1	4	5	0	4.40.000.000.000.000.000.000	6			Construction of Construction Construction
ANDUSKY #2	6 Securate formations (2015)	7 Contractor de Caracita	0	13	8	114.3%	ک	0
RUMBULL (C)	6	16	0	22	16	100.0%	6	0
RUMBULL (E)	3	2	0	5 	5	250.0%	0	0
USCARAWAS	8	11	0	19	12	109.1%	7	0
INTON/	0	0	0	0	0	united to the second second second second second second second second second second second second second second	0	0 Notes that a state was not to be a faith
VARREN	16	20	8	44	38	135.7%	6	1
TATEWIDE	261	525	21	786	553	101.3%	233	7

COUNTY COURTS PERSONAL INJURY AND PROPERTY DAMAGE TERMINATIONS 2000

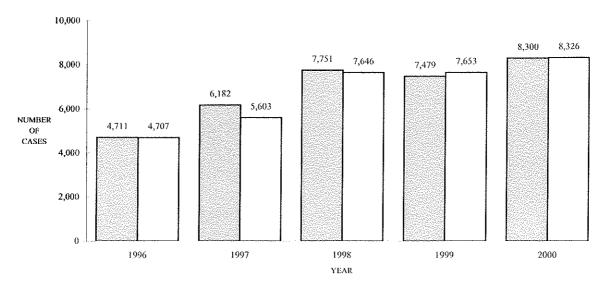
<u>COURT</u>	JURY <u>TRIAL</u>	COURT TRIAL	DEFAULT HEARING <u>BY JUDGE</u>	DEFAULT HEARING BY <u>MAGISTRATE</u>	DISMISSALS FOR WANT OF PROS- <u>ECUTION</u>	OTHER DISMIS- <u>SALS</u>	TRANS- FERRED <u>OUT</u>	PRIVATE JUDGE <u>REFERRAL</u>	UNVAVAIL- ABILITY <u>OF PARTY</u>	BANKRUPTCY STAY / INTER- LOCUTORY <u>APPEAL</u>	OTHER TERMIN- <u>ATIONS</u>	TOTAL TERMIN- <u>ATIONS</u>
ADAMS	0	0	11	0	3	0	0	0	0	0	0	-14
ASHTABULA (E)	0	1	4	0	0	3	0	0	0	0	0	8
ASHTABULA (W)	0	0	0	0	0	0	0	0	0	0	0	0
BELMONT (E)	0	0	6	0	0	1	0	0	0	0	0	7
BELMONT (N)	0	S S S S S S S S S S S S S S S S S S S	13	0	0	6	0	0	0	0	0	20
BELMONT (W)	0	0	24	0	0	2	0	0	0	0	0	26
BROWN	1	2	10	0	0	3	0	0	0	0	0	16
BUTLER #I	0	0	0	0	0	0	0	0	0	0	0	0
BUTLER #2	0	0	ii ii	0	1	3	0	0	0	0	θ	15
BUTLER #3	0	0	17	0	0	11	0	0	0	0	-0	28
CARROLL	0	0	0	0	0	0	0	0	0	0	0	0
COLUMBIANA (E)	0	0	4	0	0	5	0	0	0	0	0	9
COLUMBIANA (NW)	0	0	6	0	< I	4	1	0	0	0	0	12
COLUMBIANA (SW)	0	0	8	0	0	0	0	0	0	0	0	8
DARKE	0	0	16	0	0	8	0	0	0	1	0	25
ERIE	0	0	8	0	0	3	0	0	0	0	0	F1
FULTON (E)	0	0	0	0	0	0	0	0	0	0	0	0
FULTON (W)	0	0	0	0	0	0	0	0	0	0	0	0
HARRISON	0	0	6	0	0	0	0	0	0	- 0	0	6
HIGHLAND	0	1	2	0	1	0	0	0	0	0	0	4
HOLMES	0	0	0	0	0	0	0	0	0	0	0	0
JEFFERSON #1	0	0	0	0	0	0	0	0	0	0	0	0
JEFFERSON #2	0	0	0	0	0	0	0	0	0	0	0	0
JEFFERSON #3	0	0	0	0	0	0	0	0	0	0	0	0
MAHONING #2	0	3	21	0	0	8	0	0	0	0	2	34
MAHONING #3	0	0	0	0	0	1	0	0	0	0	0	1
MAHONING #4	0	3	14	0	0	10	1	0	0	0	0	- 28
MAHONING #5	0	1	1	0	1	2	0	0	0	0	0	5
MEIGS	0	0	3	0	0	11	0	0	0	0	0	14
MONROE	0	0	0	0	0	0	0	0	0	0	0	0
MONTGOMERY #1	0	0	32	0	0	8	0	1	0	0	2	43
MONTGOMERY #2	0	4 a	42	0	0	18	1	0	0	1	9	75
MORGAN	0	0	6	0	0	1	0	0	0	0	0	7
MORROW	0	0	0	0	0	0	0	0	0	0	0	0
MUSKINGUM	0	0	0	0	0	0	0	0	0	0	0	0
NOBLE	0	0	1	0	1	0	0	0	0	0	0	2
PAULDING	0	0	200 i 1	0	0	0	0	0	0	0	0	
PERRY	0	0	9	0	1	1	0	0	0	0	2	13
РІКЕ	0	0	25	0	0	8	0	0	0	0	- 3	36
PUTNAM	0 0	0 0	0 0	0	0	0	0	0	0	0	0	0
SANDUSKY #1	$\sim n \sim$	1999 - Alex			0	0	0	0	<u></u>	0	0	6
SANDUSKY #2	ou perendete I	0 0	4	0		2	0	0	0	0	0	8
TRUMBULL (C)	Ò	Ō	5	0	2	9	0	Ó (0	0	0	16
TRUMBULL (E)	0	201022-00023]	2	0	0	2	0	0	0	0	0	5
TUSCARAWAS	Ő	0	\bar{i}	ŏ	Ő	ંડ	0	0	0	0	0	12
VINTON	0	0	0	0	0	0	0	0	0	0	0	0
WARREN	ů (2	19	Ŏ	0	9	0	0	0	0	8	38
					and the second second second second second second second second second second second second second second second						26	553
STATEWIDE	2	19	344	0	12]44	3	1	0	2	26	

COUNTY COURTS - PERSONAL INJURY and PROPERTY DAMAGE CASES STATEWIDE NEW CASES FILED AND TOTAL TERMINATIONS COMPARISON 1996 - 2000



DNEW CASES FILED TOTAL TERMINATIONS

COUNTY COURTS - CONTRACTS CASES STATEWIDE NEW CASES FILED AND TOTAL TERMINATIONS COMPARISON 1996 - 2000



DNEW CASES FILED TOTAL TERMINATIONS

COUNTY COURTS CONTRACTS OVERALL CASELOADS 2000

COURT	CASES PENDING JANUARY I	NEW FILINGS	REACTIVATIONS AND TRANSFERS	TOTAL CASES	TOTAL TERMIN- ATIONS	CLEARANCE RATE	CASES PENDING DECEMBER 31	CASES PEND BEYOND TIM GUIDELINE
ADAMS	50	229	0	279	-207	90,4%	72	6
ASHTABULA (E)	49	143	2	194	142	97.9%	52	0 7
ASHTABULA (W)	49 80	145	20	289	209	100.0%	80	2
BELMONT (E)	26	93	20 0	289 119	209 93	100.0%	26	4
BELMONT (N)	20 22	93 110	2	119	106	94.6%	20	4 0
an an an tha an an an an an an an an an an an an an	22 38	110	2	134 225	100	88.2%	20 60	2
BELMONT (W)	30 29	49	enterstation in contract of the state to a	78	57	estana heritari daga wana da ta barri s	21	17
BROWN	29 36	ale services concernationnels	0	78 189	to consider the second second second second	116.3%	encentranist district mathematica de com	esterna tedate must retrict et unterterna
BUTLER #1		150	3	and a second second second second second second second second second second second second second second second	123	80.4%	66	0 0
BUTLER #2	107	137	a surface of the second s	249	137	96.5%	112	Construction of the second second second second second second second second second second second second second
BUTLER #3	143	259	14	416	299	109.5%	117	0
CARROLL		3	0	4	4	133.3%	0	0
COLUMBIANA (E)	46	131	3 	180	135	100.7%	45	0
COLUMBIANA (NW)	292	668	3	963	791	117.9%	172	0
COLUMBIANA (SW)	38	150	0 	188	146	97.3%	42	0
DARKE	173	884	2	1,059	806	91.0%	253	6
ERIE	6	20	0	26	20	100.0%	6	0
FULTON (E)	0	0	0	0	0		-0	0
FULTON (W)	0	0	0	0	0		0	0
IARRISON	21	92	0	113	89	96.7%-	24	0
HGHLAND	12	54	2	68	50	89.3%	18	0
IOLMES	44	126	0	170	102	81.0%	68	0
EFFERSON #1	32	70	1	103	76	107.0%	27	0
EFFERSON #2	39	135	5	179	141	100.7%	38	0
EFFERSON #3	27	61	0	88	78	127.9%	10	1
MAHONING #2	94	356	7	457	342	94.2%	115	4
MAHONING #3	31	101	2	134	95	92.2%	39	31
MAHONING #4	152	351	54	557	441	108.9%	116	28
MAHONING #5	35	157	4	196	148	91.9%	48	3
MEIGS	63	127	0	190	106	83.5%	84	44
MONROE	0	0	0	0	0		0	0
MONTGOMERY #1	151	561	2	714	559	99,3%	155	0
IONTGOMERY #2	97	529	17	643	507	92.9%	136	0
AORGAN	19	86	0	105	80	93.0%	25	Ő
AORROW	47	190	0	237	189	99.5%	48	0
AUSKINGUM	90	349	Ő	439	349	100.0%	90	õ
NOBLE	1	23	0	24	21	91.3%	3	0
AULDING	0	16	ő	16	10	62,5%	6	0
PERRY	66	353	0	419	346	98.0%	73	0
IKE	136	180	ž	319	173	94.5%	146	76
IND UTNAM	1 90 56	288	0	344	258	89.6%	140 86	70 0
ANDUSKY #1	38 19	200 106	0	125	2.38 99	89.0% 93.4%	26	0
	and the second second beauting and a feature	And a second second second second second second second second second second second second second second second	an binail ann ann an tao bhan teatrais	an see as a fighter set of the	1997,000,000,000,000,000,000,000,000,000,	0.00/	00	e alle englishe strene i strene ekster
ANDUSKY #2 RUMBULL (C)	20 30	70 	0 5	90 121	0 78	0.0%	90 43	0
	an an tha an an an an an an an an an an an an an	a second a second second second second second second second second second second second second second second s		all a contraction of the second		85.7%	43	and the second second second second second second second second second second second second second second second
RUMBULL (E)	25	98 138	3	126	77 100	76.2%	49 20	0
USCARAWAS	29	128	0	157	127	99.2%	30	0
INTON	0	0	0	0	0	-	0	0
VARREN	107	205	41	353	0	0.0%	353	40
TATEWIDE 7	2,579	8,300	200	10,879	8,331	98.0%	2,548	272

COUNTY COURTS CONTRACTS TERMINATIONS 2000

COURT	JURY <u>TRIAL</u>	COURT <u>TRIAL</u>	DEFAULT HEARING <u>BY JUDGE</u>	DEFAULT HEARING BY <u>MAGISTRATE</u>	FOR WANT OF PROS- <u>ECUTION</u>	OTHER DISMIS- <u>SALS</u>	TRANS- FERRED <u>OUT</u>	PRIVATE JUDGE <u>REFERRAL</u>	UNYAVAIL- ABILITY <u>OF PARTY</u>	BANKRUPTCY STAY / INTER- LOCUTORY <u>APPEAL</u>	OTHER TERMIN- <u>ATIONS</u>	TOTAL TERMIN- <u>ATIONS</u>
ADAMS	0	0	166	-0	33	3	0	0	0	3	2	207
ASHTABULA (E)	0	5	107	0	0	24	0	0	0	2	4	142
ASHTABULA (W)	0	0	148	0	0	52	0	0	0	9	0	209
BELMONT (E)	0	0	70	0	0	10	0	0	1	5	7	93
BELMONT (N)	0	6	72	0	0	17	1	0	0	2	8	106
BELMONT (W)	0	0	104	1 I	0	44	0	0	0	2	14	165
BROWN	0	4	35	0	0	18	0	0	0	0	0	57
BUTLER #1	0	6	71	9	5	31	0	0	0		0	123
BUTLER #2		0	77		6	51	0	0	Ō	0		137
BUTLER #3	0	0	160	5	10	113	2		0	4	5	299
CARROLL	Ő	Ō	2	ō	0		ō	0	0		0	
COLUMBIANA (E)	100 - 100 1	4	80	0	0	31	15	0	0	4	0	135
COLUMBIANA (NW)	<u>.</u>	<u>,</u>	671	Ő	35	80	ŝ	0	ŏ	Ó	Ő	791
COLUMBIANA (SW)	0	0	117	0	0	27	2	0	0	0	0	146
DARKE	Ő	23	662	0	0	93	∠ 10	0	0	17	10	806
ERIE	⇔s¥≪ 0	23 0	14	0	0	95 6	1 0	0	0 0	0	0	20
FULTON (E)	0	0	14 0	0	0	0 0	0	0	0	ender and the second states and the	0	20
FULTON (U)	and the second second	0	0	0 0	and a construction of the second second	e de la companya de la companya de	an an an an an an an an an an an an an a	e de la de la deserver en de la deserver de la deserver de la deserver de la deserver de la de la de la de la d	0 0	0 0	0	0 0
HARRISON	0 0	4		and the second second second second second	0	0	0	0	0	and the second second second second second second second second second second second second second second second		
 a construction of exploration of the second s second second s second second s second second se second second se second second sec	an an an an an an an an an an an an an a	n te our service a s	63	0	0	er er son elsen som er er er er er	S = 3 ≧	0	Service and supplied of the second	2	0	89
HIGHLAND	0	2	35	0	1	11	0	0	0	1	0	50
HOLMES	0	0	85	0	0	17	0	0	0	0	0	102
JEFFERSON #1	0	0	54	0	 2012-01-01-01-01-01-01-01-01-01-01-01-01-01-	8	4 - 123-121-12-12-12	0 NAME AND STREET	8 2020-00 10 00 00 00	l A service integrations	0 	76
JEFFERSON #2	0	6	99	0	0	32	0	0	2	2	0	141
JEFFERSON #3	0	0	26	0	0 National de la company	6	28	0 	4	4	10	78
MAHONING #2	0	18	224	0	0	77	0	2	0	8	- 13	342
MAHONING #3	l National Constants	2	62	0	0 	28	0	0	1	0	j na se ta tata naturia kola	95
MAHONING #4	2	16	263	1	0	129	0	0	1	10	19	441
MAHONING #5	0	8	93	0	0	32	1	0	0	7	7	148
MEIGS	0	0	0	0	0	106	0	0	0	0	0	106
MONROE	0	0	0	0	0	0	0	0	0	0	0	0
MONTGOMERY #1	4	1	435	0	4	83	e se le	1 Sec.	0	4	26	559
MONTGOMERY #2	2	20	346	0	0	79	1	0	0	5	54	507
MORGAN	0	0	38	0	3	-15	21	0	0	2) ()	80
MORROW	0	1	143	16	21	5	3	0	0	0	0	189
MUSKINGUM	0	0	346	0	0	3	0	0	0	0	0	349
NOBLE	0	0	2	0	19	0	0	0	0	0	0	21
PAULDING	0	0	9	0	0	1	0	0	0	0	0	10
PERRY	0	2	243	0	36	51	2	0	0	8	4	346
PIKE	0	0	118	0	0	37	0	0	0	0	18	173
PUTNAM	0	0	177	0	2	59	0	0	2	2	16	258
SANDUSKY #I	0	3	82	0	0	- 13	0	0	0	Ō	1	99
SANDUSKY #2	0	1999-14 - 24 - 29 - 29 - 29 - 29 - 29 - 29 - 2	53	0	e e a ser e provensi de la seguina de la seguina de la seguina de la seguina de la seguina de la seguina de la L	8	0	0	0	0	0	63
TRUMBULL (C)	0	6	50	Ő	ંડે	17	Õ	Ő	Ū.	2	Ő	78
TRUMBULL (E)	0	9	56	0	1 in the second second second second second second second second second second second second second second seco	9	0	0	0	2	0	77
TUSCARAWAS	Ő	2	92	ŏ	ò	33	Ő	Ő	Ő	0	Ő	127
VINTON	0	0	0	0	0	0	0	0	0	0	0	0
WARREN	0	29	130	0	0	89	ů 0	Ő	0	Ő	39	287
STATEWIDE 47	11	178	5,880	33	181	1,566	90	3	19	i10	260	8,331

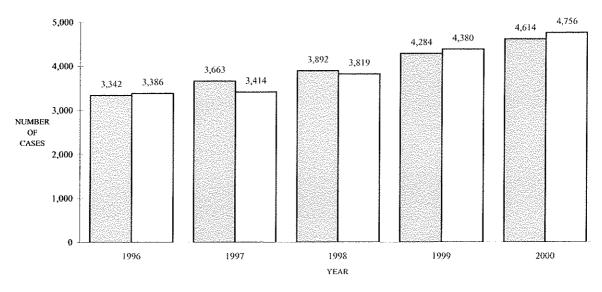
COUNTY COURTS F.E.D. OVERALL CASELOADS 2000

<u>COURT</u>	CASES PENDING JANUARY I	NEW <u>FILINGS</u>	REACTIVATIONS AND <u>TRANSFERS</u>	TOTAL <u>CASES</u>	TOTAL TERMIN- <u>ATIONS</u>	CLEARANCE <u>RATE</u>	CASES PENDING DECEMBER 31	CASES PENDIN BEYOND TIME <u>GUIDELINES</u>
ADAMS	10	92	0	102	92	100.0%	10	0
ASHTABULA (E)	3	43	0	46	44	102.3%	2	0
ASHTABULA (W)	13	75	0	88	74	98.7%	14	0
BELMONT (E)	2	57	0	59	54	94.7%	5	0
BELMONT (N)	10	-60	1	71	64	104.9%	7	0
BELMONT (W)	10	50	0	60	45	90.0%	15	1
BROWN	15	152		168	143	93,5%	25	0
BUTLER #1	20	86	1	107	85	97.7%	22	0
BUTLER #2	147	403	S	551	412	102.0%	139	0
BUTLER #3	212	533	6	751	613	113.7%	138	0
CARROLL	-21	54	0	75	66	122.2%	9	0
COLUMBIANA (E)	9	75	1	85	70	92.1%	15	0
COLUMBIANA (NW)	10	95	0	105	96	101.1%	9	0
COLUMBIANA (SW)	8	68	0	76	63	92.6%	13	0
DARKE	9	130	0	139	126	96.9%	13	1
ERIE	5	31	0	36	31	100.0%	5	0
FULTON (E)	10	53	0	63	54	101,9%	9	0
FULTON (W)	7	88	· 0	95	92	104.5%	3	0
HARRISON	7	35	0	42	37	105.7%	5	0
HIGHLAND	4	37	0	41	37	100.0%	4	0
HOLMES	12	29	0	41	28	96.6%	13	0
JEFFERSON #1	5	14	0	19	18	128.6%	1	0
JEFFERSON #2		29	0	30	25	86,2%	5	0
JEFFERSON #3	4	6	0	10	10	166.7%	0	0
MAHONING #2	23	116	0	139	113	97.4%	26	0
MAHONING #3	6	39	6	51	44	97.8%	7	1
MAHONING #4	209	354	19	582	421	112.9%	161	29
MAHONING #5	3	18	0	21	15	83.3%	6	0
MEIGS	63	53	0	116	26	49.1%	90	63
MONROE	0	0	0	0	0	-	0	0
MONTGOMERY #1	39	475	0	514	488	102.7%	26	0
MONTGOMERY #2	28	418	1	447	414	98.8%	33	0
MORGAN	9	41	0	-50	45	109.8%	5	0
MORROW	57	49	0	106	50	102.0%	56	0
MUSKINGUM	6	77	0	83	75	97,4%	8	0
NOBLE	1	8	0	9	8	100.0%	1	0
PAULDING	8	- 19	0	27	19	100.0%	8	0
PERRY	13	144	0	157	139	96.5%	18	0
PIKE	47	99	1	147	90	90.0%	57	35
PUTNAM	5	31	0	36	29	93.5%	7	0
SANDUSKY #1	5	40	0	45	39	97.5%	6	0
SANDUSKY #2	6	17	0	23	8	47.1%	15	0
TRUMBULL (C)	6	36	1	43	28	75,7%	15	0
TRUMBULL (E)	5	28	0	33	27	96.4%	6	0
TUSCARAWAS	18	129	0	147	132	102.3%	15	0
VINTON	5	18	0	23	21	116.7%	2	0
WARREN	32	110	6	148	146	125.9%	2	2
STATEWIDE	1,148	4,614	45	5,807	4,756	102.1%	1,051	132
47	1,170	-1,017	15	0,001	.,	1 Carl 1 / 1/	.,	

COUNTY COURTS F.E.D. TERMINATIONS 2000

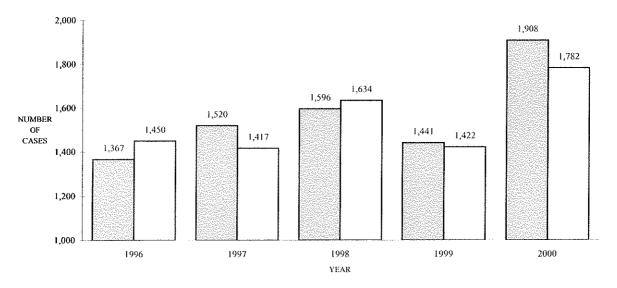
COURT	JURY TRIAL	COURT TRIAL	DEFAULT HEARING BY JUDGE	DEFAULT HEARING BY MAGISTRATE	DISMISSAL FOR WANT OF PROS- ECUTION	OTHER DISMIS- <u>SALS</u>	TRANS- FERRED OUT	PRIVATE JUDGE REFERRAL	UNVAVAIL- ABILITY OF PARTY	BANKRUPTCY STAY / INTER- LOCUTORY APPEAL	OTHER TERMIN- ATIONS	TOTAL TERMIN- ATIONS
	ueros de la com	and the second second second second second second second second second second second second second second second	<u>64</u>	0	22	6	0	0	0	0	0	9
ADAMS	0	0	Valance - Magazaranag	an an an an an an an an an an an an an a	a se a construir de la construir de la construir de la construir de la construir de la construir de la construi La construir de la 19	0 0	0	0 0	0	1	4. 4.	
ASHTABULA (E)	0	1	23	0	0	41	0	0	0	0	0	
ASHTABULA (W)	0	0	33 35	0	0 0	41- 13	0 0	0	V 1	0 0	9 4	5- 5-
BELMONT (E)	0	0	and a state of the second second second second second second second second second second second second second s	1	NUMBER OF STREET	15	0	0	0	0	4 4	.ر 6
BELMONT (N)	0	18	25 17	1 2	0 0	23	0	0	0	0	4 2	4. 4
BELMONT (W)	0	0	79	3	0	43 64	0	0	0	0	0	14
BROWN	0	0	artenar en en en en en en en en en en en en en	0	0 8	04 29	0	0	0	0 0	0 0	1 4 8.
BUTLER #1	0		0	48 45	23	322	1	0	0	2		41
BUTLER #2	0	0	18	45	Alexandre en estado esta	as producedas	0	0	0	3	0 0	
BUTLER #3	0	0	63 22	212	20	315	ana anti-anti-an	nen en elle ser	aanta asaa kadasa	3 0	2	6
CARROLL	0	0	33	0	0	31	0	0	0	an shekara a shekarar	2 0	0 7
COLUMBIANA (E)	0	1	22	0	0	41	4	0	1	1	and each bead the	ander an Andrea Charles
COLUMBIANA (NW)	0	0	53	0	1	28	14	0	0	0	0	9
COLUMBIANA (SW)	0	0	40	0	0	9 • • •	14	0	0	0	0	6 12
DARKE	0	0	100	0	0	24	0	0	0	1		an an an an an an an an an an an an an a
ERIE	0	0	12	0	0	18	1	0	0	0	0	3
FULTON (E)	0	0	29	0	0	25	0	0	0	0	0	
FULTON (W)	0 Sector (1995)	0	60	0 Mission (1997)	0 NGI MILAN (1997)	32	0	0 	0	0	0	9
HARRISON	0	1	21	0	0	15	0	0	0	0	0	3
HIGHLAND	0	0	30	0	0 ••••••••••••••••••••••••••••••••••••	7 	0	0	0	0	0	3 044004440
HOLMES	0	1	20	0	0	3	0	0	0	0	4	2
JEFFERSON #1	0	0	13	0	1 11-11-11-11-11-11-11-11-11-11-11-11-11	3 540-04,845-05-05-0	0	0 Administration of the state	1 A definition of the first	0	0 Sector 4444	1: 1:55:55:55:55
JEFFERSON #2	0	0	-18	0	0	7	0	0	0	0	0	2
JEFFERSON #3	0	0	7	0	0	2 	0 1111-1111	0 	0	0	1)[ערביי הברי הברי הבריק
MAHONING #2	0	1	61	0	0	42	0	0	1	0	8	
MAHONING #3	0	0	31	1	0	11	0	0) 1994:2002-000	0	0	4. Militaria di Antonio di Antonio di Antonio di Antonio di Antonio di Antonio di Antonio di Antonio di Antonio di
MAHONING #4	1	4	158	4	0	215	0		0	0	39	42
MAHONING #5	0	0	11	1	0	3	0	0	0	0	0	l: usessessestes
MEIGS	0	0	20	0	0	6	0	0	0	0	0	20
MONROE	0	0	0	0	0	0	0	0	0	0	0) An an
MONTGOMERY #1	1	0	386	0	2	96	0	0	1	0	2	488
MONTGOMERY #2	0	8	263	0	0	142	0	0	0	0	1	414
MORGAN	0	0	35	0	0	10	0	0	0	0	0	4:
MORROW	0	22	3	9	9	7	0	0	0	0	0	5(
MUSKINGUM	0	0	75	0	0	0	0	0	0	0	0	7:
NOBLE	0	0	6	0	1	1	0	0	0	0	0	٤
PAULDING	0	0	9	0	0	10	0	0	0	0	0	
PERRY	0	0	98	0	19	22	0	0	0	0	0	139
PIKE	0	0	57	0	0	27	0	0	0	0	6	90
PUTNAM	1	0	5	0	0	3	0	I	0	0	19	29
SANDUSKY #1	0	0	29	0	0	9	0	0	0	0	1	39
SANDUSKY #2	0	0	8	0	0	0	0	0	0	0	0	8
TRUMBULL (C)	0	0	10	0	5	13	0	0	0	0	0	28
TRUMBULL (E)	0	0	24	0	0	2	0	0	0	1	0	2
TUSCARAWAS	0	0	79	4	0	49	0	0	0	0	0	13.
VINTON	0	0	18	0		2 2	0	0 0	0	0	0	2
WARREN	0	59	34	0	0	49	0	0	0	0	4	14(
							31	1	6	Ŷ	100	4,750
STATEWIDE 47	3	116	2,235	329	112	1,812	34	1	6	8	100	4

COUNTY COURTS - F.E.D. CASES STATEWIDE NEW CASES FILED AND TOTAL TERMINATIONS COMPARISON 1996 - 2000



■ NEW CASES FILED ■ TOTAL TERMINATIONS

COUNTY COURTS - OTHER CIVIL CASES STATEWIDE NEW CASES FILED AND TOTAL TERMINATIONS COMPARISON 1996 - 2000



DNEW CASES FILED TOTAL TERMINATIONS

COUNTY COURTS OTHER CIVIL OVERALL CASELOADS 2000

COURT	CASES PENDING JANUARY I	NEW FILINGS	REACTIVATIONS AND TRANSFERS	TOTAL <u>CASES</u>	TOTAL TERMIN- ATIONS	CLEARANCE RATE	CASES PENDING DECEMBER <u>31</u>	CASES PENDING BEYOND TIME GUIDELINES
			0		12	100,0%	7	0
ADAMS ASHTABULA (E)	73	14 55		19 59	48	85.7%	11	0
ASHTABULA (W)	ر 1	10	0	1	10	100.0%		ŏ
BELMONT (E)	1	10 6	0	7	40 6	100.0%	1 - 1 - 1 - 1 - 1 - 1 - 1 - 1 - 1 - 1 -	0
BELMONT (N)	1	2	, i	á	4	133.3%	o i	Ő
BELMONT (W)	0	2 0	6-2010-2010-2010-2010-2010-2010-2010-201	a et tele contra a contra a contra a contra a contra a contra a contra a contra a contra a contra a contra a co D	0 0	್ಷ ಕ್ರಿಯಾಗಿ ಕ್ರಿಯಾಗಿ ಕ್ರಿಯಾಗಿ ಕ್ರಿಯಾಗಿ ಕ್ರಿಯಾಗಿ ಕ್ರಿಯಾಗಿ ಕ್ರಿಯಾಗಿ ಕ್ರಿಯಾಗಿ ಕ್ರಿಯಾಗಿ ಕ್ರಿಯಾಗಿ ಕ್ರಿಯಾಗಿ ಕ್ರಿಯಾಗಿ ಕ್ರಿಯಾಗಿ ಕ್ರಿಯಾಗಿ ಕ್ರ ಕ್ರಿಯಾಗಿ ಕ್ರಿಯಾಗಿ ಕ್ರ	0 0	0
BROWN	63	267	š	338	233	84.7%	105	
BUTLER #1	2	207 17	6 0		14	82.4%	5	0
BUTLER #2	16	17	ŏ	33	7	41,2%	26	0
BUTLER #3	32	19	na na salahana Y alama kas 1	52	13 Northeast Alaberta	65.0%	39	0
CARROLL	60	141	$\hat{\hat{2}}$	203	156	109.1%	47	0
COLUMBIANA (E)	0	3	0	3	2	66.7%	1	0
COLUMBIANA (NW)	Ő	4	Ő	4	$\bar{\mathbf{a}}$	75.0%	1	0
COLUMBIANA (SW)	1	6	0	7	6	100.0%	1	0
DARKE	O	19	0	19	18	94.7%	i se se se se se se se se se se se se se	0
ERIE	6	33	0 0	39	28	84.8%	11	0
FULTON (E)	51	244	0	295	258	105.7%	37	0
FULTON (W)	48	256	0	304	250	97.7%	54	0
HARRISON	0	2	0	2		50.0%	1	0
HIGHLAND	3	3	0	6	4	133.3%	2	0
HOLMES	638303 1 88	7	0	8	4	57.1%	4	0
JEFFERSON #1	0	0	0	0	0	*	0	0
JEFFERSON #2	0	0	0	0	0		0	0
JEFFERSON #3	0	6	0	6	4	66.7%	2	0
MAHONING #2	3	14	0	17	12	85.7%	5	0
MAHONING #3	3	4	0	7	5	125.0%	2	0
MAHONING #4	- 36	16	0	52	47	293.8%	5	0
MAHONING #5	6	19	8	33	24	88.9%	9	16
MEIGS	24	10	0	- 34	7	70.0%	27	24
MONROE	28	48	0	76	3	6.3%	73	27
MONTGOMERY #1	10	76	0	86	78	102.6%	8	0
MONTGOMERY #2	8	122	0	130	130	106.6%	0	0
MORGAN	2	< 7	0	9	7	100.0%	2	0 = 2
MORROW	12	4	0	16	8	200.0%	8	0
MUSKINGUM	1	25	0	26	21	84.0%	5	0
NOBLE	4	26	0	30	26	100.0%	4	0
PAULDING	35	244	2	281	197	80.1%	84	3
PERRY	3	13	0	16	13	100.0%	3 Stanta e Matada Ambrea astro] 1211-11-122-123-123-123-123-123-123-123-
PIKE	- 19	17	0	36	- 16	94.1%	20	15
PUTNAM	0	6	0	6	4	66.7%	2	0 Marina antona antona antona antona
SANDUSKY #1	0	2	0	2	2	100.0%	0	0
SANDUSKY #2	1	12	0	13	8	66.7%	5 See 10 - 10 - 10 - 10 - 10 - 10 - 10 - 10	0
TRUMBULL (C)	0	0	0	0	0		0	0
TRUMBULL (E)	0	3	0 	3 111-1-111-11-1-1-1-1-1-1-1-1-1-1-1-1-1	2 	66.7%	1 	0
TUSCARAWAS	12	12	0	24	9	75.0%	15	0
VINTON	11	77	0	88	61	79.2%	27	1
WARREN	3	22	0	25	21	95.5%	4	0
STATEWIDE	517	1,908	23	2,425	1,782	92.3%	643	91
47								

COUNTY COURTS OTHER CIVIL TERMINATIONS 2000

COURT	JURY TRIAL	COURT TRIAL	DEFAULT HEARING BY JUDGE	DEFAULT HEARING BY MAGISTRATE	DISMISSAL FOR WANT OF PROS- ECUTION		TRANS- FERRED OUT	PRIVATE JUDGE REFERRAL	UNVAVAIL- ABILITY OF PARTY	BANKRUPTCY STAY / INTER- LOCUTORY <u>APPEAL</u>	OTHER	TOTAL TERMIN- ATIONS
ADAMS	0	0	6	0	2	4	0	0	0	0	0	12
ASHTABULA (E)	0	0	-0 40	0	0	4	0	0	0	0	4	48
ASHTABULA (W)	0	Ő	9	Ō	0	i i	0	0	0	0	0	10
BELMONT (E)	0	0	4	0	0	2	0	0	0	0	0	6
BELMONT (N)	0	0	0	0	0	3	1	0	0	0	0	4
BELMONT (W)	0	0	0	0	0	0	0	0	0	0	0	0
BROWN	1	7	174	0	0	49	0	0	0	0	2	233
BUTLER #1	0	0	14	0	0	0	0	0	0	0	0	14
BUTLER #2	0	0	6	0	0	1	0	0	0	0	0	Correst and the second
BUTLER #3	0	0	11	0	0	2	0	0	0	0	0	13
CARROLL	O O	0	102	0	0	51	1	0			0	15
COLUMBIANA (E)	0	0	2	0	0	0	0	0	0	0	0	2 2
COLUMBIANA (NW)	0	0	3	0	0	0	0	0	0	0	0	
COLUMBIANA (SW)	0	0 0	6 17	0 0	0	0 1	0	0	0 0	0	0 0) 31
DARKE ERIE	0	يني جي ا	17	0	0 0	10 10	0	0	0	0 0	0 0	28
FULTON (E)	0	, 0	219	0 0	0	39	0	0	Ő	0	ŏ	258
FULTON (W)	о 0	0	190	0	0 0	60	0 0	0 0	ана Фананска 0	0 0	0 0	250
TARRISON	Ő	Ő	0	Ő	Ő	ૼ	Ő	Ő	0	ŏ	Ő	
HIGHLAND	0	1 1	2	0	0		0	0 0	0	0	0	4
IOLMES	Ō	0		Ō	0	i i	0	0	0	0	2	4
EFFERSON #1	0	0	0	0	0	0	0	0	0	0	0	C
EFFERSON #2	0	0	0	0	0	0	0	0	0	0	-0	C C
EFFERSON #3	0	0	2	0	0	1	0	0	0	0	1	4
MAHONING #2	0	0	5	0	0	4	0	0	0	0	3	12
MAHONING #3	0	0	2	0	0	3	0	0	0	0	0	alera de recensario
MAHONING #4	0	0	2	0	0	3	0	0	0	0	42	4
MAHONING #5	0	4	4 La ditestración manas de cara	1	0	8	4 	0	0	0	3 Website the best	24 בסוור מיני איני איני
MEIOS	0	0	0	0	0	7	0	0	- 0	0	0	Sec.
MONROE	0	0	 	0	0	2	0	0	0	0	0) 1999 - 1999 - 1999 - 1999 - 1999 - 1999 - 1999 - 1999 - 1999 - 1999 - 1999 - 1999 - 1999 - 1999 - 1999 - 1999 -
MONTGOMERY #1	0	0	0	0	0	2	, i	0	0	0	75	्र 78
MONTGOMERY #2	0	0	2	0	0	ा ऽःि ः दुः	0	0	0	0 0	127	130
MORGAN MORROW	0	0 0	1 1 1	0	0 2	0 0	3 Sec. 19	0 0	0	0	0 0	8
NUKKUW	1	0	21	0	2	0		<u> </u>	0	0	0	21
VOBLE	0	0	21 5	0	20	U 1	0	0	0	0	0	26
PAULDING	Ő	0	163	ů	0	30	ů ő	ů .) 0	4	Ő	197
PERRY	0	0	4	0	2 2	3	0 0	0	6 0	0 0	4	13
PIKE	Ő	ò	5	0	Ō	8	0	0	Ō	0	3	16
UTNAM	0			0	0	0	orean a successo 0	0	0	0	4	4
ANDUSKY #1	0	0	2	0	0	0	0	0	0	0	0	2
SANDUSKY #2	0	l	5	1	0	1	0	0	0	0	0	8
RUMBULL (C)	0	0	0	0	0	0	0	0	0	0	0	0
RUMBULL (E)	0	0	l	0	0	1	0	0	0	0	0	2
USCARAWAS	0	0	5	0	0	2	0	0	0	0	2	9
/INTON	0	0	50	0	0	11	0	0	0	0	0	61
VARREN	0	3	0	0	0	5	0	0	0	0	13	21
TATEWIDE	2	17	1,106	3	26	326	11	0	1	5	285	1,782

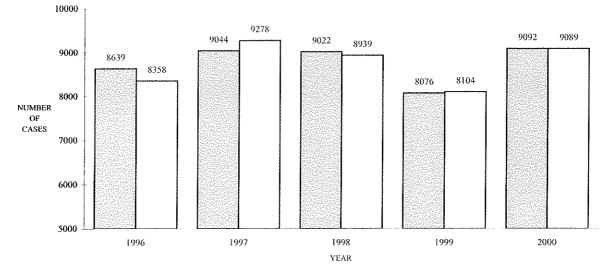
COUNTY COURTS SMALL CLAIMS OVERALL CASELOADS 2000

OURT	CASES PENDING JANUARY 1	NEW FILINGS	REACTIVATIONS AND TRANSFERS	TOTAL CASES	TOTAL TERMIN- ATIONS	CLEARANCE RATE	CASES PENDING DECEMBER 31	CASES PENDINO BEYOND TIME GUIDELINES
DAMS	17	<u>92</u>	0	109	<u></u>	94.6%	22	2
SHTABULA (E)	14	92 156	2	102		94.3%	23	2
SHTABULA (W)	40	150	2 0	203	149	106.7%	23	$\frac{2}{0}$
ELMONT (E)	40 42	103	0	205 - 181	174 168	120.9%	13	0
en and a second second second second second second second second second second second second second second seco	42 3	254	U Secolation (Secolation)	268	228	120.9% 89.4%	40	Ő
ELMONT (N) ELMONT (W)	39	294 280	0	208 319	228	97.1%	40 47	4
ROWN	55	280 340	0	319	329	97.1% 96.5%	47 67	4 0
KOWN UTLER #1	99 57	340 135	0	590 192	143	90.5% 105.9%	49	0 0
UTLER #1 UTLER #2	42	57	0	192 99	143 52	103.9% 91.2%	49	- O
UTLER #3	42 86	27 188	3	277	200	104,7%	7 7 77	0
ARROLL	80 10	219	0	229	200 214	97.7%	15	0
ARROEL OLUMBIANA (E)	10	219 125	2	229 146	21 4 123	96.9%	23	0
experimental and the second second second second second second second second second second second second second	31	123	0	140	123	98.9%	33	0
OLUMBIANA (NW)	31 12	127 97	0	198	129 94	96.9%		0
OLUMBIANA (SW) ARKE	12 66	97 509	0	575	94 512	90.9%	15 63	0
NATURA DE LA CONTRACTION DE LA CONTRACTIÓN DE LA CONTRACTIÓN DE LA CONTRACTIÓN DE LA CONTRACTIÓN DE LA CONTRACT	an an an tha an an an an an an an an an an an an an	ena, el ser l'antes de la seconda de la s	an sa san sa sa sa sa sa sa sa sa sa sa sa sa sa	and the second second second second second second second second second second second second second second secon	بحر بوليديونه وبالها لايتديا ليرب تتوقيق	a se de la companya de la companya de la companya de la companya de la companya de la companya de la companya d	03 7	0
RIE	2	39 270	0	41	34	87.2%	and the set of the set of the set of	and a second second second second
JLTON (E)	32	372	1	405	367	98.4%	38	1
ULTON (W)	71	647	0	718	650	100.5%	68	0
ARRISON	8	60	0	68	51	85.0%	17	0 0
IGHLAND	3	37	0	40	35	94.6%	5	0
OLMES	75	581	0	656	509	87.6%	147	0
EFFERSON #1	9	64	0	73	69	107.8%	4	0
FFERSON #2	4	100	0	104	95	95.0%	9	0
EFFERSON #3	21	87	0	108	96	110.3%	12	6
AHONING #2	87	363	0	450	375	103.3%	75	4
AHONING #3	9 	67	0	76	62	92.5%]4 • *****************	2
AHONING #4	172	448	43	663	606	123.4%	57	4
AHONING #5	25	184]	210	159	85.9%	51	5
EIGS	115	161	0	276	146	90.7%	130	110
ONROE	30	55	0	85	7	12.7%	78	51
ONTGOMERY #1	57	317	3	377	316	98.8%	61	0
ONTGOMERY #2	18	209	3	230	197	92,9%	33	0
ORGAN	26	97	0	123	112	115,5%	11	0
ORROW	92	189	0	281	183	96.8%	98	0
USKINGUM	- 18	229	0	247	219	95.6%	28	0
OBLE	1	64	0	65	64	100.0%	1	0
AULDING	43	443	2	488	390	87.6%	98	10
ERRY	40	173	0	213	195	112.7%	18	3
KE	93	131	3	227	129	96.3%	98	73
JTNAM	26	199	0	225	198	99.5%	27	0
ANDUSKY #1	14	159	0	173	156	98.1%	17	0
ANDUSKY #2	5	39	0	44	36	92.3%	8	0
RUMBULL (C)	38	167	4	209	177	103.5%	32	0
RUMBULL (E)	12	107	0	119	108	100.9%	11	0
JSCARAWAS	69	209	0	278	250	119.6%	28	9
NTON	31	63	0	94	76	120.6%	18	6
ARREN	33	151	4	188	152	98.1%	36	7
ATEWIDE	1,822	9,092	73	10,987	9,089	99.2%	1,898	299

COUNTY COURTS SMALL CLAIMS TERMINATIONS 2000

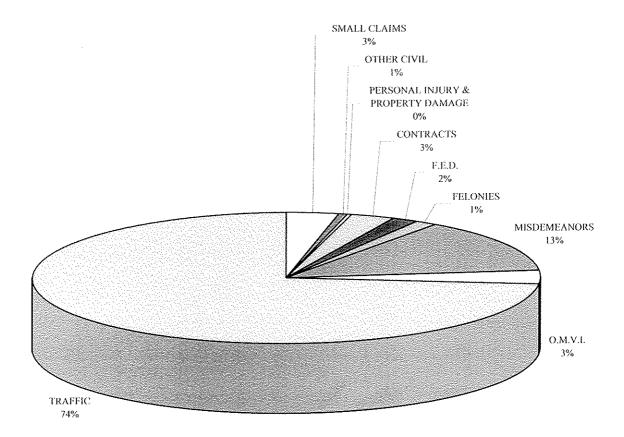
	HEARING BY	HEARING BY	TRANSFER TO REGULAR	DISMISSAL FOR WANT OF	OTHER DISMIS-		BANKRUPTCY STAY/INTERLOC-	OTHER TERMIN	TOTAL TERMIN-
<u>COURT</u>	JUDGE	<u>MAGISTRATE</u>	<u>CIVIL DOCKET</u>		<u>SALS</u>	<u>ACCUSED</u>	<u>UTORY APPEAL</u>	<u>ATIONS</u>	<u>ATIONS</u>
ADAMS	56	0	0	26	4	0	0	2 1	87
ASHTABULA (E)	94	0	1	0	38	0	1	15	149
ASHTABULA (W)	142	0	2	0	29	0	1	0	174
BELMONT (E)	132	0	0	0	12	0	0	24	168
BELMONT (N)	23	1	195	0	6	0	2		228
BELMONT (W)	175	l n Annatoria rabatela vezificative estati	0	0	89	0	1 nii dadina tariffan waka wakati ta	6	272
BROWN	224	0	0	0	100	0	0	5	329
BUTLER #1	0	81	0	11 	51	0 	0	0	143
BUTLER #2	5	22	8.888 A. 1 688	6	13 94	0	0	5	52 200
BUTLER #3 CARROLL	16 135	83 0	1 0	4 0	94 79	0 0	2 0	0 0	200 214
COLUMBIANA (E)	135 76	0 0	5	0	41	9 0	0 1	0	123
COLUMBIANA (NW)	82	0	s S	6	32	0 0	0	0	125
COLUMBIANA (SW)	60	0	10	0	24	0	0	0	94
DARKE	375	Ő	Ĩ	ő	132	0	2	2	512
ERIE	16	0	1	0	17	0	0	0	34
FULTON (E)	291	2	0	0	74	0	0	0	367
FULTON (W)	495	0	0	0	155	0	0	0	650
HARRISON	37	0	1	0	13	0	0	0	51
HIGHLAND	23	0	0	1	10	0	1	0	35
HOLMES	304	0	0	0	204	0	1	0	509
JEFFERSON #1	50	0	3	0	9	6	0	1 Second Astronomic	69
JEFFERSON #2	59	0	0	0	31	2		2	95
JEFFERSON #3	50	0	17	0 	15	2	5	7	96 975
MAHONING #2 MAHONING #3	234 35	17 0	0 0	0	104 27	0	4	16 0	375 62
MAHONING #3	350	9	0	0	215	0	6	26	606
MAHONING #5	90	9 2	0	0	54	0	4	∠u 9	159
MEIGS	100	õ	ő	ŏ	46	Ő	, 0	ó	146
MONROE		0	0	nan na shekara na shekara na shekara na shekara na shekara na shekara na shekara na shekara na shekara na sheka 1	2 2	0 0	0	0	oscenscittet
MONTGOMERY #1	179	0	10	4	108	0	2	13	316
MONTGOMERY #2	97	0	8	0	74	0	0	18	197
MORGAN	63	0	0	0	47		1	0	112
MORROW	122	6	1	26	28	0	0	0	183
MUSKINGUM	218	0	0	0	્રા	0	0	0	219
NOBLE	46	0	0	11 A medikanan tahun 10 Ab	7	0	0	0	64
PAULDING	296	0	0	0	93	0	I.	0	390
PERRY	128	0	4	13 Netroperation	45	0 	3	2 4	195
PIKE PUTNAM	83 118	0	0 0	0 0	42 72	0	0 0	4 8	129 198
SANDUSKY #1	118	0	0	2	43	0 1	0	ŝ	198
SANDUSKY #2	26	0	0	3	7 7	6 0	0	0	36
TRUMBULL (C)	101	0	3	25	, 47	Ő	1	ŏ	177
TRUMBULL (E)	91	0	4	2	11	0	0	0 0	108
TUSCARAWAS	156	19	Ó	õ	 74	Ő	Ő	ì	250
VINTON	54	0	0	0	18	0	0	4	76
WARREN	88	0	8	0	46	0	0	10	152
STATEWIDE	5,706	243	281	141	2,483	12	40	183	9,089
47	-,				,			•-	,

COUNTY COURTS - SMALL CLAIMS CASES STATEWIDE NEW CASES FILED AND TOTAL TERMINATIONS COMPARISON 1996 - 2000



■NEW CASES FILED ■TOTAL TERMINATIONS

COUNTY COURTS NEW CASES FILED COMPARISON 2000





DEFINITIONS

The following definitions are adapted from the implementation manual published pursuant to the <u>Supreme Court Rules of Superintendence</u>. They apply only to terms that are found both on the report forms submitted to the Supreme Court of Ohio and on the summary tables included in the <u>Ohio Courts Summary</u>.

COURTS OF COMMON PLEAS, MUNICIPAL COURTS, AND COUNTY COURTS

Admission Uncontested cases terminated by admission, default, or agreement.

<u>Adult Cases</u> **R.C. 2919.24** Juvenile court cases brought against an adult who is the defendant accused of contributing to the neglect, unruliness, or delinquency of a minor.

<u>All Others</u> Any case that cannot appropriately be recorded in a listed category.

Bankruptcy Stay/Interlocutory Appeal Cases in which a bankruptcy stay has been issued or an interlocutory appeal taken. Once a bankruptcy stay is removed or the case is remanded, the case is reactivated.

<u>Certification/Waiver Granted</u> Juvenile delinquency cases transferred for criminal prosecution to the appropriate court having jurisdiction of the offense; more commonly referred to as "bindovers".

<u>Change of Custody</u> Post-decree domestic relations cases in which the court must adjudicate a motion for change of custody, including requests for change of custody based upon an election of the child and cases where custody is contested. Juvenile cases are included where there is an application for writ of habeas corpus involving the custody of a child or where a motion for change of custody is filed pursuant to Juv. R. 10(A).

<u>Clearance Rate</u> In all case types, clearance rate is a statistical calculation that compares the number of cases filed during the year to the number of cases terminated during the same year. It is determined by dividing the total number of terminations by the total number of new filings, reactivations and transfers. It is expressed as a percentage. For example, if 50 terminations and 100 total filings are reported then the clearance rate would be 50%.

<u>**Court Trial**</u> A case is considered terminated by trial to the court (i.e. judge) if judgment is rendered after the first witness is sworn.

<u>**Criminal</u>** Cases in which a person is charged with violation of a state law or local ordinance other than a traffic law or ordinance. For purposes of tracking the age of the case for these reports, the case begins at arraignment.</u>

Default Cognovit judgments and default judgments in civil cases.

Default/Uncontested Domestic relations cases in which there is no responsive pleading filed or the defendant fails to appear in person or through counsel.

<u>Delinquency</u> Juvenile cases filed concerning a delinquent child, as defined by Section 2151.02(A). Probation violations that would not be considered a criminal offense if committed by an adult are not included.

Dependency, Neglect, or Abuse Juvenile cases concerning the neglected child, as defined by R.C. 2151.03; the dependent child, as defined by R.C. 2151.04; or the abused child, as defined by R.C. 2151.031.

Dismissals Before or after pre-trial conference, but prior to the swearing of the first witness, the case is dismissed by the judge or prosecutor with or without prejudice.

Dismissals for Want of Prosecution (Civil Cases) or Lack of Speedy Trial (Criminal Cases) Cases dismissed pursuant to R.C. 2945.73 or M.C. Sup. R. 6 for want of prosecution within the prescribed time limits. Note: This termination line was not intended to track criminal cases dismissed for want of prosecution.

Dissolution of Marriage Domestic relations cases in which a petition for dissolution of marriage has been filed pursuant to R.C. 3105.63, with or without minor children.

Diversion or Arbitration Criminal cases where diversion has been granted after arraignment on the indictment or information, but not as a condition of a sentence placing the accused on probation. •In civil cases in which the court has adopted a mandatory arbitration rule, the referral of the case to arbitration does not constitute a termination. A case is reported as terminated by arbitration only after a report and award have been filed by the panel and the period for the filing of an appeal or exception has run.

Domestic Violence Domestic violence actions filed as separate cases pursuant to R.C. 3113.31. This does not include miscellaneous matters filed in pending cases such as motions to evict.

<u>Guilty/No Contest Plea to Reduced Charge</u> Criminal cases terminated by the acceptance of a plea of guilty or no contest to a reduced charge. The change of plea must occur prior to the swearing of the jury or the swearing of the first witness in a court trial.

Jury Trial A case is considered terminated by jury trial if judgment is rendered after the jury is sworn regardless of the outcome of the trial.

<u>Mediation/Conciliation</u> Domestic relations cases in which a petition for conciliation has been filed or a referral to mediation has been made. Petition or referral seeks to defer further action and prevents or suspends proceedings for divorce, annulment, or alimony.

<u>Motion for Permanent Custody</u> Juvenile cases in which a complaint or motion for permanent custody has been filed when custody is contested. This does not include voluntary placements.

<u>Other Civil Cases</u> Civil cases that are not included within any of the other categories. Ancillary proceedings are not reported as cases.

<u>Parentage</u> Cases brought pursuant to R.C. Chapter 3111., the Uniform Parentage Act. Once paternity is established, the parentage case is considered terminated for reporting purposes.

<u>Personal Injury</u> Civil cases in which the principal issue is liability for, or the amount of damages to be received for, allegedly tortious conduct resulting in personal injury.

Support Enforcement/Modification Post-decree domestic relations cases in which it is alleged that there has been disobedience of, or resistance to, a lawful judgment of the court requiring the payment of support. A case is reported only once, regardless of the number of pending motions.

<u>**Traffic</u>** Cases dealing with matters involving traffic offenders. Juveniles, as defined by R.C. 2151.021, and adult traffic cases include any violation of state law or local ordinance arising out of the use of a motor vehicle except those involving OMVI charges.</u>

<u>**Transfer to Another Judge or Court</u>** Cases terminated by virtue of transferring the case from one judge to another judge within the same division of a court by an assignment of the administrative judge or by transferring the case to another court. This action constitutes complete divestment of responsibility by the original judge.</u>

<u>**Trial by Judge**</u> Contested matters terminated as a result of a hearing conducted personally by the judge.

<u>**Trial by Referee**</u> Contested cases settled or dismissed, or in which the accused changes plea after the first witness has been sworn. This category is limited to substantive hearings held by a referee of the court.

<u>Unavailability of Accused for Trial or Sentencing</u> Cases terminated when a defendant is unavailable due to mental status, incarceration on other charges, or flight from custody. The mere failure of the accused to appear at the time the case is set for trial or hearing does not, in itself, authorize termination by reason of unavailability.

<u>Unruly</u> Juvenile cases concerning unruly children, as defined by R.C. 2151.022.

<u>U.I.F.S.A.</u> Cases brought pursuant to R.C. Chapter 3115, the Uniform Interstate Family Support Act, that are handled by the domestic relations or juvenile divisions, including cases initiated in Ohio and cases in which Ohio is the responding state.

<u>Visitation Enforcement/Modification</u> Post-decree domestic relations cases in which it is alleged there has been disobedience of, or resistance to, lawful judgment of the court relative to child visitation rights. A case is listed only once, regardless of the number of pending motions.

Voluntary Dismissal Voluntary withdrawal of a pending domestic relations action, for any reason, by the person who originally filed the cause or action.

<u>Workers' Compensation</u> Appeals filed under R.C. 4123.519, including noncompliance actions by the state for recovery of benefits or of premiums, and mandamus actions arising from claims or awards.

MUNICIPAL AND COUNTY COURTS ONLY

DEFINITIONS FOR COMMON PLEAS COURTS APPLY TO MUNICIPAL AND COUNTY COURTS WITH THE FOLLOWING ADDITIONS:

F.E.D. (Forcible Entry and Detainer) A summary proceeding initiated under R.C. Chapter 1923. or 5321. for restoring possession of real property to one who is wrongfully kept out or has been wrongfully deprived of possession.

Felony A felony is defined by R.C. 2901.02 and Crim. R. 2 as an offense specifically classified as a felony, regardless of penalty, or an offense in which imprisonment for more than one year can be imposed. When transferred to the Common Pleas court, these cases will be reported as criminal cases by the receiving court.

<u>Misdemeanors</u> A misdemeanor is defined by R.C. 2901.02 and Crim. R. 2 as an offense specifically classified as a misdemeanor, or an offense in which imprisonment for not more than one year can be imposed. While traffic offenses fall within this definition, they are reported as OMVI or other traffic offenses (see below) and not as misdemeanors.

<u>OMVI</u> (Operating a Motor Vehicle while Intoxicated). Cases that include a violation of R.C. 4511.19 or of any local ordinance that prohibits operating a motor vehicle while under the influence of alcohol or any drug of abuse.

Other Traffic A misdemeanor charged under a statute or an ordinance arising out of the use of any type of vehicle that is generally used on the roads of the state, except an OMVI offense. Parking violations are not included in this category or anywhere else in <u>Ohio Courts</u> <u>Summary</u>.

<u>Small Claims</u> Civil actions brought under R.C. Chapter 1925. for the recovery of small debts and accounts, not exceeding two thousand dollars, exclusive of interest and costs.

<u>**Transfer</u>** This category includes cases bound over to a grand jury as a result of waiver of a preliminary hearing, small claims cases transferred to the regular civil docket, and cases transferred to the individual docket of a judge under M.C. Sup. R. 3(B)(2).</u>

<u>**Trial/Hearing by Judge**</u> Felony cases bound over to a grand jury as a result of a preliminary hearing and other cases terminated in particular sessions by a judge.

Violations Bureau This termination type includes misdemeanor and other traffic cases terminated by payment of a fine at a Traffic Violations Bureau.



ALL OHIO COURTS TOTAL NEW CASES FILED 1996-2000

COURT	<u>1996</u>	<u>1997</u>	<u>1998</u>	<u>1999</u>	2000
SUPREME COURT	2,888	2,730	2,728	2,327	2,355
COURTS OF APPEALS	12,455	12,488	11,713	10,762	10,394
COURT OF CLAIMS	1,311	1,256	1,094	1,420	1,225
COURTS OF COMMON PLEAS					
GENERAL DIVISION	156,042	165,452	149,088	161,088	167,885
DOMESTIC RELATIONS DIVISION	79,229	78,650	77,318	75,489	78,230
PROBATE DIVISION	97,615	99,302	100,494	99,898	99,206
JUVENILE DIVISION	302,934	306,539	300,921	284,570	261,655
MUNICIPAL COURTS	2,214,651	2,218,041	2,329,763	2,308,323	2,329,949
COUNTY COURTS	247,761	243,217	274,064	281,788	283,882
STATEWIDE	3,114,886	3,127,675	3,247,183	3,225,665	3,234,781